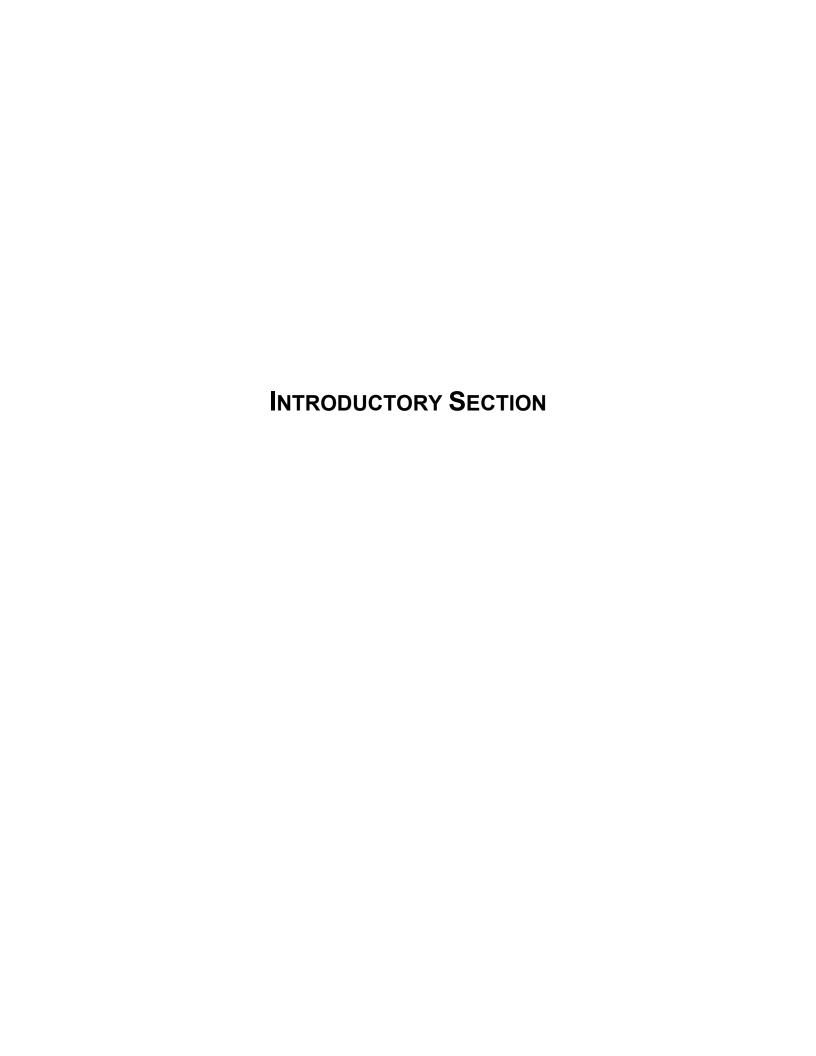
FINANCIAL STATEMENTS AND SUPPLEMENTARY INFORMATION

Year Ended December 31, 2022



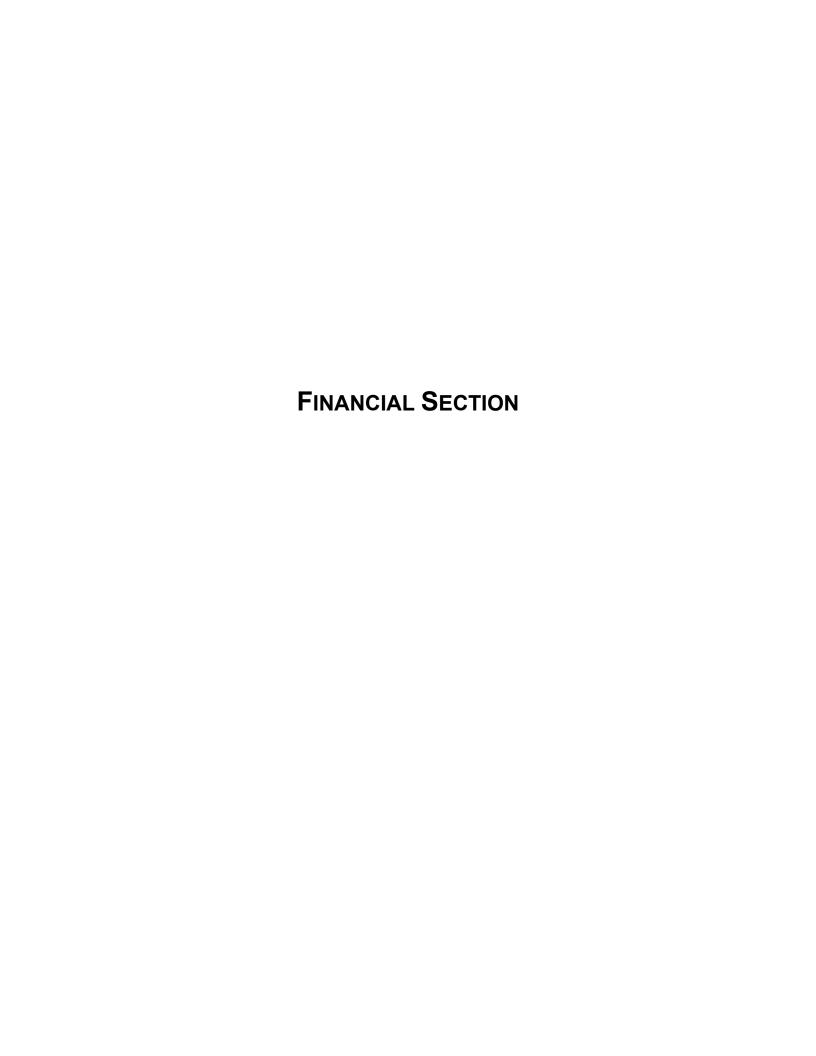


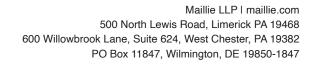
	Page
ntroductory Section	
Table of Contents	1
Financial Section	
Independent Auditors' Report	4
Management's Discussion and Analysis (Unaudited)	7
Basic Financial Statements	
Government-Wide Financial Statements	
Statement of Net Position	18
Statement of Activities	19
Fund Financial Statements	
Governmental Funds	
Balance Sheet	20
Reconciliation of Total Governmental Funds Balances to Net Position of Governmental Activities	21
Statement of Revenues, Expenditures and Changes in Fund Balances	22
Reconciliation of the Governmental Funds Statement of Revenues, Expenditures and Changes in Fund Balances to the Statement of Activities	23
Proprietary Funds	
Statement of Net Position	24
Statement of Revenues, Expenses and Changes in Net Position	25
Statement of Cash Flows	26
Fiduciary Funds	
Statement of Fiduciary Net Position	27
Statement of Changes in Fiduciary Net Position	28
Notes to the Basic Financial Statements	29

Required Supplementary Information	Page
Budgetary Comparison Schedule	71
Police Pension Plan	
Schedule of Changes in the Net Pension Liability and Related Ratios	72
Schedule of Pension Plan Contributions	73
Schedule of Pension Plan Investment Returns	74
Non-Uniformed Employees' Pension Plan	
Schedule of Changes in the Net Pension Liability and Related Ratios	75
Schedule of Pension Plan Contributions	76
Schedule of Pension Plan Investment Returns	77
Other Postemployment Benefit Plan	
Schedule of Changes in the Total OPEB Liability and Related Ratios	78
Supplementary Information Section	
Nonmajor Governmental Funds	
Combining Balance Sheet	79
Combining Schedule of Revenues, Expenditures and Changes in Fund Balances	80
Nonmajor Special Revenue Funds	
Combining Balance Sheet	81
Combining Schedule of Revenues, Expenditures and Changes in Fund Balances	82
Nonmajor Capital Project Funds	
Balance Sheet	83
Schedule of Revenues, Expenditures and Changes in Fund Balance	84
Fiduciary Funds	
Combining Statement of Fiduciary Net Position	85
Combining Statement of Changes in Fiduciary Net Position	86

TABLE OF CONTENTS YEAR ENDED DECEMBER 31, 2022

	Page
Independent Auditors' Report on Internal Control Over Financial Reporting and on Compliance and Other Matters Based on an Audit of Financial Statements Performed in Accordance With Government Auditing Standards	87
Independent Auditors' Report on Compliance for Each Major Federal Program and Report on Internal Control Over Compliance in Accordance With the Uniform Guidance	89
Supplementary Information - Major Federal Award Programs Audit	
Schedule of Expenditures of Federal Awards	92
Notes to the Schedule of Expenditures of Federal Awards	93
Schedule of Findings and Questioned Costs	94







Independent Auditors' Report

To the Board of Supervisors Towamencin Township Lansdale, Pennsylvania

Report on the Audit of the Financial Statements

Opinions

We have audited the financial statements of the governmental activities, the business-type activities, the aggregate discretely presented component unit, each major fund, and the aggregate remaining fund information of Towamencin Township, as of and for the year ended December 31, 2022, and the related notes to the financial statements, which collectively comprise Towamencin Township's basic financial statements as listed in the table of contents.

In our opinion, based on our audit, the accompanying financial statements present fairly, in all material respects, the respective financial position of the governmental activities, the business-type activities, the aggregate discretely presented component unit, each major fund, and the aggregate remaining fund information of Towamencin Township, as of December 31, 2022, and the respective changes in financial position and, where applicable, cash flows for the year then ended in accordance with accounting principles generally accepted in the United States of America.

Basis for Opinions

We conducted our audit in accordance with auditing standards generally accepted in the United States of America (GAAS) and the standards applicable to financial audit contained in Government Auditing Standards, issued by the Comptroller general of the United States. Our responsibilities under those standards are further described in the Auditors' Responsibilities for the Audit of the Financial Statements section of our report. We are required to be independent of Towamencin Township, and to meet our other ethical responsibilities, in accordance with the relevant ethical requirements relating to our audit. We believe that the audit evidence we have obtained is sufficient and appropriate to provide a basis for our audit opinions.

Emphasis of Matter

As discussed in Note S to the financial statements, prior period balances have been adjusted to correct a misstatement. Our opinions are not modified with respect to this matter.

Responsibilities of Management for the Financial Statements

Towamencin Township's management is responsible for the preparation and fair presentation of the financial statements in accordance with accounting principles generally accepted in the United States of America, and for the design, implementation, and maintenance of internal control relevant to the preparation and fair presentation of financial statements that are free from material misstatement, whether due to fraud or error.

In preparing the financial statements, management is required to evaluate whether there are conditions or events, considered in the aggregate, that raise substantial doubt about Towamencin Township's ability to continue as a going concern for twelve months beyond the financial statement date, including any currently known information that may raise substantial doubt shortly thereafter.

Auditors' Responsibilities for the Audit of the Financial Statements

Our objectives are to obtain reasonable assurance about whether the financial statements as a whole are free from material misstatement, whether due to fraud or error, and to issue an auditors' report that includes our opinions. Reasonable assurance is a high level of assurance but is not absolute assurance and therefore is not a guarantee that an audit conducted in accordance with GAAS will always detect a material misstatement when it exists. The risk of not detecting a material misstatement resulting from fraud is higher than for one resulting from error, as fraud may involve collusion, forgery, intentional omissions, misrepresentations, or the override of internal control. Misstatements are considered material if there is a substantial likelihood that, individually or in the aggregate, they would influence the judgment made by a reasonable user based on the financial statements.

In performing an audit in accordance with GAAS, we:

- Exercise professional judgment and maintain professional skepticism throughout the audit.
- Identify and assess the risks of material misstatement of the financial statements, whether due to
 fraud or error, and design and perform audit procedures responsive to those risks. Such procedures
 include examining, on a test basis, evidence regarding the amounts and disclosures in the financial
 statements.
- Obtain an understanding of internal control relevant to the audit in order to design audit procedures
 that are appropriate in the circumstances, but not for the purpose of expressing an opinion on the
 effectiveness of Towamencin Township's internal control. Accordingly, no such opinion is
 expressed.
- Evaluate the appropriateness of accounting policies used and the reasonableness of significant accounting estimates made by management, as well as evaluate the overall presentation of the financial statements.
- Conclude whether, in our judgment, there are conditions or events, considered in the aggregate, that raise substantial doubt about Towamencin Township's ability to continue as a going concern for a reasonable period of time.

We are required to communicate with those charged with governance regarding, among other matters, the planned scope and timing of the audit, significant audit findings, and certain internal control–related matters that we identified during the audit.

Required Supplementary Information

Accounting principles generally accepted in the United States of America require that management's discussion and analysis on page 7 through 17, budgetary comparison information on page 71, pension plan information on pages 72 through 77 and postemployment benefits other than pension information on page 78 be presented to supplement the basic financial statements. Such information is the responsibility of management and, although not a part of the basic financial statements, is required by the Governmental Accounting Standards Board who considers it to be an essential part of financial reporting for placing the basic financial statements in an appropriate operational, economic, or historical context. We have applied certain limited procedures to the required supplementary information in accordance with auditing standards generally accepted in the United States of America, which consisted of inquiries of management about the methods of preparing the information and comparing the information for consistency with management's responses to our inquiries, the basic financial statements, and other knowledge we obtained during our audit of the basic financial statements. We do not express an opinion or provide any assurance on the information because the limited procedures do not provide us with sufficient evidence to express an opinion or provide any assurance.

To the Board of Supervisors Towamencin Township Lansdale, Pennsylvania

Supplementary Information

Our audit was conducted for the purpose of forming opinions on the financial statements that collectively comprise Towamencin Township's basic financial statements. The Combining Balance Sheets, Combining schedule of revenues, expenditures and changes in fund balances, and the schedule of expenditures of federal awards, as required by the audit requirements of Title 2 U.S. Code of Federal Regulations (CFR) Part 200, Uniform Administrative Requirements, Cost Principles, and Audit Requirements for Federal Awards (Uniform Guidance), are presented for purposes of additional analysis and are not a required part of the basic financial statements.

Such information is the responsibility of management and was derived from and relate directly to the underlying accounting and other records used to prepare the basic financial statements. The information has been subjected to the auditing procedures applied in the audit of the basic financial statements and certain additional procedures, including comparing and reconciling such information directly to the underlying accounting and other records used to prepare the basic financial statements or to the basic financial statements themselves, and other additional procedures in accordance with auditing standards generally accepted in the United States of America. In our opinion, the schedule of expenditures of federal awards and the combining financial statements are fairly stated, in all material respects, in relation to the basic financial statements as a whole.

Other Reporting Required by Government Auditing Standards

In accordance with Government Auditing Standards, we have also issued our report dated September 8, 2023 on our consideration of Towamencin Township's internal control over financial reporting and on our tests of its compliance with certain provisions of laws, regulations, contracts, and grant agreements and other matters. The purpose of that report is solely to describe the scope of our testing of internal control over financial reporting and compliance and the results of that testing, and not to provide an opinion on the effectiveness of internal control over financial reporting or on compliance. That report is an integral part of an audit performed in accordance with Government Auditing Standards in considering Towamencin Township's internal control over financial reporting and compliance.

Limerick, Pennsylvania September 8, 2023

Maillie LLP

MANAGEMENT'S DISCUSSION AND ANALYSIS (Unaudited) YEAR ENDED DECEMBER 31, 2022

Our discussion and analysis of Towamencin Township's financial performance provides an overview of the Township's financial activities for the fiscal year ended December 31, 2022. Please read it in conjunction with the Township's financial statements which begin with the statement of net position.

FINANCIAL HIGHLIGHTS

- The assets of the Township exceeded its liabilities at the close of the calendar year by \$38,211,754 (net position).
- As of December 31, 2022, the Township's governmental funds reported combined ending balances of \$4,293,329.
- The Township reduced outstanding debt with principal payments of \$2,368,000, including the Towamencin Municipal Authority principal payment of \$445,000.
- As of December 31, 2022, the Township's proprietary funds reported combined ending balances of \$4,732,440 for sewer related operations. Sewer rental fees did increase in 2022 from \$375 to \$450.
- The Township continued to offer the Homestead and Farmstead exclusions and kept the real estate tax rate at 4.5580 mills in 2022.
- During 2022, new residential construction was minimal with just a few new homes being added to the Township.

OVERVIEW OF THE FINANCIAL STATEMENTS

Management's Discussion and Analysis ("MD&A") is designed to focus on the current year's activities and subsequent changes in the Township's financial position and also includes currently known facts that may have a significant impact on the Township's financial position now and in the foreseeable future. The required elements of the general purpose external financial report as:

- Management's Discussion and Analysis
- Basic Financial Statements
- Required Supplementary Information

The Township's basic financial statements are comprised of three components: 1) government-wide financial statements; 2) fund financial statements and 3) notes to the basic financial statements. This report also contains supplementary information in addition to the basic financial statements themselves.

MANAGEMENT'S DISCUSSION AND ANALYSIS (Unaudited)

YEAR ENDED DECEMBER 31, 2022

Government-Wide Financial Statements - The government-wide financial statements provide a broad overview of Township's finances, in a manner similar to a private-sector business. Please note that the Township Infrastructure Authority, although considered a major fund of the Township, is discussed in detail in a separate audit. The Statement of Net Position presents information on all of the Township's assets and liabilities, with the difference between the two reported as net position. Over time, increases or decreases in net position may serve as a useful indicator of whether the financial position of the Township is improving or deteriorating. The Statement of Activities presents information showing how the government's net position changed during the most recent calendar year. All changes in net position are reported as soon as the underlying event giving rise to the change occurs, regardless of the timing of related cash flows. Thus, revenues and expenses are reported in this statement for some items that will result in cash flows only in future calendar periods (e.g., uncollected taxes). Both of the government-wide financial statements distinguish functions of the Township that are principally supported by taxes and intergovernmental revenues (governmental activities) from other functions that are intended to recover all or a significant portion of their costs through user fees and charges (business-type activities).

- <u>Governmental Activities</u>: Most of the Township's basic services are reported in this
 category. Taxes and intergovernmental revenues generally support these services.
 Services provided include general government, public safety, highway and streets, and
 culture and recreation.
- **Business-Type Activities**: The Township charges fees to customers to help it cover all or most of the cost of certain services it provides. The Township provides sewer services.

Fund Financial Statements - The fund financial statements provide detailed information about the major individual funds. A fund is a fiscal and accounting entity with a self-balancing set of accounts that the Township uses to keep track of specific sources of funding and spending for a particular purpose. In addition to the major funds, statements for non-major funds begin on page 79. All of the funds of the Township can be divided into three categories: governmental, proprietary and fiduciary.

• <u>Governmental Funds</u>: Most of the Township's basic services are reported in the governmental funds, which focus on how money flows into and out of those funds and the balances left at year-end that are available for future spending. The governmental fund financial statements provide a detailed short-term view of the Township's general government operations and the basic services it provides. Governmental fund information helps determine whether there are more or fewer financial resources that can be spent in the near future to finance the Township's programs.

Because this information does not encompass the additional long-term focus of the government-wide statements, reconciliations are provided to reconcile between the Governmental Funds Balance Sheet and the Statement of Net Position and between the Governmental Funds Statement of Revenues, Expenditures and Changes in Fund Balances and the Statement of Activities. These funds are reported using modified accrual accounting, which primarily measures cash and other financial assets usable in the short-term.

 <u>Proprietary Funds</u>: When the Township charges for the services it provides, these services are generally reported in proprietary funds. Proprietary funds (enterprise) utilize the accrual basis of accounting; the same method used by private sector businesses. Enterprise fund report activities that provide supplies and services to the general public, such as sewer services.

MANAGEMENT'S DISCUSSION AND ANALYSIS (Unaudited) YEAR ENDED DECEMBER 31, 2022

• <u>Fiduciary Funds</u>: The Township acts as a fiduciary to account for resources held for the benefit of parties outside the government. The Township has two pension funds--Police and Non-Uniform. In addition, the Township maintains escrow accounts for land developments. These funds are reported using accrual accounting. The government-wide statements exclude fiduciary fund activities and balances because these assets are restricted in purpose and do not represent assets available to the Township to finance its operations.

Notes to the Basic Financial Statements

The notes provide additional information that is essential to a full understanding of the data provided in the government-wide and fund financial statements. The notes to the financial statements can be found beginning on page 29 of this report.

Other Information

This information includes combining financial statements for non-major governmental funds. The funds are added together by fund type and presented in single columns in the basic financial statements, but are not reported individually, as is done with major funds, on the governmental fund financial statements. This section also contains the Township's required supplementary pension information.

FINANCIAL ANALYSIS OF THE GOVERNMENT AS A WHOLE

The statement of net position and the statement of activities report information about the Township as a whole and about its activities in a way that helps answer the question, "How did the Township do financially during 2022?". These statements include all assets and liabilities using the accrual basis of accounting similar to the accounting used by private sector companies. All current year revenues and expenses are taken into account regardless of when cash is received or paid.

These two statements report the Township's net position and changes in them during the year. This change in net position is important because it informs the reader whether the financial position of the Township has improved or diminished. The causes of this change may be the result of many factors, some financial, some not. Non-financial factors could include changes in the Township's property tax base and the condition of Township's assets.

In the Statement of Net Position and the Statement of Activities, the Township is divided into two kinds of activities:

- Governmental Activities Most of the Township's basic services are reported here, including general government, public safety, streets and highway, and culture and recreation. Real estate taxes, earned income taxes, permits, fees and charges for services finance most of these activities.
- **Business-Type Activities** The Township charges a fee to cover the cost of the sanitary sewer system in the Township.

MANAGEMENT'S DISCUSSION AND ANALYSIS (Unaudited) YEAR ENDED DECEMBER 31, 2022

The analysis below focuses on the net position (Table 1) and changes in net position (Table 2) of the Township's governmental and business-type activities. Assets exceeded liabilities by \$38,211,754 at the close of 2022. This is an increase of \$8,011 from the previous year.

Table 1 Condensed Statement of Net Position December 31, 2022 and 2021

		2	2022	022 2021								
	(Governmental	В	usiness-Type		Governmental	В	usiness-Type	2022			2021
	_	Activities	_	Activities	_	Activities	Activities		ivities Totals		_	Totals
						Restated						
ASSETS												
Cash and investments	\$	6,186,151	\$	5,091,108	\$	5,365,369	\$	5,113,236	\$	11,277,259	\$	10,478,605
Other assets		937,668		780,323		3,234,635		694,480		1,717,991		3,929,115
Capital assets	_	45,203,579	_	669,393	_	45,720,353	_	689,989	_	45,872,972	_	46,410,342
TOTAL ASSETS	_	52,327,398	_	6,540,824	_	54,320,357	_	6,497,705	_	58,868,222	_	60,818,062
DEFERRED OUTFLOWS OF												
RESOURCES	_	3,641,723			_	2,123,600			_	3,641,723	_	2,123,600
LIABILITIES												
Other liabilities		2,813,369		233,384		1,400,978		35,077		3,046,753		1,436,055
Long-term liabilities		17,774,625		1,575,000		17,486,158		1,708,000		19,349,625		19,194,158
TOTAL LIABILITIES	-	20,587,994	_	1,808,384	-	18,887,136	_	1,743,077	-	22,396,378	-	20,630,213
TOTAL EMBILITIES	-	20,307,994	_	1,000,004	-	10,007,100	_	1,743,077	_	22,390,370	-	20,030,213
DEFERRED INFLOWS OF												
RESOURCES	_	1,901,813	_	<u>-</u>	-	4,254,927	_		_	1,901,813	_	4,254,927
NET POSITION												
Net investment in capital												
assets		34,142,582		(905,607)		32,727,433		689,989		33,236,975		33,417,422
Restricted		1,634,554		-		1,872,095		-		1,634,554		1,872,095
Unrestricted	_	(2,297,822)	_	5,638,047	-	(1,297,634)	_	4,064,639	_	3,340,225	_	2,767,005
TOTAL NET												
POSITION	\$_	33,479,314	\$_	4,732,440	\$_	33,301,894	\$_	4,754,628	\$_	38,211,754	\$_	38,056,522

The largest portion of the Township's net position, \$33,326,975 is reflected in its investment in capital assets (land, buildings, and equipment) less any related debt, which is still outstanding. The Township uses these assets to provide services to residents; consequently, these assets are not available for future spending, and the resources needed to repay this debt must be provided from other sources. Cash and investments in the amount of \$11,277,259 represent 19% of the Township's total assets.

The net position in the governmental activities increased \$30,199.

MANAGEMENT'S DISCUSSION AND ANALYSIS (Unaudited) YEAR ENDED DECEMBER 31, 2022

The net position of the business-type activities decreased \$22,188. The decrease was due to continued investments of infiltration & inflow reduction efforts within the Township's sanitary sewer system as required by DEP.

Table 2
Condensed Statement of Changes in Net Position
Years Ended December 31, 2022 and 2021

		2	022			2021						
	-	Governmental	Е	Business-Type	_	Governmental	E	Business-Type		2022		2021
	_	Activities	_	Activities	_	Activities	_	Activities		Totals	_	Totals
REVENUES												
Program revenues												
Charges for services	\$	737,044	\$	5,481,779	\$	1,588,166	\$	4,372,241	\$	6,218,823	\$	5,960,407
Operating grants and	Ψ	707,044	Ψ	0,401,770	Ψ	1,000,100	Ψ	4,072,241	Ψ	0,210,020	Ψ	0,000,407
contributions		1,571,083		155,170		3,187,819		1,037,082		1,726,253		4,224,901
Capital grants and		1,57 1,005		155,176		3, 107,013		1,007,002		1,720,233		7,227,301
contributions		1,013,363		_		267,650		_		1,013,363		267,650
General revenues		1,010,000		_		207,030		_		1,010,000		207,000
Taxes		9,186,423		_		9,187,730		_		9,186,423		9,187,730
Cable TV franchise tax		329,107		_		339,997		_		329,107		339,997
Investment earnings		46,323		67,771		2,286		2,924		114,094		5,210
Other		19,788		07,771		59,359		2,324		19,788		59,359
TOTAL REVENUES	-	12,903,131	-	5,704,720	-	14,633,007	-	5,412,247	-	18,607,851	-	20,045,254
TOTAL NEVEROLO	-	12,300,101	-	3,704,720	-	14,000,007	-	5,412,241	-	10,007,001	-	20,043,234
EXPENSES												
General government		3,845,431		-		2,403,159		-		3,845,431		2,403,159
Public safety		6,010,903		_		5,157,878		-		6,010,903		5,157,878
Public works, highway and												
streets		3,226,880		_		5,191,949		-		3,226,880		5,191,949
Culture and recreation, parks		883,265		_		992,974		-		883,265		992,974
Interest		189,856		-		221,762		-		189,856		221,762
Sewer operations		_		4,443,505		-		4,296,133		4,443,505		4,296,133
TOTAL EXPENSES	-	14,156,335	_	4,443,505	-	13,967,722	-	4,296,133	_	18,599,840	_	18,263,855
TRANSFERS, net	_	1,283,403	_	(1,283,403)	-	258,439	_	(258,439)	_		_	<u>-</u>
CHANGE IN NET												
POSITION	\$	30,199	\$_	(22,188)	\$_	923,724	\$_	857,675	\$	8,011	\$_	1,781,399

Governmental Activities

As indicated by the governmental program expenses, public safety programs and highways/streets services account for approximately 43% and 23%, respectively, of the total expenditures of the Township's governmental activities. General administration and parks and recreation account for approximately 33% combined. Long-term debt interest accounts for 1% of the total expenses.

MANAGEMENT'S DISCUSSION AND ANALYSIS (Unaudited) YEAR ENDED DECEMBER 31, 2022

Real estate taxes, earned income tax and other general revenues not restricted or applicable to specific programs provide the major revenue sources for governmental activities. Real estate taxes and real estate transfer taxes provide approximately 43% and 7% of total revenues, respectively. The earned income tax and the local services tax provide 50% of the total revenues. The Township relies on these taxes to furnish the quality of life to citizens and businesses to which the Board of Supervisors has always been committed. Below are the last six years of Real Estate, Real Estate Transfer, Earned Income and Local Service tax receipts:

	_	2022		2021		2020		2019		2018		2017
Real estate tax	\$	3,974,330	\$	4,031,234	\$	3,336,214	\$	3,319,340	\$	3,345,821	\$	3,298,644
Transfer tax		674,960		932,015		403,887		497,868		343,946		541,120
Earned income tax		4,140,098		3,836,288		3,761,089		3,538,471		3,290,800		3,236,595
Local service tax		398,918		388,193		376,261		351,895		337,217		334,228

Business-Type Activities

During 2015, Upper Gwynedd Township withdrew from the jointly operated Authority with Towamencin Township (UGTMA) consisting of a sewage treatment plant and collection system.

The treatment plant is operated by the Towamencin Municipal Authority (TMA), a component unit of the Township. Treatment plant operations are financed by operating service charges paid by Towamencin Township. The Authority's debt service requirements are also guaranteed by the Township.

Residential properties in the Township pay sewer rent in the amount of \$450 per year. Commercial properties are billed twice a year, in arrears, based on water usage. A connection/tapping fee assessed in accordance with recent state law modifications is charged when a property ties into the system.

During 2022, the Township received tapping fees for 4 residential and 0 commercial EDUs. The total amount received was \$4,616.

Financial Analysis of the Township's Funds

The Township uses fund accounting to ensure and demonstrate compliance with finance-related legal requirements.

Governmental Funds. The focus of the Township's governmental funds is to provide information on near-term inflows, outflows and balances of spendable resources. Such information is useful in assessing the Township's financing requirements. In particular, unreserved fund balance may serve as a useful measure of a government's net resources available for spending at the end of the fiscal year. As of December 31, 2022, the Township's governmental funds reported combined ending balances of \$4,293,329, a decrease of \$1,108,709 as compared to the prior year.

MANAGEMENT'S DISCUSSION AND ANALYSIS (Unaudited) YEAR ENDED DECEMBER 31. 2022

The **General Fund** is the chief operating fund of Towamencin Township. As of December 31, 2022, the total fund balance of the General Fund was \$1,614,207, \$1,578,619 of which is unassigned and \$35,588 is for nonspendable prepaid expenses. The General Fund balance itself decreased \$170,445 in 2022. The majority of this decrease was the result of higher than anticipated inter-fund transfers in for 2022. Key factors attributing to 2022 results overall are as follows:

- Total General Fund Revenues exceeded budget by \$186,255 largely in part due to an overall increase in ACT 511 Taxes.
- Total General Fund Expenditures fell short of budget by \$130,836.

The **Traffic Impact Fund** was created in 1992 subsequent to the enactment of Act 209 of 1991. The impact fee is calculated upon (1) estimated peak afternoon trips generated by future development and (2) Township roadway improvements required to meet the increased demand of traffic. The Roadway Sufficiency Analysis, amended in 1996, resulted in the current per trip fee of \$2,198. These impact fees can be used to fund engineering, right-of-way acquisition and construction of traffic improvements in the Act 209 area.

In 2022, the Township received \$4,395 in Traffic Impact fees.

The **Debt Service Fund** provides payment for all principal and interest on Township general obligation bonds and notes, and capital lease payments. In addition, a transfer is made to the Towamencin Township Infrastructure Authority equal to its annual debt service. A real estate tax (.807 mils) is assessed for this purpose.

As of December 31, 2022, the fund balance of the Debt Service Fund was \$138,911. This is the amount available for future debt service payments.

The **Towamencin Township Infrastructure Authority** is a component unit of the Township. The Authority is charged with projects by resolution of the Township. Its current responsibility is the engineering and right-of-way acquisition for the Forty Foot Road project. The Pennsylvania Department of Transportation (PennDOT) was responsible for construction.

Revenues in 2022 included \$193 in interest earnings and net transfers from the Township in the amount of \$4,970,301.

In 2015, the Authority advance refunded general revenue bonds issued in 2006 with Notes from First National Bank and Trust Company of Newtown with a fixed interest rate of 2.5%. In 2019, the First National Bank and Trust Company of Newtown Notes were refunded and now reside with DVRFA and have a fixed interest rate of 1.743%. Debt Service expense paid in 2022 was \$1,181,589.

During 2022, the Towamencin Township Board of Supervisors unanimously voted to authorize the Township Solicitor to facilitate the transfer of the Authority's assets and liabilities to the Township and then subsequently facilitate the termination of the Authority. In November 2022, the Authority Board of Directors met and authorized the transfer of the Authority's assets and liabilities to the Township and to terminate the Authority. Authority bank accounts were closed in December 2022 with remaining balances transferred to the Towamencin Township Debt Service Fund. Additionally, the Towamencin Township assumed Authority debt with the passage of Ordinance 22-07 in December 2022.

MANAGEMENT'S DISCUSSION AND ANALYSIS (Unaudited) YEAR ENDED DECEMBER 31, 2022

The **General Capital Fund** provides funding for major capital expenditures of the Township. Revenue is provided from an annual transfer from the General Fund, the sale of fixed assets, and various grants. In 2022, intergovernmental revenues were \$472,459 and the sale of assets generated \$28,800. Some expenditures in this fund included emergency Keeler Road Bridge repairs, the delayed 2021 Roadway Improvement Program, information technology upgrades, and grant-funded traffic signal improvements.

The **Park Capital Fund** provides funding for major capital expenditures of the Township. Revenue is provided from interfund transfers, grants, impact fees, and from the sale of fixed assets. Monies spent in this fund in 2022 were used to develop the Veterans Park Master Plan and to construct the Kriebel Road trail connector and pedestrian bridge.

Capital Assets and Debt Administration

Capital Assets - The Township's investment in capital assets for its governmental and business-type activities as of December 31, 2022 totals \$45,203,579 and \$669,393, respectively (net of accumulated depreciation). The investment in capital assets includes land, buildings and improvements, machinery and equipment, automobiles and trucks, sanitary sewer, and infrastructure improvements. Infrastructure includes roads, bridges, and traffic signals. The business-type activities are the sanitary sewer lines, pumping stations and equipment.

	G 	overnmental Activities	Bu 	siness-Type Activities
Land	\$	4,959,269	\$	-
Sewer system and plant		-		823,864
Construction in progress		1,296,433		-
Vehicles		2,213,886		-
Land improvements		9,356,284		-
Buildings and improvements		9,602,759		-
Machinery and equipment		4,586,618		36,372
Infrastructure		59,955,727		-
Accumulated depreciation	_	(46,767,397)	_	(190,843)
TOTAL	\$	45,203,579	\$	669,393

This year's major additions included:

GOVERNMENTAL ACTIVITIES

Keeler Rd Bridge Improvements	152,715
Information Technology Improvements	210,156
Traffic Signal Improvements (Green Light Go Grant)	411,774

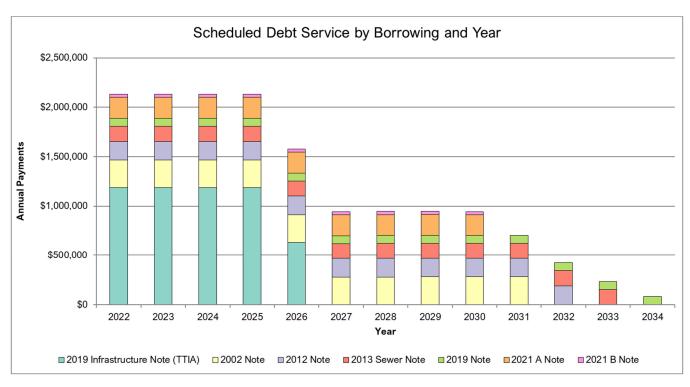
Additional information about the Township's capital assets can be found in Note E on pages 43 and 44 of this report.

Long-Term Debt - At year-end the Township had \$11,057,000 in outstanding bonds and notes compared to \$12,847,000 last year for governmental activities. The principal that is due within one year for governmental activities is \$1,818,000.

MANAGEMENT'S DISCUSSION AND ANALYSIS (Unaudited)

YEAR ENDED DECEMBER 31, 2022

The Chart below outlines the payment structure of the outstanding bonds and notes for the Township and the Infrastructure Authority including interest.



Additional information about the Township's long-term debt can be found in Note G on pages 45 through 49 of this report.

Component Unit - Towamencin Municipal Authority

On May 25, 2022, the Towamencin Township Board of Supervisors adopted Ordinance 22-04 which authorized the township to enter into an asset purchase agreement ("APA") with NextEra Water Pennsylvania LLC ("NextEra") for the sale of the Towamencin Municipal Sewer System.

Subsequent to the execution of the APA, NextEra notified the Township of its intention to assign its contractual rights and obligations under the APA to Pennsylvania American Water ("PAWC"). The Board of Supervisors, by majority vote, approved the amendment and assignment of the APA to PAWC on March 22, 2023.

The transaction is subject to the issuance of a Final Order approval from the Pennsylvania Public Utility Commission (PaPUC) and is not anticipated to close until 2024.

MANAGEMENT'S DISCUSSION AND ANALYSIS (Unaudited) YEAR ENDED DECEMBER 31, 2022

Economic Factors

Towamencin Township is comprised of 9.7 square miles in the middle of Montgomery County, approximately 30 miles northwest of Philadelphia. Towamencin has an estimated population of 18,440 and 7,640 households. Municipalities immediately adjacent to Towamencin Township include the Townships of Hatfield, Lower Salford, Upper Gwynedd, Worcester, Franconia, Skippack, and the Borough of Lansdale.

The top three major employers in the Township are:

- 1. North Penn School District
- 2. SKF USA, Inc.
- 3. Greene Tweed & Co., Inc.

The assessed valuations of the three largest taxpayers are:

1.	Towamencin Apt. Joint Venture Jacobs Woods Apartments	\$26,381,000
2.	KCI Lansdale Investors, LP Ave Lansdale Apartments	\$20,700,000
3.	Souderton Industrial Development Authority Dock Woods Community, Inc. Dock Terrace Nursing Home	\$13,666,300

MANAGEMENT'S DISCUSSION AND ANALYSIS (Unaudited) YEAR ENDED DECEMBER 31, 2022

NEXT YEAR'S BUDGET

The elected officials of Towamencin Township consider many factors when establishing budget appropriations, tax rates and fee schedules. The 2023 real estate tax rate will increase to 5.6895 mills and the homestead and farmstead exemptions will be maintained at \$50,000. Therefore, a "typical" household with a 157,000 real estate tax assessment will pay \$609 in real estate taxes. Approximately 4,300 homeowners in the Township participate in the homestead exemption program.

The sewer rental fee will remain at \$450 per EDU in 2023. Property owners with on-lot sewer systems will continue to be charged annually to cover the costs of inspections required by the Commonwealth of Pennsylvania. For many years, the Township had been successful in receiving grant funds from DEP to offset the cost of inspections. These grant funds have been continually declining. Consequently, the Board began collecting fees in 2012 to cover the cost of the program. The Board increased the inspection interval from three to four years for on-lot systems resulting in a decrease of the annual fee from \$40 to \$30 beginning 2017. This fee will continue through 2023.

On the expense side, the Township plans to focus efforts on the repairs needed to the Skippack Creek Interceptor. The 2023 budget provides \$500,000 for that purpose. Additional capital expense appropriations include \$973,000 for a new salt storage facility, \$207,000 for administrative complex roof and siding replacement, \$165,000 for the next phase of the Kriebel Road trail project, and \$292,000 in vehicle and major equipment replacements. Also included in the capital budget is \$897,000 of stormwater capital expenses funded by American Rescue Plan Act (ARPA) proceeds.

Despite budgeting challenges created by present-day economic conditions, the Township strives to provide the same high level of services to its residents as in past years.

REQUESTS FOR INFORMATION

This financial report is designed to provide our citizens, taxpayers, investors and creditors with a general overview of the Township's finances and to show the Township's accountability for the funds it receives and disburses. Requests for additional copies of this report, questions concerning any of the information in this report and requests for additional financial information should be addressed to Adam Szumski, Finance Director, Towamencin Township, 1090 Troxel Road, Lansdale, PA 19446 or by telephone at 215-368-7602.

General information relating to Towamencin Township, Pennsylvania can be found at the Township's website www.towamencin.org

Adam Szumski Finance Director

STATEMENT OF NET POSITION DECEMBER 31, 2022

						(Component Unit
	_		Pr	imary Government			Towamencin
	_	Governmental Activities	_	Business-Type Activities	Totals		Municipal Authority
ASSETS							
Cash and cash equivalents	\$	6,186,151	\$	5,091,108 \$	11,277,259	\$	861,812
Accounts receivable	Ψ	685,091	Ψ	774,214	1,459,305	Ψ	211,681
Taxes receivable		216,989		-	216,989		211,001
Due from primary government		210,000		_	210,000		122,735
Prepaid expenses		35,588		6,109	41,697		22,576
Capital assets		00,000		0,100	11,001		22,010
Land		4,959,269		_	4,959,269		_
Construction in progress		1,296,433		_	1,296,433		_
Land improvements		9,356,284		_	9,356,284		_
Buildings and improvements		9,602,759		_	9,602,759		_
Machinery and equipment		4,586,618		36,372	4,622,990		_
Vehicles		2,213,886		-	2,213,886		_
Infrastructure		59,955,727		_	59,955,727		_
Sewer system and plant		33,333,727		823,864	823,864		60,124,092
Accumulated depreciation		(46,767,397)		(190,843)	(46,958,240)		(38,663,087)
TOTAL ASSETS	-	52,327,398	-	6,540,824	58,868,222	-	, , , ,
TOTAL ASSETS	-	52,327,396	-	0,340,624	30,000,222	-	22,679,809
DEFERRED OUTFLOWS OF RESOURCES							
Deferred outflows of resources, pension activity		3,003,318		-	3,003,318		-
Deferred outflows of resources, OPEB activity		638,405		-	638,405		-
TOTAL DEFERRED OUTFLOWS OF	-		_			_	
RESOURCES	_	3,641,723	_		3,641,723	_	
LIABILITIES							
Accounts payable and accrued expenses		751,027		110,649	861,676		518,248
				110,049			310,240
Payroll and withholding taxes payable		89,338		-	89,338		-
Due to other governments		2,528		400.705	2,528		-
Due to component unit		4 007 505		122,735	122,735		-
Unearned revenues		1,967,585		-	1,967,585		- 0.540
Escrow deposits		- 0.004		-	- 0.004		8,516
Accrued interest		2,891		-	2,891		-
Long-term liabilities							
Portion due or payable within one year		4 0 4 0 0 0 0		405.000	4 050 000		455.000
Bonds and note payable		1,818,000		135,000	1,953,000		455,000
Finance purchase obligation		3,997		-	3,997		-
Portion due or payable after one year							
Bonds and note payable		9,239,000		1,440,000	10,679,000		6,263,000
Compensated absences		16,944		-	16,944		-
Net pension liability		2,753,761		-	2,753,761		-
Total OPEB liability	_	3,942,923	_		3,942,923		-
TOTAL LIABILITIES	-	20,587,994		1,808,384	22,396,378		7,244,764
DEFERRED INFLOWS OF RESOURCES							
Deferred inflows of resources, pension activity		525,985		_	525,985		_
Deferred inflows of resources, OPEB activity		1,375,828		_	1,375,828		_
TOTAL DEFERRED INFLOWS OF	-	1,070,020	-		1,070,020	-	
RESOURCES		1,901,813		_	1,901,813		_
	-	,,,,,,,,,	-		,,,,,,,,,,,,,,,,,,,,,,,,,,,,,,,,,,,,,,,	-	
NET POSITION		04.440.=0=		(005 005)	00 000 0==		4474000
Net investment in capital assets		34,142,582		(905,607)	33,236,975		14,743,005
Restricted		1,634,554		-	1,634,554		327,595
Unrestricted	-	(2,297,822)	-	5,638,047	3,340,225		364,445
TOTAL NET POSITION	\$	33,479,314	\$	4,732,440	38,211,754	\$	15,435,045

This Page Intentionally Left Blank

STATEMENT OF ACTIVITIES YEAR ENDED DECEMBER 31, 2022

PRIMARY GOVERNMENT Services					Program Revenues				
Functions/Programs Expenses Services Contributions Contributions PRIMARY GOVERNMENT Severous Programs Services Contributions Contributions GOVERNMENTAL ACTIVITIES Severous Programs \$ 3,845,431 \$ 67,652 \$ 508,752 \$ - General government \$ 6,010,903 567,599 158,531 - Public safety 6,010,903 567,599 158,531 - Parks and recreation 883,265 21,938 408,988 694,430 Highways 3,226,880 79,855 494,812 318,933 Interest on long-term debt 189,856 - - - - TOTAL GOVERNMENTAL 14,156,335 737,044 1,571,083 1,013,363 BUSINESS-TYPE ACTIVITIES Sewer Fund 3,954,699 5,481,779 150,554 - Sewer Capital Fund 488,806 - 4,616 - TOTAL BUSINESS-TYPE 4,443,505 5,481,779 155,170 - TOTAL PRIMARY 3,954,699 5,481,779 </td <td></td> <td></td> <td></td> <td></td> <td></td> <td></td> <td>Operating</td> <td></td> <td>Capital</td>							Operating		Capital
PRIMARY GOVERNMENT GOVERNMENTAL ACTIVITIES General government \$ 3,845,431 \$ 67,652 \$ 508,752 \$ - Public safety 6,010,903 567,599 158,531 - Parks and recreation 883,265 21,938 408,988 694,430 Highways 3,226,880 79,855 494,812 318,933 Interest on long-term debt 189,856 TOTAL GOVERNMENTAL ACTIVITIES 14,156,335 737,044 1,571,083 1,013,363 BUSINESS-TYPE ACTIVITIES Sewer Fund 3,954,699 5,481,779 150,554 - Sewer Capital Fund 488,806 - 4,616 - TOTAL BUSINESS-TYPE ACTIVITIES 4,443,505 5,481,779 155,170 - TOTAL PRIMARY GOVERNMENT \$ 18,599,840 \$ 6,218,823 \$ 1,726,253 \$ 1,013,363 COMPONENT UNIT					Charges for				Grants and
GOVERNMENTAL ACTIVITIES \$ 3,845,431 \$ 67,652 \$ 508,752 \$ - Public safety 6,010,903 567,599 158,531 - Parks and recreation 883,265 21,938 408,988 694,430 Highways 3,226,880 79,855 494,812 318,933 Interest on long-term debt 189,856 - - - - TOTAL GOVERNMENTAL 4,156,335 737,044 1,571,083 1,013,363 BUSINESS-TYPE ACTIVITIES 3,954,699 5,481,779 150,554 - Sewer Fund 3,954,699 5,481,779 150,554 - TOTAL BUSINESS-TYPE 4,443,505 5,481,779 155,170 - ACTIVITIES 4,443,505 5,481,779 155,170 - TOTAL PRIMARY GOVERNMENT \$ 18,599,840 \$ 6,218,823 \$ 1,726,253 \$ 1,013,363 COMPONENT UNIT	Functions/Programs		Expenses		Services		Contributions	_(Contributions
GOVERNMENTAL ACTIVITIES \$ 3,845,431 \$ 67,652 \$ 508,752 \$ - Public safety 6,010,903 567,599 158,531 - Parks and recreation 883,265 21,938 408,988 694,430 Highways 3,226,880 79,855 494,812 318,933 Interest on long-term debt 189,856 - - - - TOTAL GOVERNMENTAL 4,156,335 737,044 1,571,083 1,013,363 BUSINESS-TYPE ACTIVITIES 3,954,699 5,481,779 150,554 - Sewer Fund 3,954,699 5,481,779 150,554 - TOTAL BUSINESS-TYPE 4,443,505 5,481,779 155,170 - ACTIVITIES 4,443,505 5,481,779 155,170 - TOTAL PRIMARY GOVERNMENT \$ 18,599,840 \$ 6,218,823 \$ 1,726,253 \$ 1,013,363 COMPONENT UNIT	PRIMARY GOVERNMENT								
Public safety 6,010,903 567,599 158,531 - Parks and recreation 883,265 21,938 408,988 694,430 Highways 3,226,880 79,855 494,812 318,933 Interest on long-term debt 189,856 - - - - TOTAL GOVERNMENTAL 40,156,335 737,044 1,571,083 1,013,363 BUSINESS-TYPE ACTIVITIES 3,954,699 5,481,779 150,554 - Sewer Fund 488,806 - 4,616 - TOTAL BUSINESS-TYPE 4,443,505 5,481,779 155,170 - TOTAL PRIMARY 4,443,505 5,481,779 155,170 - TOTAL PRIMARY 50VERNMENT \$18,599,840 6,218,823 \$1,726,253 \$1,013,363									
Public safety 6,010,903 567,599 158,531 - Parks and recreation 883,265 21,938 408,988 694,430 Highways 3,226,880 79,855 494,812 318,933 Interest on long-term debt 189,856 - - - - TOTAL GOVERNMENTAL 400,988 6,94,430 1,933 1,933 1,933 BUSINESS-TYPE ACTIVITIES 14,156,335 737,044 1,571,083 1,013,363 BUSINESS-TYPE ACTIVITIES 3,954,699 5,481,779 150,554 - Sewer Capital Fund 488,806 - 4,616 - TOTAL BUSINESS-TYPE 4,443,505 5,481,779 155,170 - ACTIVITIES 4,443,505 5,481,779 155,170 - TOTAL PRIMARY GOVERNMENT \$ 18,599,840 \$ 6,218,823 \$ 1,726,253 \$ 1,013,363 COMPONENT UNIT	General government	\$	3,845,431	\$	67,652	\$	508,752	\$	_
Parks and recreation 883,265 21,938 408,988 694,430 Highways 3,226,880 79,855 494,812 318,933 Interest on long-term debt 189,856 - - - - TOTAL GOVERNMENTAL 40,000 -									_
Interest on long-term debt			883,265		21,938		408,988		694,430
TOTAL GOVERNMENTAL ACTIVITIES 14,156,335 737,044 1,571,083 1,013,363 BUSINESS-TYPE ACTIVITIES Sewer Fund 3,954,699 5,481,779 150,554 - Sewer Capital Fund 488,806 - 4,616 - TOTAL BUSINESS-TYPE ACTIVITIES 4,443,505 5,481,779 155,170 - TOTAL PRIMARY GOVERNMENT \$ 18,599,840 \$ 6,218,823 \$ 1,726,253 \$ 1,013,363	Highways		3,226,880		79,855		494,812		318,933
ACTIVITIES 14,156,335 737,044 1,571,083 1,013,363 BUSINESS-TYPE ACTIVITIES Sewer Fund 3,954,699 5,481,779 150,554 - Sewer Capital Fund 488,806 - 4,616 - TOTAL BUSINESS-TYPE ACTIVITIES 4,443,505 5,481,779 155,170 - TOTAL PRIMARY GOVERNMENT \$ 18,599,840 \$ 6,218,823 \$ 1,726,253 \$ 1,013,363	Interest on long-term debt		189,856		-		-		-
BUSINESS-TYPE ACTIVITIES Sewer Fund 3,954,699 5,481,779 150,554 - Sewer Capital Fund 488,806 - 4,616 - TOTAL BUSINESS-TYPE ACTIVITIES 4,443,505 5,481,779 155,170 - TOTAL PRIMARY GOVERNMENT \$ 18,599,840 \$ 6,218,823 \$ 1,726,253 \$ 1,013,363	TOTAL GOVERNMENTAL	_		٠		_			
Sewer Fund 3,954,699 5,481,779 150,554 - Sewer Capital Fund 488,806 - 4,616 - TOTAL BUSINESS-TYPE 4,443,505 5,481,779 155,170 - TOTAL PRIMARY GOVERNMENT \$ 18,599,840 \$ 6,218,823 \$ 1,726,253 \$ 1,013,363 COMPONENT UNIT	ACTIVITIES	_	14,156,335		737,044	_	1,571,083	_	1,013,363
Sewer Capital Fund 488,806 - 4,616 - TOTAL BUSINESS-TYPE 4,443,505 5,481,779 155,170 - TOTAL PRIMARY GOVERNMENT \$ 18,599,840 \$ 6,218,823 \$ 1,726,253 \$ 1,013,363 COMPONENT UNIT	BUSINESS-TYPE ACTIVITIES								
Sewer Capital Fund 488,806 - 4,616 - TOTAL BUSINESS-TYPE 4,443,505 5,481,779 155,170 - TOTAL PRIMARY GOVERNMENT \$ 18,599,840 \$ 6,218,823 \$ 1,726,253 \$ 1,013,363 COMPONENT UNIT	Sewer Fund		3.954.699		5.481.779		150.554		_
TOTAL BUSINESS-TYPE ACTIVITIES 4,443,505 5,481,779 155,170 - TOTAL PRIMARY GOVERNMENT \$ 18,599,840 \$ 6,218,823 \$ 1,726,253 \$ 1,013,363	Sewer Capital Fund				-				_
TOTAL PRIMARY GOVERNMENT \$ 18,599,840 \$ 6,218,823 \$ 1,726,253 \$ 1,013,363 COMPONENT UNIT	•	_	<u> </u>	•		_		_	
GOVERNMENT \$ 18,599,840 \$ 6,218,823 \$ 1,726,253 \$ 1,013,363 COMPONENT UNIT	ACTIVITIES	_	4,443,505		5,481,779	_	155,170	_	-
COMPONENT UNIT	TOTAL PRIMARY								
	GOVERNMENT	\$_	18,599,840	\$	6,218,823	\$_	1,726,253	\$_	1,013,363
	COMPONENT UNIT								
	Towamencin Municipal Authority	\$	5,652,002	\$	4,792,976	\$	-	\$	-

GENERAL REVENUES

Taxes

Real estate taxes, net

Local services tax

Real estate transfer tax

Earned income tax

Cable franchise fees

Earnings on investments

Gain on sale of capital assets

Miscellaneous

TRANSFERS, net

TOTAL GENERAL REVENUES AND TRANSFERS

CHANGE IN NET POSITION

NET POSITION AT BEGINNING OF YEAR, RESTATED*

NET POSITION AT END OF YEAR

Net (Exp	ense) Revenue	and	Changes in Ne	t Po	sition
		-		-		Component Unit
		nary Governme	nt			Towamencin
Governmental		Business-Type				Municipal
Activities		Activities	_	Totals		Authority
\$ (3,269,027)	\$	-	\$	(3,269,027)	\$	-
(5,284,773)		-		(5,284,773)		-
242,091		-		242,091		-
(2,333,280)		-		(2,333,280)		-
(189,856)			_	(189,856)	•	-
(10,834,845)			_	(10,834,845)	•	<u>-</u>
		1,677,634		1 677 634		
-				1,677,634		-
<u>-</u> _	•	(484,190)	_	(484,190)	•	- _
-	•	1,193,444	_	1,193,444		
(10,834,845)	•	1,193,444	_	(9,641,401)		
	-	<u>-</u>	_		•	(859,026)
3,971,677		_		3,971,677		_
398,918		-		398,918		-
674,960		-		674,960		-
4,140,868		-		4,140,868		-
329,107		-		329,107		-
46,323		67,771		114,094		2,075
9,017		-		9,017		-
10,771		-		10,771		-
1,283,403		(1,283,403)	_	-		-
10,865,044	•	(1,215,632)	_	9,649,412	•	2,075
30,199		(22,188)		8,011		(856,951)
33,449,115 *		4,754,628	_	38,203,743		16,291,996
\$ 33,479,314	\$	4,732,440	\$_	38,211,754	\$	15,435,045

BALANCE SHEET GOVERNMENTAL FUNDS DECEMBER 31, 2022

	_	General Fund		Traffic Impact Fund	_	Debt Service Fund	_	General Capital Fund
ASSETS Cash and cash equivalents Accounts receivable Taxes receivable, net Prepaid expenses	\$	1,650,371 95,622 207,974 35,588	\$	79,970 - - -	\$ _	136,988 - 5,586 -	\$	2,014,476 244,116 - -
TOTAL ASSETS	\$	1,989,555	\$	79,970	\$_	142,574	\$_	2,258,592
LIABILITIES, DEFERRED INFLOWS OF RESOURCES AND FUND BALANCES								
LIABILITIES Accounts payable and accrued expenses Due to other governments Unearned revenue TOTAL LIABILITIES	\$	358,113 2,528 - 360,641	\$	- - -	\$	- - -	\$	23,286 - 1,966,631 1,989,917
DEFERRED INFLOWS OF RESOURCES Unavailable revenue - property taxes	_	14,707		-	_	3,663	. <u>-</u>	
FUND BALANCES Nonspendable, prepaid expenses Restricted		35,588		-		-		-
Highway and street projects Street lights		-		-		-		-
Parks and recreation		-		-		-		-
Capital projects Debt service Committed		-		-		- 138,911		-
Public art Traffic improvements		-		79,970		-		- -
Assigned Capital projects Community pool		-		-		-		268,675 -
Unassigned	_	1,578,619		-	_	-	_	-
TOTAL FUND BALANCES	_	1,614,207		79,970	_	138,911	_	268,675
TOTAL LIABILITIES, DEFERRED INFLOWS OF RESOURCES AND FUND BALANCES	\$	1,989,555	\$	79,970	\$	142,574	Ф.	2,258,592
MIND I DIND DALANCES	Ψ=	.,000,000	Ψ	10,010	Ψ=	. 12,011	Ψ=	_,,

-	Infrastructure Authority	_	Fischer's Park	 Park Capital		Nonmajor Governmental Funds	•	Total Governmental Funds
\$	- - - -	\$	912,555 - - -	\$ 477,628 344,304 -	\$	914,163 1,049 3,429	\$	6,186,151 685,091 216,989 35,588
\$	-	\$	912,555	\$ 821,932	\$	918,641	\$	7,123,819
\$	- - -	\$	11,896 - -	\$ 296,992 -	\$	150,078 - -	\$	840,365 2,528 1,966,631
-		-	11,896	296,992	•	150,078	•	2,809,524
-		_	·				•	
-	-	. <u>-</u>	-	 -		2,596	•	20,966
	-		-	-		-		35,588
	-		-	-		585,397		585,397
	-		-	-		3,737		3,737
	-		900,659	-		5,850		5,850
	-		900,009	-		-		900,659 138,911
								130,011
	-		-	-		148,060		148,060
	-		-	-		-		79,970
	_		_	524,940		9,738		803,353
	-		-			13,185		13,185
_	-		_					1,578,619
-	-	_	900,659	 524,940		765,967		4,293,329
\$		\$_	912,555	\$ 821,932	\$	918,641	\$	7,123,819

RECONCILIATION OF TOTAL GOVERNMENTAL FUNDS BALANCES TO NET POSITION OF GOVERNMENTAL ACTIVITIES DECEMBER 31, 2022

TOTAL GOVERNMENTAL FUNDS BALANCES	\$4,293,329_
Capital assets used in governmental activities are not current financial resources and therefore are not reported in the fund financial statements but are reported in the governmental activities of the statement of net position. Those assets consist of:	
Land	4,959,269
Construction in progress Land improvements, net of accumulated depreciation of \$3,141,199	1,296,433 6,215,085
Buildings and improvements, net of accumulated depreciation of \$3,741,199	5,841,373
Machinery and equipment, net of accumulated depreciation of \$3,275,503	1,311,115
Vehicles, net of accumulated depreciation of \$1,787,254	426,632
Infrastructure, net of accumulated depreciation of \$34,802,055	<u>25,153,672</u> 45,203,579
	40,200,319
Deferred inflows and outflows of resources related to pension activities are not financial resources and, therefore, are not reported in the Governmental Funds.	2,477,333
Deferred inflows and outflows of resources related to OPEB activities are not financial resources and, therefore, are not reported in the Governmental Funds.	(737,423)
Some of the Township's revenues will be collected after year end but are not available soon enough to pay for the current period's expenditures and, therefore, are deferred in the funds.	20,012
Long-term assets and liabilities applicable to the Township's governmental activities are not due and payable in the current period and accordingly are not reported as fund liabilities. Interest on long-term debt is not accrued in Governmental Funds but rather is recognized as an expenditure when due. All assets and liabilitiesboth current and long-termare reported in the statement of net position. Balances at December 31, 2022, are:	
Accrued interest on bonds	(2,891)
Bonds and note payable Finance purchase obligation	(11,057,000) (3,997)
Compensated absences	(16,944)
Total OPEB liability	(3,942,923)
Net pension liability	<u>(2,753,761)</u> (17,777,516)
NET POSITION OF GOVERNMENTAL ACTIVITIES	\$ 33,479,314

This Page Intentionally Left Blank

STATEMENT OF REVENUES, EXPENDITURES AND CHANGES IN FUND BALANCES
GOVERNMENTAL FUNDS
YEAR ENDED DECEMBER 31, 2022

	_	General Fund	_	Traffic Impact Fund	_	Debt Service Fund
REVENUES						
Real estate taxes, net	\$	2,835,637	\$	- \$;	704,191
Earned income taxes		4,140,098		-		-
Local services tax		398,918		_		-
Real estate transfer tax		674,960		_		-
Intergovernmental revenues		445,720		-		-
Licenses and permits		786,508		-		-
Fines and forfeits		46,986		-		-
Charges for services		85,993		-		-
Departmental earnings		-		4,395		-
Investment income and rents		41,970		249		465
Miscellaneous		57,354		-		-
TOTAL REVENUES		9,514,144		4,644		704,656
			_	_		
EXPENDITURES						
General government		2,038,443		-		-
Public safety		5,286,740		-		-
Parks and recreation		8,600		-		-
Highways		1,255,029		10,700		-
Debt service						
Principal retirement		-		-		821,923
Interest paid		-		-		118,750
Capital outlay	_		_		_	
TOTAL EXPENDITURES	_	8,588,812	_	10,700		940,673
EXCESS (DEFICIENCY) OF						
REVENUES OVER						
EXPENDITURES		925,332		(6,056)		(236,017)
EXI ENDITORIES	_	020,002	-	(0,000)		(200,017)
OTHER FINANCING SOURCES (USES)						
Operating transfers out		(2,258,291)		(3,917,337)		(1,117,534)
Operating transfers in		1,162,514		(0,011,001)		1,146,340
Proceeds from sale of fixed assets		-,		_		-,
TOTAL OTHER FINANCING	_		-		_	
SOURCES (USES)		(1,095,777)		(3,917,337)		28,806
00011020 (0020)	_	(1,000,777)	-	(0,017,007)		20,000
NET CHANGE IN FUND BALANCES		(170,445)		(3,923,393)		(207,211)
				•		,
FUND BALANCES AT BEGINNING OF YEAR, restated*	_	1,784,652	_	4,003,363		346,122
FUND DALANOSS AT END SEVEAS	^	4.044.00=	Φ.	70.070 *		100 011
FUND BALANCES AT END OF YEAR	Б	1,614,207	Ψ =	79,970	_	138,911

_	General Capital Fund	Infrastructure Authority	Fischer's Park	Park Capital	Nonmajor Governmental Funds	Total Governmental Funds
\$	-	\$ - \$	- \$	- \$	434,502	\$ 3,974,330
	-	-	-	-	-	4,140,098
	-	-	-	-	-	398,918
	-	-	-	-	-	674,960
	472,459	-	-	743,530	652,175	2,313,884
	-	-	-	-	-	786,508
	-	-	-	-	-	46,986
	-	-	-	-	-	85,993
	-	-	40.500	27,205	40.750	31,600
	- 75 460	193	12,566	22	12,758	68,223
_	75,460 547,919	193	<u>259,388</u> <u>271,954</u>	770,757	1,099,435	392,202 12,913,702
_	347,919	193	271,934	110,131	1,099,433	12,913,702
	199	4,317	-	_	5,267	2,048,226
	_	, -	-	_	424,306	5,711,046
	-	-	178,265	838,361	1,024,712	2,049,938
	-	-	-	-	-	1,265,729
	-	1,110,000	-	-	-	1,931,923
	-	71,589	-	-	-	190,339
_	2,137,413	-		-	-	2,137,413
-	2,137,612	1,185,906	178,265	838,361	1,454,285	15,334,614
	(1,589,693)	(1,185,713)	93,689	(67,604)	(354,850)	(2,420,912)
_				_		
	(011 515)	(60.934)	(EE 111)	(100 E07)	(427 500)	(9.247.620)
	(211,515) 1,138,015	(60,834) 5,031,135	(55,111)	(189,507) 317,500	(437,500) 735,528	(8,247,629) 9,531,032
	28,800	3,031,133	_	317,300	733,320	28,800
-	20,000					20,000
_	955,300	4,970,301	(55,111)	127,993	298,028	1,312,203
	(634,393)	3,784,588	38,578	60,389	(56,822)	(1,108,709)
_	903,068 *	(3,784,588)	862,081	464,551	822,789	5,402,038
\$_	268,675	\$\$	900,659 \$	524,940	5 765,967	\$ 4,293,329

RECONCILIATION OF THE GOVERNMENTAL FUNDS STATEMENT OF REVENUES, EXPENDITURES AND CHANGES IN FUND BALANCES TO THE STATEMENT OF ACTIVITIES YEAR ENDED DECEMBER 31, 2022

NET CHANGE IN FUND BALANCES - TOTAL GOVERNMENTAL FUNDS	\$	(1,108,709)
Governmental Funds report capital outlays as expenditures. However, in the statement of activities, the cost of those assets is allocated over their estimated useful lives and reported as depreciation expense. This is the amount by which depreciation (\$2,529,561) exceeds capital outlays		(496,991)
(\$2,032,570) in the current period.		(490,991)
The net effect of various miscellaneous transactions involving capital assets (i.e. sales and disposals) is to decrease net assets.		(19,783)
Revenues in the statement of activities that do not provide current resources are not recorded as revenues in the funds.		(2,191)
The issuance of long-term debt (e.g., bonds, note, leases) provides current financial resources to Governmental Funds, while the repayment of the principal of long-term debt consumes the current financial resources of Governmental Funds. Neither transaction, however, has any effect on net position. Also, Governmental Funds report the effect of issuance costs, premiums, discounts and similar items when debt is first issued, whereas these amounts are deferred and amortized in the statement of activities. This amount is the net effect of these differences in the treatment of long-term debt and related items. Principal repayments		1,931,923
Under the modified accrual basis of accounting used in the Governmental Funds, expenditures are not recognized for transactions that are not normally paid with expendable available financial resources. In the statement of activities, however, which is presented on the accrual basis, expenses and liabilities are reported regardless of when financial resources are available. In addition, interest on long-term debt is not recognized under the modified accrual basis of accounting until due rather than as it accrues. This adjustment combines the net changes of these balances.		
Compensated absences		6,730
OPEB expense		(262,628)
Pension expense		(18,635)
Accrued interest on bonds	_	483
CHANGE IN NET POSITION OF GOVERNMENTAL ACTIVITIES	\$	30,199

STATEMENT OF NET POSITION PROPRIETARY FUNDS DECEMBER 31, 2022

	_	Sewer Fund	_	Sewer Capital Fund	_	Total Proprietary Funds
ASSETS Cash and cash equivalents Accounts receivable Prepaid expenses Capital assets Accumulated depreciation	\$	2,782,513 774,214 6,109 36,372 (36,372)	\$	2,308,595 - - 823,864 (154,471)	\$	5,091,108 774,214 6,109 860,236 (190,843)
TOTAL ASSETS	\$_	3,562,836	\$_	2,977,988	\$_	6,540,824
LIABILITIES						
CURRENT LIABILITIES Accounts payable and accrued						
expenses	\$	57,915	\$	52,734	\$	110,649
Due to other governments		122,735		-		122,735
Current portion of note payable TOTAL CURRENT LIABILITIES	_	135,000 315,650	-	52,734	_	135,000 368,384
TOTAL CORRENT LIABILITIES		313,030		52,734		300,304
NONCURRENT LIABILITIES						
Long-term note payable	_	1,440,000	_	-		1,440,000
TOTAL LIABILITIES	_	1,755,650	_	52,734	_	1,808,384
NET POSITION						
Net investment in capital assets		(1,575,000)		669,393		(905,607)
Unrestricted	_	3,382,186	_	2,255,861	_	5,638,047
TOTAL NET POSITION	_	1,807,186	_	2,925,254	_	4,732,440
TOTAL LIABILITIES AND NET POSITION	\$_	3,562,836	\$_	2,977,988	\$_	6,540,824

STATEMENT OF REVENUES, EXPENSES AND CHANGES IN NET POSITION PROPRIETARY FUNDS
YEAR ENDED DECEMBER 31, 2022

	Sewer Fund	-	Sewer Capital Fund	_	Total Proprietary Funds
OPERATING REVENUES Sewer rents Connection fees Operating grants and contributions TOTAL OPERATING REVENUES	\$ 5,481,779 - 150,554 5,632,333	\$	4,616 - 4,616	\$	5,481,779 4,616 150,554 5,636,949
OPERATING EXPENSES Sewage disposal Administration TOTAL OPERATING EXPENSES	3,799,062 136,213 3,935,275	-	412,570 55,640 468,210	<u>-</u>	4,211,632 191,853 4,403,485
OPERATING INCOME (LOSS) BEFORE DEPRECIATION DEPRECIATION	1,697,058		(463,594) 20,596		1,233,464 20,596
OPERATING INCOME (LOSS)	1,697,058	-	(484,190)	-	1,212,868
NONOPERATING REVENUES (EXPENSES) Investment income Interest expense TOTAL NONOPERATING	56,148 (19,424)	_	11,623 <u>-</u>	_	67,771 (19,424)
REVENUES (EXPENSES)	36,724	_	11,623	_	48,347
OTHER FINANCING SOURCES (USES) Operating transfers out Operating transfers in	(1,307,403)	_	(176,000) 200,000	_	(1,483,403) 200,000
TOTAL OTHER FINANCING SOURCES (USES)	(1,307,403)	_	24,000	_	(1,283,403)
CHANGE IN NET POSITION	426,379	_	(448,567)	_	(22,188)
NET POSITION AT BEGINNING OF YEAR	1,380,807	_	3,373,821	_	4,754,628
NET POSITION AT END OF YEAR	\$ 1,807,186	\$_	2,925,254	\$_	4,732,440

STATEMENT OF CASH FLOWS PROPRIETARY FUNDS YEAR ENDED DECEMBER 31, 2022

	-	Sewer Fund	_	Sewer Capital Fund	_	Total Proprietary Funds
CASH FLOWS FROM OPERATING ACTIVITIES Receipts from customers Payments to suppliers and others NET CASH PROVIDED (USED) BY OPERATING ACTIVITIES	\$	5,447,877 (3,764,705) 1,683,172	\$	93,866 (431,110) (337,244)	\$	5,541,743 (4,195,815) 1,345,928
CASH FLOWS FROM NONCAPITAL FINANCING ACTIVITIES Transfers (to)/from other funds		(1,307,403)		24,000		(1,283,403)
CASH FLOWS FROM CAPITAL AND RELATED FINANCING ACTIVITIES Principal paid on note payable Interest paid on note payable NET CASH USED BY CAPITAL AND RELATED FINANCING ACTIVITIES	-	(133,000) (19,424) (152,424)	-	- - -	<u>-</u>	(133,000) (19,424) (152,424)
CASH FLOWS FROM INVESTING ACTIVITIES Investment income	-	56,148	_	11,623	_	67,771
NET INCREASE(DECREASE) IN CASH AND CASH EQUIVALENTS		279,493		(301,621)		(22,128)
CASH AND CASH EQUIVALENTS AT BEGINNING OF YEAR	-	2,503,020	_	2,610,216	_	5,113,236
CASH AND CASH EQUIVALENTS AT END OF YEAR	\$:	2,782,513	\$_	2,308,595	\$ <u>_</u>	5,091,108
RECONCILIATION OF OPERATING INCOME (LOSS) TO NET CASH PROVIDED (USED) BY OPERATING ACTIVITIES						
Operating income (loss) Adjustments to reconcile operating income (loss) to net cash provided (used) by operating activities	\$	1,697,058	\$	(484,190)	\$	1,212,868
Depreciation Change in assets and liabilities		-		20,596		20,596
Accounts receivable Due from other government Due to other governments Prepaid expenses Accounts payable and accrued expenses		(184,456) 12,725 106,103 (3,362) 55,104	_	89,250 - - - 37,100	_	(95,206) 12,725 106,103 (3,362) 92,204
NET CASH PROVIDED (USED) BY OPERATING ACTIVITIES	\$	1,683,172	\$_	(337,244)	\$ <u>_</u>	1,345,928

STATEMENT OF FIDUCIARY NET POSITION FIDUCIARY FUNDS DECEMBER 31, 2022

	Pension Custodial Trust Funds Funds				_	Total Fiduciary Funds
ASSETS						
Cash and cash equivalents Investments	\$	762,657	\$	2,112,419	\$	2,875,076
Government securities		1,267,015		-		1,267,015
Corporate bonds		669,556		-		669,556
Equity mutual funds		1,820,284		-		1,820,284
Common stocks		15,646,408		-		15,646,408
Prepaid expenses	_	82,843	_		_	82,843
TOTAL ASSETS	\$_	20,248,763	\$_	2,112,419	\$_	22,361,182
LIABILITIES						
Accounts payable and accrued expenses	\$	-	\$	36,442	\$	36,442
NET POSITION						
Restricted for pensions		20,248,763		_		20,248,763
Restricted for developers	_	<u> </u>	_	2,075,977	_	2,075,977
TOTAL LIABILITIES AND						
NET POSITION	\$_	20,248,763	\$_	2,112,419	\$_	22,361,182

STATEMENT OF CHANGES IN FIDUCIARY NET POSITION FIDUCIARY FUNDS
YEAR ENDED DECEMBER 31, 2022

	_	Pension Trust Funds	_	Custodial Funds	-	Total Fiduciary Funds
ADDITIONS						
Contributions	\$	1,033,323	\$	-	\$	1,033,323
Investment gain		(3,686,826)		-		(3,686,826)
Payment from other government		5,100		-		5,100
Payments from developers		_		188,691	_	188,691
TOTAL ADDITIONS		(2,648,403)		188,691		(2,459,712)
DEDUCTIONS						
Benefit payments to retired plan participants		994,208		-		994,208
Administrative		12,960		-		12,960
Payments to developers			_	641,567	_	641,567
TOTAL DEDUCTIONS	_	1,007,168	_	641,567	_	1,648,735
CHANGE IN NET POSITION		(3,655,571)		(452,876)		(4,108,447)
NET POSITION AT BEGINNING OF YEAR		23,904,334	_	2,528,853	_	26,433,187
NET POSITION AT END OF YEAR	\$_	20,248,763	\$_	2,075,977	\$_	22,324,740

NOTES TO THE BASIC FINANCIAL STATEMENTS DECEMBER 31, 2022

NOTE A - SUMMARY OF SIGNIFICANT ACCOUNTING POLICIES

Scope of Reporting Entity

Towamencin Township (the "Township") was created in 1728 and operates under the Second Class Township Code as prescribed by the Commonwealth of Pennsylvania. The Township's major services include safety, health and welfare, fire protection, parks and recreation and general administration.

For financial reporting purposes, Towamencin Township's primary government includes all departments and agencies, bureaus, boards, commissions and certain authorities that make up the Township's legal entity. The Township's reporting entity also is comprised of its component units, which are legally separate organizations for which the Township's elected officials are financially accountable.

Financial accountability is defined in GASB Statement No. 61, *The Financial Reporting Entity: Omnibus, an amendment of GASB Statements No. 14 and No. 34.* The Township is financially accountable for legally separate organizations if it appoints a voting majority of the organization's board and (1) it is able to impose its will on that organization; or (2) there is a potential for the organization to provide specific financial benefits to, or impose specific financial burdens on, the Township. The Township also may be financially accountable if an organization is fiscally dependent on the Township regardless of whether the organization has a separately elected governing board, a governing board appointed by a higher level of government or a jointly appointed board. Blended and Fiduciary component units are legally separate entities; however, they place a financial burden on the Township and the Township can impose its will on them. Thus, blended and fiduciary component units are appropriately presented as funds of the primary government. Discretely presented component units are reported in a separate column in the government-wide financial statements to emphasize that it is legally separate from the government.

Blended Component Units

Some component units, despite being legally separate from the primary government (Township), are intertwined with the primary government and are reported as part of the primary government. Township has two blended component units.

The Towamencin Township Infrastructure Authority (the "Infrastructure Authority") is considered a component unit of the Township. The Infrastructure Authority is a public corporation incorporated on January 9, 1997 by Towamencin Township under the authority of the Municipal Authorities Act of 1945. The Infrastructure Authority is a financing authority for the purpose of undertaking certain projects specified from time to time by resolution or ordinance of the Township's governing body. The Township provides, at a nominal charge, office space and personnel for use by the Infrastructure Authority.

During 2022, the Towamencin Township Board of Supervisors unanimously voted to authorize the Township Solicitor to facilitate the transfer of the Authority's assets and liabilities to the Township and then subsequently facilitate the termination of the Authority. In November 2022, the Authority Board of Directors met and authorized the transfer of the Authority's assets and liabilities to the Township and to terminate the Authority. Authority bank accounts were closed in December 2022 with remaining balances transferred to the Towamencin Township Debt Service Fund. Additionally, the Towamencin Township assumed Authority debt with the passage of Ordinance 22-07 in December 2022.

NOTES TO THE BASIC FINANCIAL STATEMENTS DECEMBER 31, 2022

NOTE A - SUMMARY OF SIGNIFICANT ACCOUNTING POLICIES (Continued)

The Towamencin Authority ("TTA") is considered a component unit of the Township. The Towamencin Authority is a public corporation incorporated on March 3, 1998 by Towamencin Township under the authority of the Municipal Authorities Act of 1945. The Towamencin Authority is organized for the purpose of undertaking certain projects, associated with land owned or leased by Towamencin Township, which have been specified from time to time by resolution or ordinance of the Township's governing body. The Township provides, at a nominal charge, office space and personnel for use by the Towamencin Authority.

Fiduciary Component Units

- The Police Pension Plan is a single employer defined benefit pension plan that provides pensions for all regular, full-time sworn police officers. Although the plan is a separate legal entity it is reported as if it is part of the government as it is governed by a board of trustees comprised of members appointed by the Township Supervisors and the Township is responsible for funding the plan. The plan is reported as a fiduciary fund and does not issue separate financial statements.
- The Non-Uniformed Employees' Pension Plan is a single employer defined benefit pension plan that provides pensions for all non-uniformed employees of the Township. Although the plan is a separate legal entity it is reported as if it is part of the government as it is governed by a board of trustees comprised of members appointed by the Township Supervisors and the Township is responsible for funding the plan. The plan is reported as a fiduciary fund and does not issue separate financial statements.

Discretely Presented Component Unit

In conformity with GAAP, the Towamencin Municipal Authority has been included in the reporting entity as a discretely presented component unit in a separate column in the financial statements to emphasize that it is legally separate from the Township. The Authority owns and operates the sewage treatment plant located on Kriebel Road and owns the sewer system in Towamencin Township, which is leased back to the Township for operation and maintenance. The Authority reports on the accrual basis of accounting. Under this basis of accounting, revenues are recorded when earned and expenses are recorded when the liability is incurred, regardless of the timing of the related cash flows.

Complete financial statements for the individual component units may be obtained at the Township's administrative offices.

Government-Wide and Fund Financial Statements

Government-Wide

The statement of net position and the statement of activities display information about the Township as a whole. These statements distinguish between activities that are governmental and those that are considered business-type. These statements excluded fiduciary activities such as pension and custodial funds.

NOTES TO THE BASIC FINANCIAL STATEMENTS DECEMBER 31, 2022

NOTE A - SUMMARY OF SIGNIFICANT ACCOUNTING POLICIES (Continued)

The government-wide financial statements are prepared using the economic resources measurement focus and the accrual basis of accounting as further defined under proprietary funds below. This is the same approach used in the preparation of the proprietary fund and fiduciary fund financial statements. Therefore, governmental fund financial statements included reconciliation with brief explanations to better identify the relationship between the government-wide statements and the statements of governmental funds.

The government-wide statement of activities presents a comparison between expenses and program revenues for each different identifiable activity of the business-type activities of the Township and for each governmental program. Expenses are those that are specifically associated with a service or program and therefore are clearly identifiable to a particular function. Program revenues include charges paid by the recipients of the goods or services offered by the programs and grants and contributions that are restricted to meeting the operational or capital requirements of a particular function. Revenues which are not classified as program revenues are presented as general revenues. The comparison of program revenues and expenses identifies the extent to which each function is self-financing or draws from the general revenues of the Township.

Internal activity is limited to interfund transfers, which are eliminated to avoid "doubling up" revenues and expenses. Net position is reported as restricted when constraints placed on net position use are either externally imposed by creditors (such as through debt covenants), grantors, contributors, or laws or regulations of other governments or imposed by law through constitutional provisions or enabling legislations. The net position restricted for other purposes result from the sewer capital projects fund and the restrictions on their net position use.

Fund Financial Statements

Fund Financial Statements report detailed information about the Township. The focus of governmental and enterprise fund financial statements is on major funds. Each major fund is presented in a separate column. The major governmental funds are each presented in a single column on the governmental fund financial statements. Fiduciary fund financial statements are presented by fund type. All governmental funds are accounted for using the modified accrual basis of accounting and the current financial resources measurement focus. Under this basis, revenues are recognized in the accounting period in which they become measurable and available. For this purpose, the government considers revenues to be available if they are collected within 30 days of the end of the current fiscal period. Expenditures are recognized in the accounting period in which the fund liability is incurred, if measurable. Major governmental funds of the Township include the general fund, the traffic impact fund, the Infrastructure Authority fund, the debt service fund, and Fischer's Park Fund. All other governmental funds are grouped together and presented in a separate column as nonmajor governmental funds. They include the highway aid fund, parks and recreation fund, fire fund, street light fund, park capital fund, public arts fund, pool fund, general capital fund, and Towamencin Authority fund.

The Township reports the following major governmental funds:

• The *General Fund* is the government's primary operating fund. It accounts for all financial resources of the general government, except those required to be accounted for in another fund.

NOTES TO THE BASIC FINANCIAL STATEMENTS DECEMBER 31, 2022

NOTE A - SUMMARY OF SIGNIFICANT ACCOUNTING POLICIES (Continued)

- The Traffic Impact Fund is a capital projects fund maintained to account for the accumulation of resources for acquisition of fixed assets.
- The Debt Service Fund accounts for proceeds of special revenue sources that are restricted to the repayment of debt.
- The Infrastructure Authority Fund accounts for proceeds of special revenue sources that are restricted to expenditures for construction of infrastructure capital assets.
- The Fischer's Park Fund accounts for proceeds of special revenue sources that are restricted to capital projects.
- The General Capital and Park Capital Funds provide funding for major capital expenditures of the Township.

The Township reports the following proprietary funds:

- The Sewer Fund is used to account for operations that are financed and operated in a manner similar to private business enterprises where the intent of the governing body is that the costs (expenses, including depreciation) of providing goods or services to the general public on a continuing basis be financed or recovered primarily through user charges. The Sewer Fund accounts for the Township's sewer system. The Sewer Capital Fund accounts for accumulation of resources to pay for capital improvements for the sewer operations.
- The Township, specifically its Sewer Fund, leases the sewage collection system, located within its geographic boundaries, from the Towamencin Municipal Authority (TMA). The Sewer Fund operates the sewer system and charges the owners of each property connected to the sewer system rents which shall be sufficient to pay (1) TMA service charges and operating expenses under the service agreement and (2) Sewer Fund operating expenses. TMA has agreed, pursuant to the service agreement, to treat and dispose of the sewage received from the sewage collection system.

Additionally, the government reports the following fiduciary fund types:

- The Pension Trust Funds account for the activities of the Police and Non-Uniformed Pension plans, which accumulate resources for pension benefit payments to qualified employees.
- The Custodial Fund accounts for monies held by the Township on a purely custodial basis.

NOTES TO THE BASIC FINANCIAL STATEMENTS DECEMBER 31, 2022

NOTE A - SUMMARY OF SIGNIFICANT ACCOUNTING POLICIES (Continued)

In applying the "susceptible to accrual concept" under the modified accrual basis, revenues are considered to be available when they are collectible within the current period or soon enough thereafter to pay liabilities of the current period. For this purpose, the government considers property and earned income tax revenue to be available if collected within 30 days of the end of the fiscal period. Revenues for state and federally funded projects are recognized at the time all eligibility requirements have been satisfied. Eligibility requirements include timing requirements, which specify the year when the resources are required to be used or the year when use is first permitted; matching requirements, in which the Township must provide local resources to be used for a specified purpose; and expenditure requirements, in which the resources are provided to the Township on a reimbursement basis.

Revenue Recognition

Property tax and earned income tax receivables collected after 30 days from year end, though measurable, are not available soon enough in the subsequent year to finance current period obligations. Therefore, property and earned income tax receivables are recorded and deferred until they become available.

Other revenues, including certain other charges for services and miscellaneous revenues are recorded as revenue when received in cash because they generally are not measurable until actually received.

Expenditure Recognition

The Measurement focus of governmental fund accounting is on decreases in net financial resources (expenditures) rather than expenses. Most expenditures are measurable and are recorded when the related fund liability is incurred. However, principal and interest on general long-term debt which has not matured are recognized when paid. Further, as provided in GASB Interpretation No. 6 "Recognition and Measurement of Certain Liabilities and Expenditures in Governmental Fund Financial Statements," certain governmental fund liabilities and expenditures, such as for compensated absences, are recognized to the extent the liabilities mature (come due for payment) each period. Allocations of costs, such as depreciation and amortization, are not recognized in the governmental funds.

Proprietary Funds

Proprietary funds are accounted for using the accrual basis of accounting. These funds account for operations that are financed primarily by user charges. The economic resource focus concern determining costs as a means of maintaining the capital investment and management control. Revenues are recognized when they are earned, and expenses are recognized when they are incurred.

NOTES TO THE BASIC FINANCIAL STATEMENTS DECEMBER 31, 2022

NOTE A - SUMMARY OF SIGNIFICANT ACCOUNTING POLICIES (Continued)

Allocations of certain costs, such as depreciation, are recorded in proprietary funds. The Township's only proprietary funds are enterprise funds. These funds distinguish operating revenues and expenses from non-operating items. Operating revenues and expenses generally result from providing services and producing and delivering goods in connection with the proprietary fund's principal ongoing operations. The principal operating revenues of the Township's enterprise funds are sewer fees. Operating expenses for the Township's enterprise funds include sewer disposal, supplies and administration costs. All revenues or expenses not meeting this definition are reported as non-operating revenues and expenses.

As a general rule the effect of interfund activity has been eliminated from the government-wide financial statements. Exceptions to this general rule are payments-in-lieu of taxes and other charges between the government's sewer function and various other functions of the government. Elimination of these charges would distort the direct costs and program revenues reported for the various functions concerned. When both restricted and unrestricted resources are available for use, it is the government's policy to use restricted resources first, then unrestricted resources as they are needed.

Assets, Liabilities and Net Position or Fund Balance

Deposits and Investments

The Township's cash and cash equivalents are considered to be cash on hand, demand deposits, and short-term investments with original maturities of three months or less from the date of acquisition.

With the exception of Pension Trust Funds, statutes authorize the Township to invest in: 1) obligations, participations and other instruments of any Federal agency, 2) repurchase agreements with respect to U.S. Treasury bills or obligations, 3) negotiable certificates of deposit, 4) bankers' acceptances, 5) commercial paper, 6) shares of an investment company registered under the Investment Company Act of 1940 whose shares are registered under the Securities Act of 1933, and 7) certificates of deposit of banks, savings and loans, and savings banks both within and outside the Commonwealth of Pennsylvania, provided such amounts are insured by the Federal Deposit Insurance Corporation (FDIC) or other like insurance, and that deposits in excess of such insurance are collateralized by the depository under PA Act 72. Under Act No. 72, enacted by the General Assembly of the Commonwealth of Pennsylvania, the funds deposited with the various banks are permitted to be secured on a pooled basis with all other public funds which the banking institution has on deposit. These may be bonds of the United States, any state of the United States, or bonds of any political subdivision of Pennsylvania or the general state authority or their authorities created by the General Assembly of the Commonwealth of Pennsylvania or insured with the Federal Deposit Insurance Corporation. The market value of such bonds pledged must equal 120% of the funds deposited. The security pledged by the various depositories utilized during the year and at December 31, 2022, was in excess of the minimum requirements just described.

NOTES TO THE BASIC FINANCIAL STATEMENTS DECEMBER 31, 2022

NOTE A - SUMMARY OF SIGNIFICANT ACCOUNTING POLICIES (Continued)

The Township has adopted GASB Statements No. 31, Accounting and Financial Reporting for Certain Investments and for External Investment Pools, No. 72, Fair Value Measurement and Application and No. 79 Certain External Investment Pools and Pool Participants. In accordance with these Statements, investments in marketable securities with readily determinable fair value and all investments in debt securities are reported at their fair values. Investments in qualifying external investment pools are reported at amortized cost basis.

The law provides that the government's Pension Trust Funds may invest in any form or type of investment, financial instrument, or financial transaction if determined by the government to be prudent. Investments for the Township, as well as for its component units, are reported at fair value. The Investment Pool operates in accordance with appropriate state laws and regulations. The reported value of the pool is the same as the fair value of the pool shares.

Receivables and Payables

Activity between funds that are representative of lending/borrowing arrangements outstanding at the end of the fiscal year are referred to as either "due to/from other funds" (i.e., the current portion of interfund loans) or "advances to/from other funds" (i.e., the noncurrent portion on interfund loans). Any residual balances outstanding between the governmental activities and business-type activities are reported in the entity-wide financial statements as "internal balances."

Advances between funds, as reported in the fund financial statements, are offset by a fund balance reserve account in applicable governmental funds to indicate that they are not available for appropriation and are not expendable available financial resources.

All property tax receivables are shown net of an allowance for uncollectibles. At December 31, 2022, all tax receivables were deemed to be fully collectible. There is no tax receivable allowance due to the materiality of the outstanding receivables and the ability of the Township to lien property for unpaid taxes.

Property taxes are levied as of January 1 on property values assessed as of the same date. Taxes are billed March 1 and payable under the following terms: a 2% discount March 1 through April 30; face amount May 1 through June 30; and a 10% penalty after July 1. Any unpaid bills at December 31 are subject to lien, and penalties and interest are assessed.

For 2022, tax was levied on the assessed value of real estate at a total of 4.5580 mills.

Other taxes levied in 2022 were real estate transfer taxes, earned income tax, and local service tax.

NOTES TO THE BASIC FINANCIAL STATEMENTS DECEMBER 31, 2022

NOTE A - SUMMARY OF SIGNIFICANT ACCOUNTING POLICIES (Continued)

Capital Assets

Capital assets, which include property, land and equipment, are reported in the applicable governmental or business-type activities columns in the entity-wide financial statements as well as in the proprietary fund financial statements. Capital assets are defined by the Township as assets with an initial, individual cost of more than \$5,000 and an estimated useful life in excess of one year. Such assets are recorded at historical cost if purchased or constructed. Donated capital assets are recorded at estimated fair value at the date of donation.

The costs of normal maintenance and repairs that do not add to the value of the asset or materially extend assets' lives are not capitalized.

Major outlays for capital assets and improvements are capitalized as projects are constructed, inclusive of ancillary costs.

Property, plant and equipment of the Township are depreciated using the straight-line method over the following estimated useful lives:

	<u>Years</u>
Land improvements	10-45
Building and improvement	10-50
Machinery and equipment	5-15
Vehicles	5-10
Infrastructure	10-100

Compensated Absences

It is the Township's policy to permit certain employees to accumulate earned but unused vacation and comp time. The accumulation is subject to terms discussed in the collective bargaining agreements. Vacation and compensatory time is accrued when earned.

Long-Term Obligations

In the government-wide financial statements and proprietary fund financial statements, long-term debt and other long-term obligations are reported as liabilities. If bond premiums or discounts exist, they are deferred and amortized over the life of the bonds using the straight-line method. Bonds payable are reported net of any applicable bond premium or discount. Issuance costs are expensed as incurred.

In the fund financial statements, governmental fund types recognize bond premiums and discounts, as well as bond issuance costs, during the current period. The face amount of debt issued is reported as other financing sources. Any premiums received on debt issuances are reported as other financing sources while discounts on debt issuance are reported as other financing uses. Issuance costs, whether or not withheld from the actual debt proceeds received, are reported as debt service expenditures.

NOTES TO THE BASIC FINANCIAL STATEMENTS DECEMBER 31, 2022

NOTE A - SUMMARY OF SIGNIFICANT ACCOUNTING POLICIES (Continued)

Net Position and Fund Balance

In the government-wide and proprietary fund financial statements, net position is classified in the following categories:

Net Investment in Capital Assets - This category groups all capital assets, including infrastructure, into one component of Net Position. Accumulated depreciation and the outstanding balances of debt that are attributable to the acquisition, construction or improvement of these assets reduce the balance of this category.

Restricted Net Position - This category presents external restrictions imposed by creditors, grantors, contributors or laws or regulations of other governments and restrictions imposed by law through constitutional provisions or enabling legislation.

Unrestricted Net Position - This category represents net position of the entity, not restricted for any project or other purpose.

Governmental funds report fund balance in classifications based primarily on the extent to which the Township is bound to honor constraints on the specific purposes for which amounts in the funds can be spent. Fund balance for governmental funds can consist of the following:

Nonspendable Fund Balance - includes amounts that are (a) not in spendable form, or (b) legally or contractually required to be maintained intact. The "not in spendable form" criterion includes items that are not expected to be converted to cash, for example: inventories, prepaid amounts, and long-term notes receivable.

Restricted Fund Balance - includes amounts that are restricted for specific purposes stipulated by external resources providers, constitutionally or through enabling legislation. Restrictions may effectively be changed or lifted only with the consent of resource providers.

Committed Fund Balance - includes amounts that can only be used for the specific purposes determined by a formal action of the Township's highest level of decision making authority, the Board of Supervisors. Commitments may be changed or lifted only by the Township taking the same formal action that imposed the constraint originally (for example: resolution and ordinance).

Assigned Fund Balance - includes amounts intended to be used by the Township for specific purposes but do not meet the criteria to be classified as committed. The governing body, the Board of Supervisors, has by resolution authorized the Township Manager or Finance Director to assign fund balance. The Board may also assign fund balance as it does when appropriating fund balance to cover a gap between estimated revenue and appropriations in the subsequent year's appropriated budget. Unlike commitments, assignments generally only exist temporarily. In other words, an additional action does not normally have to be taken for the removal of an assignment. Conversely, as discussed above, an additional action is essential to either remove or revise a commitment.

NOTES TO THE BASIC FINANCIAL STATEMENTS DECEMBER 31, 2022

NOTE A - SUMMARY OF SIGNIFICANT ACCOUNTING POLICIES (Continued)

Unassigned Fund Balance - this residual classification is used for all negative fund balances in Special Revenue, Capital Projects, and Debt Service funds; or any residual amounts in the General Fund.

In circumstances when an expenditure is made for a purpose for which amounts are available in multiple fund balance classifications, fund balance is depleted in the order of restricted, committed, assigned, and unassigned. In all cases, encumbrance amounts have been assigned for specific purposes for which resources already have been allocated.

Deferred Outflows/Inflows of Resources

In addition to assets, the statement of net position will sometimes report a separate section for deferred outflows of resources. This separate financial statement element, deferred outflows of resources, represents a consumption of net position that applies to a future period(s) and so will not be recognized as an outflow of resources (expense/expenditure) until then. The Township has two item that qualifies for reporting in this category. The deferred outflows relate to pension and OPEB activity.

In addition to liabilities, the statement of net position will sometimes report a separate section for deferred inflows of resources. This separate financial statement element, deferred inflows of resources, represents an acquisition of net position that applies to a future period(s) and so will not be recognized as an inflow of resources (revenue) until that time. The Township has three items that qualify for reporting in this category. The deferred inflows relates to pension activity, OPEB activity and unavailable revenues.

Use of Estimates in the Preparation of Financial Statements

The preparation of financial statements in conformity with U.S. generally accepted accounting principles requires management to make estimates and assumptions that affect certain reported amounts and disclosures. Accordingly, actual results could differ from those estimates.

Component Unit - Towamencin Municipal Authority

Summary of Significant Accounting Policies

Basis of Accounting

The financial statements have been prepared on the accrual basis of accounting, whereby revenues are recognized when earned and expenses when incurred.

NOTES TO THE BASIC FINANCIAL STATEMENTS DECEMBER 31, 2022

NOTE A - SUMMARY OF SIGNIFICANT ACCOUNTING POLICIES (Continued)

Proprietary Funds distinguish operating revenues and expenses from nonoperating items. Operating revenues and expenses generally result from providing services and delivering goods in connection with a Proprietary Fund's obligations. The principal operating revenues of the Authority are sewer service and tapping fees. Operating expenses include cost of sales and services, administrative expenses and depreciation on capital assets. All revenues and expenses not meeting this definition are reported as nonoperating revenues and expenses.

Cash and Cash Equivalents

For purposes of reporting cash flows, all highly liquid investments with original maturities of three months or less are considered cash equivalents.

Property, Plant and Equipment

The Authority defines property, plant and equipment as assets with an initial individual or project cost equal to or greater than \$2,000 that have an estimated useful life in excess of one year.

Property, plant and equipment are stated at cost. A provision for the depreciation of fixed assets has been recorded effective in the year 1975.

The Authority is depreciating plant assets over a period of 20 to 40 years and equipment over periods of five to ten years.

Expenditures for maintenance, repairs and minor replacements are expensed as incurred.

Use of Estimates

The preparation of financial statements in conformity with accounting principles generally accepted in the United States of America requires management to make estimates and assumptions that affect certain reported amounts and disclosures. Accordingly, actual results could differ from those estimates.

NOTE B - STEWARDSHIP, COMPLIANCE AND ACCOUNTABILITY

Budgetary Information

Annual budgets are adopted on a modified accrual basis of accounting for all Township funds, which is consistent with generally accepted accounting principles. All annual appropriations lapse at fiscal year-end.

The Board of Township Supervisors each year, at least 30 days prior to adoption of the annual budget, begins preparation of a proposed budget for all funds for the fiscal year, which commences on the first day of January of each year, and by resolution appropriates, out of the revenues available for the year, the specific sums required as shown by the budget as finally adopted. The total appropriation shall not exceed the revenues estimated as available for the fiscal year.

NOTES TO THE BASIC FINANCIAL STATEMENTS DECEMBER 31, 2022

NOTE B - STEWARDSHIP, COMPLIANCE AND ACCOUNTABILITY (Continued)

Upon preparation of proposed budget, the Supervisors give public notice by advertisement in at least one newspaper of general circulation in the Township that the proposed budget will be available for public inspection. After the budget has been available for public inspection for 20 days, the Supervisors adopt the budget not later than the 31st day of December.

The Supervisors may at any time by resolution make supplemental appropriations for any lawful purposes from any funds on hand or estimated to be received within the fiscal year and not otherwise appropriated, including the proceeds of any borrowing authorized by law.

Budgeted amounts are reported as originally adopted. Unexpended budget amounts lapse at the end of the year. The Supervisors may take specific action to reserve or designate fund equity.

During the month of January, following any municipal election, the Supervisors may amend the budget and levy and tax rate to conform to its amended budget. Any amended budget must be adopted by the Township Supervisors on or before the 15th day of February.

Encumbrance accounting is employed in governmental funds. Encumbrances (e.g., purchase orders) outstanding at year end lapse.

Excess of Expenditures over Appropriations

For the year ended December 31, 2022, expenditures exceeded appropriations in the General Government, Public Safety and Highways category in the general fund by \$130,836. These were funded by larger than expected revenues and accumulated fund balance.

NOTE C - DEPOSITS AND INVESTMENTS

Custodial Credit Risk - Deposits: In the case of deposits, this is the risk that in the event of a bank failure, the government's deposits may not be returned to it. The government's policy is to require their banking institution to provide a letter stating that they follow the Commonwealth of Pennsylvania Act 72, where all funds in excess of federal depository insurance limits held by the bank are collateralized in public funds secured on a pooled basis. At December 31, 2022, the carrying amount of the Township's deposits was \$14,152,335 and the bank balance was \$14,418,408. Of the bank balance, \$1,121,261 was covered by federal depository insurance, \$6,560,179 was exposed to custodial credit risk because it was uninsured and the collateral held by the depository's agent was not in the Township's name, and \$6,736,968 is held in state investment pools, which are uncollateralized and uninsured.

NOTES TO THE BASIC FINANCIAL STATEMENTS DECEMBER 31, 2022

NOTE C - DEPOSITS AND INVESTMENTS (Continued)

Custodial Credit Risk - Investments: For an investment, this is the risk that, in the event of a failure of the counterparty, the government will not be able to recover the value of its investments or collateral securities that are in possession of an outside party. The risks of default are eliminated due to the constraints imposed upon allowable investment instruments by the Township's investment policy and through state limitations.

As of December 31, 2022, the Township had the following investments and maturities:

	Investment Maturities							
	_			Less Than		1 to 5		6 to 10
Investment Type		Fair Value		1 Year	_	Years	_	Years
FIDUCIARY FUNDS								
Government securities	\$	1,267,016	\$	6,420	\$	147,967	\$	1,112,629
Corporate bonds		669,556		7,448		-		662,108
Equity mutual funds		1,820,284		-		-		-
Common stocks	_	15,646,408					_	
TOTAL FIDUCIARY								
FUNDS	\$_	19,403,264	\$_	13,868	\$_	147,967	\$_	1,774,737

Interest Rate Risk - This is the risk that changes in interest rates will adversely affect the fair market value of an investment. The Township adopted an investment policy that limits investment maturities as a means of managing its exposure to fair value losses arising from increasing interest rates.

Credit Risk - This is the risk that an issuer or other counterparty to an investment will not fulfill its obligations. State law limits the investment of governmental funds as described in Note A. The government has a formal investment policy for credit risk. A portion of the Township's cash and cash equivalents is in the PLGIT program, of which are funds similar to mutual funds. GASB Statement No. 3, Paragraph 69, provides that certain types of cash and investments, such as cash investments in a State Treasurer's investment pool or mutual fund, cannot be assigned a credit risk category because the government does not own specific securities. Therefore, the PLGIT cash investments included in these statements will not be assigned a credit risk category. The Township's cash and cash equivalents held in PLGIT as of December 31, 2022 was \$6,736,968. These assets maintain a stable net asset value of \$1 per share. All investments are monitored weekly by Standard & Poor's and are subject to an independent audit on an annual basis.

Fair Value Measurement

The Township categorizes its fair value measurements within the fair value hierarchy established by generally accepted accounting principles. The hierarchy is based on the valuation inputs used to measure the fair value of the asset. Level 1 inputs are quoted prices in active markets for identical assets; Level 2 inputs are significant other observable inputs; Level 3 inputs are those that lack significant observable inputs. At December 31, 2022, the Township had \$17,466,692 of Level 1 investments in equity mutual funds and common stock; and \$1,936,572 of Level 2 investments in government securities and corporate bonds.

NOTES TO THE BASIC FINANCIAL STATEMENTS DECEMBER 31, 2022

NOTE C - DEPOSITS AND INVESTMENTS (Continued)

Concentration of Credit Risk - This is the risk of loss attributed to the magnitude of a government's investment in a single issuer. There were no investments greater than 5% in any one single issuer that would be considered a concentration of credit risk for the government.

Component Unit - Towamencin Municipal Authority

Cash and cash equivalents consist of bank deposits, money market funds and certificates of deposit. All Authority deposits are entirely insured (FDIC) or collateralized under a pooled asset program to secure public deposits, as required under Commonwealth of Pennsylvania law. As of December 31, 2022, \$731,201 of the Authority's bank balance of \$981,201 was exposed to custodial credit risk. \$250,000 was insured and \$731,201 was uninsured and collateralized with securities held by pledging bank's trust departments not in the Authority's name.

Cash and cash equivalents are summarized as follows:

	_	Bank Balances		Carrying Amount
CURRENT ASSETS Operating	\$	591,854	\$	534,217
RESTRICTED Capital improvements	_	389,347	_	327,595
	\$_	981,201	\$_	861,812

Other

The Authority has received contributed capital which is restricted to the purposes for which the funds were contributed. Towamencin Township has contributed funds for the cost of constructing and maintaining a pump station located within its geographic boundaries. Also, developers and others within the Towamencin Township have paid tapping fees to the Authority. The unspent portion of these contributions and accrued interest thereon are reflected as restricted assets on the Authority's statements of net position.

NOTES TO THE BASIC FINANCIAL STATEMENTS DECEMBER 31, 2022

NOTE D - RECEIVABLES

Receivables as of year-end for the government's individual major funds, nonmajor funds, and fiduciary funds in the aggregate are as follows:

	_	General Fund	_	Park Capital		Debt Service Fund		General Capital Fund
Accounts receivable Taxes receivable Sewer rent	\$	95,622 207,974 -	\$	344,304 - -	\$	5,586 -	\$_	244,116 - -
	\$_	303,596	\$_	344,304	\$ <u>_</u>	5,586	\$_	244,116

NOTE E - CAPITAL ASSETS

Capital assets activity for the year ended December 31, 2022, was as follows:

		Balance January 1,						Balance December 31,
	-	2022	-	Additions	-	Deletions	_	2022
GOVERNMENTAL ACTIVITIES								
Capital assets not being depreciated								
Land	\$	4,959,269	\$	-	\$	-	\$	4,959,269
Construction in process	_	394,302	_	989,407	_	(87,276)	_	1,296,433
TOTAL CAPITAL ASSETS								
NOT BEING DEPRECIATED		5,353,571		989,407		(87,276)	_	6,255,702
Capital assets being depreciated								
Land improvements		9,072,529		283,755		-		9,356,284
Infrastructure		59,955,727		-		-		59,955,727
Buildings and improvements		9,602,759		-		-		9,602,759
Machinery and equipment		3,830,690		776,944		(21,016)		4,586,618
Vehicles		2,234,135		69,740		(89,989)		2,213,886
TOTAL CAPITAL ASSETS	-					<u>,</u>		
BEING DEPRECIATED		84,695,840		1,130,439		(111,005)		85,715,274
Accumulated depreciation	•							
Land improvements		(2,897,836)		(243,363)		-		(3,141,199)
Infrastructure		(33,227,448)		(1,574,607)		-		(34,802,055)
Buildings and improvements		(3,540,510)		(220,876)		-		(3,761,386)
Machinery and equipment		(3,015,846)		(280,673)		21,016		(3,275,503)
Vehicles		(1,647,418)		(210,042)		70,206		(1,787,254)
TOTAL ACCUMULATED	•						_	
DEPRECIATION		(44,329,058)	_	(2,529,561)	_	91,222	_	(46,767,397)
TOTAL CAPITAL ASSETS								
BEING DEPRECIATED, net	-	40,366,782	-	(1,399,122)	-	(19,783)	_	38,947,877
GOVERNMENTAL ACTIVITIES								
CAPITAL ASSETS, net	\$	45,720,353	\$_	(409,715)	\$_	(107,059)	\$_	45,203,579

Nonmajor Governmental Funds		Sewer Fund		Totals
	•		-	
\$ 1,049	\$	-	\$	685,091
3,429		-		216,989
<u> </u>		774,214		774,214
\$ 4,478	\$	774,214	\$	1,676,294

NOTES TO THE BASIC FINANCIAL STATEMENTS DECEMBER 31, 2022

NOTE E - CAPITAL ASSETS (Continued)

	_	Balance January 1, 2022	_	Additions		Deletions	D	Balance ecember 31, 2022
BUSINESS-TYPE ACTIVITIES								
Capital assets being depreciated								
Sewer system and plant	\$	823,864	\$	-	\$	-	\$	823,864
Machinery and equipment		36,372		-		-		36,372
TOTAL CAPITAL ASSETS			-					
BEING DEPRECIATED		860,236		-		-		860,236
Accumulated depreciation	_		-				_	
Sewer system and plant		(133,875)		(20,596)		-		(154,471)
Machinery and equipment		(36,372)		-		-		(36,372)
TOTAL ACCUMULATED	_		-				_	
DEPRECIATION	_	(170,247)	_	(20,596)	_			(190,843)
TOTAL CAPITAL ASSETS								
BEING DEPRECIATED, net	_	689,989	_	(20,596)	_		_	669,393
BUSINESS-TYPE ACTIVITIES								
CAPITAL ASSETS, net	\$_	689,989	\$	(20,596)	\$		\$_	669,393

Depreciation expense was charged to the functions/programs of the Township as follows:

GOVERNMENTAL AC	TIVITIES
-----------------	----------

General government Public safety	\$	278,495 123,447
Parks and recreation		1,888,647
Highways	_	238,972
	 \$	2.529.561

Component Unit - Towamencin Municipal Authority

Property, plant and equipment consist of the following:

	_	Balance January 1, Additions/ 2022 Deletions		-	Balance December 31, 2022	
Capital assets not being depreciated						
Construction in progress	\$	227,557	\$	131,198	\$_	358,755
Capital assets being depreciated						
Sewer plant and additions		54,938,471		493,116		55,431,587
Sewer system						
Pump station and interceptor		2,851,484		-		2,851,484
Other maintenance equipment		1,292,247		119,862		1,412,109
Office equipment		70,157		<u>-</u>		70,157
TOTAL CAPITAL ASSETS					-	
BEING DEPRECIATED		59,152,359	_	612,978	-	59,765,337
Accumulated depreciation TOTAL CAPITAL ASSETS	_	(37,285,983)	_	(1,377,104)	-	(38,663,087)
BEING DEPRECIATED, net	_	21,866,376	_	(764,126)	-	21,102,250
TOTAL CAPITAL ASSETS, net	\$	22,093,933	\$	(632,928)	\$	21,461,005

NOTES TO THE BASIC FINANCIAL STATEMENTS DECEMBER 31, 2022

NOTE F - INTERFUND RECEIVABLES, PAYABLES AND TRANSFERS

		Transfers				
		In		Out		
GENERAL FUND	\$	1,162,514	\$	2,258,291		
TRAFFIC IMPACT FUND	_			3,917,337		
DEBT SERVICE FUND	· —	1,146,340	_	1,117,534		
GENERAL CAPITAL FUND	_	1,138,015		211,515		
FISCHER'S PARK FUND	_		_	55,111		
SPECIAL REVENUE FUNDS Fire Protection Fund Parks and Recreation Fund Pool Fund Highway aid TOTAL SPECIAL REVENUE FUNDS	_	210,000 316,455 120,000 89,073 735,528	_	437,500 - - - 437,500		
CAPITAL PROJECT FUNDS Park Capital Fund	_	317,500		189,507		
INFRASTRUCTURE AUTHORITY		5,031,135		60,834		
ENTERPRISE FUNDS Sewer Fund Sewer Capital Fund TOTAL ENTERPRISE FUNDS	_	200,000	<u> </u>	1,307,403 176,000 1,483,403		
	\$_	9,731,032	\$ <u></u>	9,731,032		

NOTE G - LONG-TERM DEBT

General Obligation Notes and Bonds

The government issues general obligation notes and bonds to provide funds for the acquisition, construction, and improvement of facilities and the purchase of equipment and open space. General obligation notes and bonds have been issued for the governmental activities only. Sewer Revenue Notes were issued for Wastewater System capital projects. The original amount of notes and bonds issued was \$28,212,000.

NOTES TO THE BASIC FINANCIAL STATEMENTS DECEMBER 31, 2022

NOTE G - LONG-TERM DEBT (Continued)

General obligation notes and bonds are direct obligations and pledge the full faith and credit of the government. These notes and bonds are generally issued as 20-30 year serial notes and bonds with varying amounts of principal maturing each year. General obligation notes and bonds and guaranteed sewer notes currently outstanding are as follows:

Purpose	Interest Rates	Amount
Governmental activities	1.2% - 2.5% \$	11,057,000
Business-type activities	1.0% - 4.0%	1,575,000
	\$	12,632,000

Interest Rate Management: The Township has notes outstanding with Delaware Valley Regional Finance Authority (DVRFA) as described below. The DVRFA has issued bonds to provide funds for these loans and has entered into interest rate swap agreements with Bank of America (BANA) and Citibank. The objective is to reduce the costs to participants in the DVRFA Loan Program and to enhance the ability of participants to manage their interest rate risks. The interest rate swaps serve as hedges against swings in the cash flows that would be required to repay outstanding debt.

The significant terms of the interest rate swap were as follows:

Description	Date of Issue	Maturity Date	Principal Outstanding	Type of Note	Rate in Effect at Year-End	Market Value
GO Note	2002	2031	\$ 2,370,000	Fixed	1.1360%	67,951
GO Note	2012	2032	1,702,000	Fixed	1.9680%	48,799
GO Note	2019	2034	828,000	Fixed	2.4480%	23,740
GO Note	2019	2026	4,077,000	Fixed	1.7430%	116,893
GO Note	2021 A	2031	1,809,000	Fixed	1.0430%	51,866
GO Note	2021 B	2031	271,000	Fixed	1.0520%	7,770
Guaranteed Sewer						
Notes	2013	2033	1,575,000	Fixed	1.1570%	45,157

Interest Rate Risk: The Township has the option under the loan agreements to pay a variable rate of interest or a fixed rate. If the Township elects the variable rate, the interest rate, based upon the Securities Industry and Financial Markets Association Municipal Swap Index (the "Municipal Swap Index"), adjusts weekly with a maximum interest rate of 15%. If the Township elects a fixed rate, the rate, with terms and conditions selected by the Township, would be set based upon the fixed rate swap market at that time with a new confirm executed by DVRFA under the DVRFA Swap Agreement. The Township has the option to convert all or a portion of the variable rate notes to a fixed rate at any time to mitigate the exposure to changes in interest rates.

NOTES TO THE BASIC FINANCIAL STATEMENTS DECEMBER 31, 2022

NOTE G - LONG-TERM DEBT (Continued)

Basis Risk: The Township does not have a basis risk.

Credit Risk: The Township is exposed to credit risk on the swaps only when their fair values are negative or liabilities. At December 31, 2022, the swap had a positive fair value and the maximum amount of loss due to credit risk is zero. The long term unsecured, senior debt ratings of DVRFA are currently A2 and A+ by Moody's and Standards & Poor's, respectively.

Termination Risk: The Township is obligated to pay any Termination Payment associated with the portion of the DVRFA Swap Agreement allocable to the applicable note. A Termination Payment may be incurred due to the termination of all or a portion of the DVRFA Swap Agreement with the mutual consent of DVRFA, BANA, Citibank, and the Township. These termination payments could be triggered in the event of (i) a payment default by the Township under the Loan Agreement, (ii) a payment default by DVRFA, BANA, or Citibank under the DVRFA Swap Agreement, (iii) the occurrence of events that may precipitate a payment default by DVRFA, BANA, or Citibank or (iv) the downgrading of the long term, unsecured, senior debt ratings of BANA, Citibank, or DVRFA. In all instances of termination, except a payment default on a note converted to a fixed rate, DVRFA would seek to replace the DVRFA Swap Agreement with a new interest rate swap agreement with similar terms and conditions. The amount of the Termination Payment is determined by the market value of the DVRFA Swap Agreement; therefore, the cost or income of the replacement swap should offset the cost or income from the Termination Payment.

DVRFA may not be able to secure the replacement interest rate swap if the swap market is not functioning normally or if DVRFA does not have access to the swap market. If DVRFA was obligated to make a payment and sufficient funds were not available, DVRFA could access each borrower its allocable share of the termination payment. The estimated Termination Payment (i.e., the market value) for the DVRFA Swap Agreement allocable to the Township debt as of December 31, 2022, is shown in the table on the previous page.

In the event of a Termination Payment, DVRFA would assess the net loss, if any, to the Township. Any net gain on the Termination Payment allocable to variable rate Notes would be retained by DVRFA.

Rollover Risk: This is the risk that the derivative does not last as long as the associated debt is outstanding. There is rollover risk on the interest rate swaps only to the extent that the swaps may be terminated prior to the maturity of the debt, as described above. Absent a termination event, the swap is scheduled to mature at the same time as the related debt.

Market Access Risk: The Township does not have this risk.

Debt service for general obligation bonds is funded primarily from real estate taxes for governmental activities and charges for service in the business type activities. Any liabilities for compensated absences, net pension liabilities, and total OPEB liabilities are generally liquidated by the general fund.

NOTES TO THE BASIC FINANCIAL STATEMENTS DECEMBER 31, 2022

NOTE G - LONG-TERM DEBT (Continued)

Component Unit - Towamencin Municipal Authority

On May 13, 2015, the Authority issued Guaranteed Revenue Note, Series of 2015, in the maximum aggregate principal amount of \$9,300,000. On July 26, 2019, The Authority currently refunded the Series of 2015 Note by the issuance of the Guaranteed Sewer Revenue Notes, 2019 series in the aggregate par amount of \$8,026,000.

The issue is to (1) refinance the current refunding of the 2015 Notes and (2) pay the costs of issuance and fund the 2019 Project which will benefit and contribute to the health and general welfare of the Township's residents.

As a continued part of this agreement, Towamencin Township entered into a Guaranty Agreement for the timely payment of the principal and interest due on this note. Principal payments are due annually ranging from \$427,000 to \$584,000 through May 2035 at an interest rate of 2.098%.

The annual debt service requirements to maturity, including principal and interest, for long-term debt, as of December 31, 2022, are as follows:

Year Ending	Governmental Activities					
December 31,	_	Principal		Interest		Totals
2023	\$	1,818,000	\$	160,349	\$	1,978,349
2024		1,848,000		130,731		1,978,731
2025		1,878,000		100,600		1,978,600
2026		1,349,000		80,128		1,429,128
2027		728,000		62,623		790,623
2028-2032		3,281,000		154,764		3,435,764
2033-2034		155,000		5,703		160,703
	_				_	
	\$_	11,057,000	\$	694,898	\$_	11,751,898
	_	<u>.</u>			_	_
Year Ending	_		Busine	ss-Type Activ	/ities	
Year Ending December 31,	-	Principal	Busine:	ss-Type Activ	vities	Totals
_	-		Busine:		/ities -	Totals
_	- - \$		Busines —		vities - \$	Totals 153,223
December 31,	\$	Principal		Interest	_	
December 31, 2023	\$	Principal 135,000		Interest 18,223	_	153,223
December 31, 2023 2024	\$	Principal 135,000 136,000		18,223 16,661	_	153,223 152,661
December 31, 2023 2024 2025	\$	Principal 135,000 136,000 138,000		18,223 16,661 15,087	_	153,223 152,661 153,087
December 31, 2023 2024 2025 2026	\$	Principal 135,000 136,000 138,000 140,000		18,223 16,661 15,087 13,491	_	153,223 152,661 153,087 153,491
December 31, 2023 2024 2025 2026 2027	\$	Principal 135,000 136,000 138,000 140,000 141,000		18,223 16,661 15,087 13,491 11,871	_	153,223 152,661 153,087 153,491 152,871
December 31, 2023 2024 2025 2026 2027 2028-2032	\$	Principal 135,000 136,000 138,000 140,000 141,000 733,000		18,223 16,661 15,087 13,491 11,871 34,432	_	153,223 152,661 153,087 153,491 152,871 767,432

NOTES TO THE BASIC FINANCIAL STATEMENTS DECEMBER 31, 2022

NOTE G - LONG-TERM DEBT (Continued)

	_	Component L	Jnit - To	owamencin M	unicip	al Authority
Year	_	Principal		Interest		Totals
2023	\$	455,000	\$	135,375	\$	590,375
2024		464,000		125,719		589,719
2025		474,000		115,862		589,862
2026		484,000		105,795		589,795
2027		494,000		95,518		589,518
2028-2032		2,631,000		315,670		2,946,670
2033-2035	_	1,716,000		51,505	_	1,767,505
	_				_	
	\$_	6,718,000	\$	945,444	\$_	7,663,444

Finance purchase

The Township has entered into finance purchase agreements for financing the acquisition of equipment. The agreements qualify as a finance purchase for accounting purposes and, therefore, have been recorded at the present value of the future minimum payments as of the inception date. The assets acquired through the finance purchases have a cost of \$655,649 and accumulated depreciation of \$270,766 as of December 31, 2022.

NOTES TO THE BASIC FINANCIAL STATEMENTS DECEMBER 31, 2022

NOTE G - LONG-TERM DEBT (Continued)

Changes in Long-term Liabilities

Long-term liability activity for the year ended December 31, 2022 was as follows:

	_	Balance January 1, 2022	_	Additions	_	Retirements	_	Balance December 31, 2022	_	Due Within One Year
GOVERNMENTAL ACTIVITIES										
General Obligation Notes,										
Series of 2002	\$	2,618,000	\$	-	\$	(248,000)	\$	2,370,000	\$	251,000
Series of 2012		1,855,000		-		(153,000)		1,702,000		156,000
Series of 2019		887,000		-		(59,000)		828,000		60,000
Series of 2019 (TTIA)		5,187,000		-		(1,110,000)		4,077,000		1,129,000
Series of 2021 A		2,000,000		-		(191,000)		1,809,000		193,000
Series of 2021 B	_	300,000	_	<u> </u>	_	(29,000)	_	271,000	_	29,000
TOTAL GENERAL										
OBLIGATION NOTES		12,847,000		-		(1,790,000)		11,057,000		1,818,000
Finance purchase obligation		145,920		-		(141,923)		3,997		3,997
Compensated absences		23,674		_		(6,730)		16.944		_
Net pension liability		20,071		2,753,761		(0,700)		2,753,761		_
Total OPEB liability		4,469,564		2,700,701		(526,641)		3,942,923		_
TOTAL LONG-TERM	_	1, 100,001	-		-	(020,011)	-	0,012,020	-	
LIABILITIES	\$_	17,486,158	\$_	2,753,761	\$_	(2,465,294)	\$	17,774,625	\$_	1,821,997
BUSINESS-TYPE ACTIVITIES Note payable	\$ <u></u>	1,708,000	\$_	_	\$ <u></u>	(133,000)	\$_	1,575,000	\$_	135,000
COMPONENT UNIT - TOWAMENCIN MUNICIPAL AUTHORITY	ф	7.462.000	¢		r.	(445,000)	Φ.	6 740 000	¢	455.000
Note payable	\$ <u>_</u>	7,163,000	\$_		\$ <u>_</u>	(445,000)	\$_	6,718,000	\$ <u>_</u>	455,000

NOTE H - RISK MANAGEMENT

The Township is exposed to various risks of loss related to torts; theft of, damage to, and destruction of assets; errors and omissions; and natural disasters for which the Township carries commercial insurance. The Township participates in a public entity risk pool (Delaware Valley Insurance Trust - DVIT) operated as a common risk management and insurance program for municipalities. All members of the pool are collectively assuming a portion of each loss. During coverage year 2022 the Trust retained the first \$1,000,000 of each loss for the following liability lines of coverage: General, Public Officials, Automobile and Law Enforcement. The Trust purchased reinsurance for losses in excess of the \$1,000,000 retention up to the trust coverage limits of \$11,000,000. The \$10,000,000 layer of excess coverage is provided by Government Entities Mutual (GEM).

NOTES TO THE BASIC FINANCIAL STATEMENTS DECEMBER 31, 2022

NOTE H - RISK MANAGEMENT (Continued)

DVIT also serves as group purchaser of boiler and machinery and crime and public officials' policies for its members. The calculation of premium contributions, loss assessments and any redistribution or surplus is predicated on each participant's individual loss history. An experience modification factor is applied to annual membership contributions. The insurance expense for the year ended December 31, 2022 was \$161,920. The pooling agreement permits the pool to make additional assessments to its members. At December 31, 2022 there were no additional assessments due or anticipated. Instead the pool declared a dividend of which Towamencin Township's share was \$12,995.

The Township is also a member of the Delaware Valley Workers' Compensation Trust (DVWCT), a risk retention pool. The insurance expense for the year ended December 31, 2022 was \$101,038. The Trust declared a dividend in 2022. Towamencin Township's share of the dividend distribution was \$16,655. At December 31, 2022, there were no additional assessments due or anticipated. Instead, an audit of the reported 2022 payroll will be performed during the first quarter of 2023.

The Township is also a member of the Delaware Valley Health Insurance Trust, a risk retention pool, which provides both medical and dental coverage. The insurance expense for the year ended December 31, 2022 was \$834,883 for both medical and dental.

The Township continues to carry insurance for all other risks of loss, except unemployment compensation. The Township is a reimbursable employer under section 1202.2(a) of the Pennsylvania Unemployment Compensation Law. There has been no significant reduction in insurance coverage from the previous year in any of the Township's policies.

Settled claims resulting from all risks have not exceeded commercial and DVIT insurance coverage in any of the past three years.

NOTE I - CONTINGENT LIABILITIES

In the normal course of business, there are various relatively minor claims and suits pending against the Township, none of which materially affect the financial position of the Township.

NOTES TO THE BASIC FINANCIAL STATEMENTS DECEMBER 31, 2022

NOTE J - DEFINED BENEFIT PENSION PLAN (POLICE PENSION PLAN)

Summary of Significant Accounting Policies

Police Pension Plan financial statements are prepared using the economic resources measurement focus and the accrual basis of accounting. Plan member contributions are recognized in the period in which they are due. Employer contributions are recognized as due when pursuant to formal commitments, as well as statutory or contractual requirements. Investment income is recognized as revenue when earned. Retirement benefits and refunds are recognized when due and payable in accordance with terms of the Plan. Other expenses the corresponding liabilities recognized when are incurred. appreciation/(depreciation) in fair value of investments is recorded as an increase/(decrease) to investment income based on the valuation of investments. The entire expense of Plan administration is charged against the earnings of the Plan. Investment earnings are reduced for investment management fees, portfolio evaluation, custodial services, and actuarial services, as required by State statutes.

Plan Description

Plan Administration - The Township administers the Police Pension Plan--a single-employer defined benefit pension plan that provides pensions for all regular, full-time sworn police officers. The plan is part of the Township's financial reporting entity and is included in the Township's financial statements as a Pension Trust Fund. The plan does not issue separate, stand-alone financial statements.

The Towamencin Township Board of Supervisors has established a formal Pension Board for the management of plan assets. The Board has a total of four members comprised of an active employee representative of the plan and two Supervisors appointed by the Board of Supervisors. The members of the Pension Board serve as Trustees of the Pension Plans. The Township Manager is appointed as the chief administrative officer. The Pension Board meets with the investment consultant quarterly.

Plan Membership - At December 31, 2022, plan membership consisted of the following:

Inactive plan members or beneficiaries currently receiving benefits	19
Inactive plan members entitled to but not yet receiving benefits	2
Active plan members	25
	46

NOTES TO THE BASIC FINANCIAL STATEMENTS DECEMBER 31, 2022

NOTE J - DEFINED BENEFIT PENSION PLAN (POLICE PENSION PLAN) (Continued)

Benefits Provided - The Police Pension Plan provides retirement benefits, as well as death and disability benefits, to full-time police employees who receive an honorable discharge or to their beneficiaries under Pennsylvania Act 600. All benefits vest after 12 years of credited service. Employees who retire at or after age 50 and with 25 years of credited service are entitled to a monthly retirement benefit, payable for life, in an amount equal to 50 percent of their average monthly pay received during the last 36 months of employment (base pay plus longevity if hired on or after January 1, 2016), plus a service increment of \$100 per month upon completion of 26 years of service, \$200 if 27 years, \$300 if 28 years, \$400 if 29 years, and \$500 if 30 years are completed. If a police employee leaves covered employment after completing 12 years of total service, for reason other than being terminated for conviction of a felony or crime, that employee will retain a non-forfeitable right to a percentage of his/her accrued benefit, based on years of service. Such pension or retirement benefits shall be paid on the date the employee reaches retirement age. A member is eligible for early retirement after completion of 20 years of service. The early retirement benefit is equal to the actuarial equivalent of the benefit accrued at early retirement. If an active member is disabled in the line of duty, he is eligible for disability pay, equal to 50% of the member's monthly salary at time of disability, offset by Social Security Disability Benefit.

If a member dies in service, a benefit will be paid per Acts 51 and 101 by the Commonwealth of Pennsylvania to the surviving spouse. Covered employees are required by statute to contribute 5% of their compensation to the plan. The Township is required by statute, principally Pennsylvania Act 205, to contribute the remaining amounts necessary to finance the plan.

Benefit and contribution provisions are established by Pennsylvania law and may be amended only as allowed by Pennsylvania law.

Contributions - Officers who are members in the plan are required to contribute 5% of applicable wages to the plan. Interest is credited to each member's account each year at 7% per year. Contributions are determined on an annual basis. Administrative costs and investment costs of the plan are financed through an addition to the Actuarially Determined Employer Contribution. Pennsylvania Act 205 of 1984 (as amended) requires that annual contributions be based upon the minimum municipal obligation ("MMO"), which is based on the plan's actuarial valuation. The MMO includes the normal cost, estimated administrative expenses and an amortization contribution of the unfunded actuarial accrued liability, less estimated member contributions, and a credit equal to 10% of the excess (if any) of the actuarial value of assets over the actuarial accrued liability. The Commonwealth provides an allocation of funds, which must be used for pension funding. A financial requirement established by the MMO, which exceeds state and member contributions, must be funded by the employer.

In 2022, the MMO obligation for the Police Pension Plan was \$667,527. Contributions of \$667,527 were made by the Township.

NOTES TO THE BASIC FINANCIAL STATEMENTS DECEMBER 31, 2022

NOTE J - DEFINED BENEFIT PENSION PLAN (POLICE PENSION PLAN) (Continued)

DROP - Effective October 14, 2015, members who have attained age 53 and completed 25 years of service may elect to participate in the DROP. A later DROP entry is not permitted. The DROP period may not exceed 12 months. No employees were in the plan as of December 31, 2022.

Investments

Investment Policy - The pension plan's policy in regard to the allocation of invested assets is established and may be amended by the Township Pension Board. The policy is to pursue an investment strategy that reduces risk through the prudent diversification of the portfolio across a broad selection of distinct asset classes. The pension plan's investment policy discourages the use of cash equivalents, except for liquidity purposes, and aims to refrain from dramatically shifting asset class allocations over short time spans.

The following was the Board's adopted asset allocation policy as of December 31, 2022:

Asset Class	Target Allocation
Domestic equity	62%
International equity	13%
Fixed income	20%
Cash	5%
	100%_

Rate of Return - For the year ended December 31, 2022, the annual money-weighted rate of return on plan investments, net of plan investment expense, was (15.44%). The money-weighted rate of return expresses investment performance, net of investment expense, adjusted for the changing amounts actually invested.

Net Pension Liability of the Township

The components of the net pension liability of the Township at December 31, 2022, were as follows:

Total pension liability Plan fiduciary net position	\$	17,993,953 (15,878,283)
NET PENSION LIABILITY	\$ <u>.</u>	2,115,670
Plan fiduciary net position as a percentage of the total pension liability		88.24%

NOTES TO THE BASIC FINANCIAL STATEMENTS DECEMBER 31, 2022

NOTE J - DEFINED BENEFIT PENSION PLAN (POLICE PENSION PLAN) (Continued)

Actuarial Assumptions - The total pension liability was determined by an actuarial valuation as of January 1, 2021, using the following actuarial assumptions, applied to all periods included in the measurement:

Inflation 3%
Salary increases 4.5% annual increase
Investment rate of return 7.0%

Mortality rates were based on the PubS-2010 mortality table.

The long-term expected rate of return on plan investments was determined using a building-block method in which best-estimate ranges of expected future real rates of return (expected returns, net of plan investment expense and inflation) are developed for each major asset class. These ranges are combined to produce the long-term expected rate of return by weighting the expected future real rates of return by the target asset allocation percentage and by adding expected inflation. Best estimates of arithmetic real rates of return for each major asset class included in the plan's target asset allocation as of December 31, 2022 (see the plan's investment policy) are summarized in the following table:

·	, ,,	J	Long-Term Expected Real Rate
Asset Class			of Return
Domestic equity			5.50%-7.50%
International equity	•		4.50%-6.50%
Fixed income			1.00%-3.00%
Cash			0.00%-1.00%

Discount Rate - The discount rate is based on the long-term expected rate of return on plan investments that expected to be used to finance the payments of benefits. The plan's fiduciary net position is projected to be sufficient to make projected benefit payments and the plan assets are expected to be invested using a strategy to achieve that return. The employer has always met the funding requirements of Pennsylvania law Act 205 of 1984. Act 205 requires full funding of the entry age normal cost plus plan expenses, as well as amortization of the unfunded liability to ultimately achieve a 100% funded status.

NOTE J - DEFINED BENEFIT PENSION PLAN (POLICE PENSION PLAN) (Continued)

Changes in the Net Pension Liability (Asset)

	_	Total Pension Liability (a)	Plan Fiduciary Net Position (b)	•	Net Pension Liability(Asset) (a)-(b)
BALANCES AT DECEMBER 31, 2021	\$_	17,151,627	\$ 18,720,343	\$	(1,568,716)
Changes for the year		404.070			404.070
Service cost		401,972	-		401,972
Interest		1,202,091	-		1,202,091
Changes for Experience		-	-		-
Contributions					
Employer		-	667,527		(667,527)
Member		-	141,095		(141,095)
Net investment income(loss)		_	(2,884,445)		2,884,445
Benefit payments		(761,737)	(761,737)		-
Administrative expense		_	(4,500)		4,500
NET CHANGES	_	842,326	(2,842,060)		3,684,386
BALANCES AT DECEMBER 31, 2022	\$_	17,993,953	\$ 15,878,283	\$	2,115,670

Sensitivity of the Net Pension Liability to Changes in the Discount Rate - The following presents the net pension liability of the Township, calculated using the discount rate of 7.0%, as well as what the Township's net pension would be if it were calculated using a discount rate that is one percentage point lower (6.0%) or one percentage point higher (8.0%) than the current rate:

	1% Decrease (6.0%)	Current Discount Rate (7.0%)		1% Increase (8.0%)
Net pension liability	\$ 4,314,136	\$ _ 2,115,670_	\$_	287,891

NOTE J - DEFINED BENEFIT PENSION PLAN (POLICE PENSION PLAN) (Continued)

Pension Expense and Deferred Outflows of Resources and Deferred Inflows of Resources Related to Pensions - For the year ended December 31, 2022, the Township recognized pension expense of \$697,727 for the Police Pension Plan. At December 31, 2022, the Township reported deferred outflows of resources and deferred inflows of resources related to the Plan from the following sources:

	_	Deferred Outflows of Resources	_	Deferred Inflows of Resources
Difference between expected and actual experience	\$	1,258	\$	298,715
Change of assumptions	φ	669,006	φ	290,713
Net difference between projected and actual earnings on pension plan investments	_	1,633,127	_	-
TOTAL	\$	2,303,391	\$_	298,715

Amounts reported as deferred outflows of resources and deferred inflows of resources related to pensions will be recognized in pension expense as follows:

Year Ending December 31,		
2023	\$	157,077
2024		398,959
2025		552,289
2026		906,133
2027	_	(9,782)
	\$ __	2,004,676

NOTE K - DEFINED BENEFIT PENSION PLAN (NON-UNIFORMED EMPLOYEES' PENSION PLAN)

Summary of Significant Accounting Policies

Non-Uniformed Employees' Pension Plan financial statements are prepared using the economic resources measurement focus and the accrual basis of accounting. Plan member contributions are recognized in the period in which they are due. Employer contributions are recognized as due when pursuant to formal commitments, as well as statutory or contractual requirements. Investment income is recognized as revenue when earned. Retirement benefits and refunds are recognized when due and payable in accordance with terms of the Plan. Other expenses are recognized when the corresponding liabilities are incurred. The net appreciation/(depreciation) in fair value of investments is recorded as an increase/(decrease) to investment income based on the valuation of investments. The entire expense of Plan administration is charged against the earnings of the Plan. Investment earnings are reduced for investment management fees, portfolio evaluation, custodial services, and actuarial services, as required by State statutes.

NOTES TO THE BASIC FINANCIAL STATEMENTS DECEMBER 31, 2022

NOTE K - DEFINED BENEFIT PENSION PLAN (NON-UNIFORMED EMPLOYEES' PENSION PLAN) (Continued)

Plan Description

Plan Administration - The Township administers the Non-Uniformed Employees' Pension Plan--a single employer defined benefit plan that covers all full-time non-uniformed employees of the Township who have met the eligibility requirements. An employee joins the plan on the first day of the month following employment. Prior to December 31, 1994, participation occurred on the first day of the year following employment. Prior to January 1, 1985, participation is assumed to start on the date of employment. Employees hired after August 1, 2014 are not eligible to participate in the plan. Beginning in August of 2014, the Township offered a Money Purchase Plan for Non-Uniformed employees hired on or after August 1, 2014. The plan is part of the Township's financial reporting entity and is included in the Township's financial statements as a Pension Trust Fund. The plan does not issue separate, stand-alone financial statements.

The Towamencin Township Board of Supervisors has established a formal Pension Board for the management of plan assets. The Board has a total of four members comprised of an active employee representative of the plan and two Supervisors appointed by the Board of Supervisors. The members of the Pension Board serve as Trustees of the Pension Plans. The Township Manager is appointed as the chief administrative officer. The Pension Board meets with the investment consultant quarterly.

Plan Membership - At December 31, 2022, pension plan membership consisted of the following:

Inactive plan members or beneficiaries currently receiving benefits	15
Inactive plan members entitled to but not yet receiving benefits	7
Active plan members	11_
	33

Benefits Provided - The Non-Uniform Employees' Pension Plan provides retirement benefits to full-time non-uniformed employees of the Township or to their beneficiaries. All benefits vest after 10 years of credited service. Employees who retire at or after age 65 and with 10 years of credited service are entitled to a monthly retirement benefit, payable for life, in an amount equal to two percent of their average compensation received during the last 36 months of employment multiplied by total years of service, not to exceed 25 years. Employees with 15 years of credited service may retire at or after age 60 and receive a reduced benefit. If an employee leaves covered employment after completing five years of total service, for reasons other than retirement or death, the participant will retain a non-forfeitable right to a percentage of his/her accrued benefit, based on years of service.

The benefit provisions of the Township's Non-Uniformed Employees' Pension Plan are established by Township ordinances.

NOTES TO THE BASIC FINANCIAL STATEMENTS DECEMBER 31, 2022

NOTE K - DEFINED BENEFIT PENSION PLAN (NON-UNIFORMED EMPLOYEES' PENSION PLAN) (Continued)

Contributions - Contributions are determined on an annual basis. Administrative costs and investment costs of the plan are financed through an addition to the Actuarially Determined Employer Contribution. Pennsylvania Act 205 of 1984 (as amended) requires that annual contributions be based upon the minimum municipal obligation (MMO), which is based on the plan's actuarial valuation. The MMO includes the normal cost, estimated administrative expenses and an amortization contribution of the unfunded actuarial accrued liability, less estimated member contributions, and a credit equal to 10% of the excess (if any) of the actuarial value of assets over the actuarial accrued liability. The Commonwealth provides an allocation of funds, which must be used for pension funding. A financial requirement established by the MMO, which exceeds state and member contributions, must be funded by the employer.

In 2022, the MMO obligation for the Non-Uniformed Employees' Pension Plan was \$199,008. Contributions of \$199,008 were made by the Township. Non-Uniformed employees were not required to contribute to the Plan in 2022.

Investments

Investment Policy - The pension plan's policy in regard to the allocation of invested assets is established and may be amended by the Township Board of Supervisors. The policy is to pursue an investment strategy that reduces risk through the prudent diversification of the portfolio across a broad selection of distinct asset classes. The pension plan's investment policy discourages the use of cash equivalents, except for liquidity purposes, and aims to refrain from dramatically shifting asset class allocations over short time spans.

The following was the Board's adopted asset allocation policy as of December 31, 2022:

Asset Class	TargetAllocation
Domestic equity	62%
International equity	13%
Fixed income	20%
Cash	5%
	100%

NOTES TO THE BASIC FINANCIAL STATEMENTS DECEMBER 31, 2022

NOTE K - DEFINED BENEFIT PENSION PLAN (NON-UNIFORMED EMPLOYEES' PENSION PLAN) (Continued)

Rate of Return - For the year ended December 31, 2022, the annual money-weighted rate of return on plan investments, net of plan investment expense, was (15.40%). The money-weighted rate of return expresses investment performance, net of investment expense, adjusted for the changing amounts actually invested.

Net Pension Liability of the Township

The components of the net pension liability (asset) of the Township at December 31, 2022, were as follows:

Total pension liability Plan fiduciary net position	\$ 4,858,808 (4,220,717)
NET PENSION LIABILITY	\$ 638,091
Plan fiduciary net position as a percentage of the total pension liability	86.87%

Actuarial Assumptions - The total pension liability was determined by an actuarial valuation as of January 1, 2021, using the following actuarial assumptions, applied to all periods included in the measurement:

Inflation 3%
Salary increases 4.5% annual increase
Investment rate of return 7.0%

Mortality rates were based on the PubG-2010 mortality table.

NOTES TO THE BASIC FINANCIAL STATEMENTS DECEMBER 31, 2022

NOTE K - DEFINED BENEFIT PENSION PLAN (NON-UNIFORMED EMPLOYEES' PENSION PLAN) (Continued)

The long-term expected rate of return on plan investments was determined using a building-block method in which best-estimate ranges of expected future real rates of return (expected returns, net of plan investment expense and inflation) are developed for each major asset class. These ranges are combined to produce the long-term expected rate of return by weighting the expected future real rates of return by the target asset allocation percentage and by adding expected inflation. Best estimates of arithmetic real rates of return for each major asset class included in the plan's target asset allocation as of December 31, 2022 (see the plan's investment policy) are summarized in the following table:

Asset Class	Long-Term Expected Real Rate of Return
Domestic equity	5.50%-7.50%
International equity	4.50%-6.50%
Fixed income	1.00%-3.00%
Cash	0.00%-1.00%

Discount Rate - The discount rate is based on the long-term expected rate of return on plan investments that is expected to be used to finance the payments of benefits. The plan's fiduciary net position is projected to be sufficient to make projected benefit payments and the plan assets are expected to be invested using a strategy to achieve that return. The employer has always met the funding requirements of Pennsylvania law Act 205 of 1984. Act 205 requires full funding of the entry age normal cost plus plan expenses, as well as amortization of the unfunded liability to ultimately achieve a 100% funded status.

NOTES TO THE BASIC FINANCIAL STATEMENTS DECEMBER 31, 2022

NOTE K - DEFINED BENEFIT PENSION PLAN (NON-UNIFORMED EMPLOYEES' PENSION PLAN) (Continued)

Changes in the Net Pension Liability

	_	Total Pension Liability (a)	Plan Fiduciary Net Position (b)	,	Net Pension Liability(Asset) (a)-(b)
BALANCES AT DECEMBER 31, 2021	\$	4,675,558	\$ 5,032,222	\$	(356,664)
Changes for the year	_			,	
Service cost		89,008	-		89,008
Interest		325,428	-		325,428
Contributions					
Employer		-	199,008		(199,008)
Changes for experience		-	-		-
Net investment income		-	(774,727)		774,727
Benefit payments		(231,186)	(231,186)		-
Administrative expense		-	(4,600)		4,600
NET CHANGES	_	183,250	(811,505)	,	994,755
BALANCES AT DECEMBER 31, 2022	\$_	4,858,808	\$ 4,220,717	\$	638,091

Sensitivity of the Net Pension Liability to Changes in the Discount Rate - The following presents the net pension liability of the Township, calculated using the discount rate of 7.0%, as well as what the Township's net pension would be if it were calculated using a discount rate that is one percentage point lower (6.0%) or one percentage point higher (8.0%) than the current rate:

	1%	Current	1%
	Decrease	Discount	Increase
	(6.0%)	Rate (7.0%)	(8.0%)
			.
Net pension liability	\$ <u>1,211,199</u>	\$ <u>638,091</u>	\$ 150,581

NOTES TO THE BASIC FINANCIAL STATEMENTS DECEMBER 31, 2022

NOTE K - DEFINED BENEFIT PENSION PLAN (NON-UNIFORMED EMPLOYEES' PENSION PLAN) (Continued)

Pension Expense and Deferred Outflows of Resources and Deferred Inflows of Resources Related to Pensions - For the year ended December 31, 2022, the Township recognized pension expense of \$187,443 for the Non-Uniformed Employees' Pension Plan. At December 31, 2022, the Township reported deferred outflows of resources and deferred inflows of resources related to the Plan from the following sources:

	Deferred Outflows of Resources	_	Deferred Inflows of Resources
Difference between expected and actual experience Change of assumptions Net difference between projected and actual	\$ 4,430 272,665	\$	227,270
earnings on pension plan investments	 422,832	_	
TOTAL	\$ 699,927	\$_	227,270

Amounts reported as deferred outflows of resources and deferred inflows of resources related to pensions will be recognized in pension expense as follows:

Year Ending December 31,		
2023	\$	21,849
2024		127,202
2025		123,473
2026	_	200,133
	_	
	\$_	472,657

NOTE L - NON-UNIFORMED EMPLOYEES' MONEY PURCHASE PLAN

The Non-Uniformed Employees' Money Purchase Plan provides retirement benefits to full time non-uniformed employees of the Township who were hired on or after August 1, 2014. Benefits vest on a percentage basis according to years of service beginning after 3 years and are fully vested after 7 years of service. The Township contributes on behalf of each participant 3.5% of earnings for the plan year. A member is eligible for normal retirement after the attainment of age 65. The Plan does not issue stand-alone financial statements.

The authority under which obligations to contribute to the Plan by the plan members, the employer and other contributing entities is established or may be amended by Township Ordinance.

NOTES TO THE BASIC FINANCIAL STATEMENTS DECEMBER 31, 2022

NOTE M - EMPLOYEE PENSION PLAN

Component Unit - Towamencin Municipal Authority

The Authority provides pension benefits for its full-time employees through a defined contribution money purchase pension plan. In a defined contribution plan, benefits depend solely on amounts contributed to the plan, plus earnings on plan investments.

The Authority contributes 3.5% of each eligible employee's compensation to the plan. Each eligible employee may also contribute up to 21.5% of their compensation. The contributions made by the Authority on behalf of each employee and the earnings allocated to their accounts become 100% vested upon eligibility after two years of service. Authority contributions may not be distributed to the employee until age 65, except for death or disability.

The Authority's contributions in 2022 were \$38,235. Retirement benefits may be obtained at age 59 1/2.

NOTE N - DEFERRED COMPENSATION PLAN

The Township offers a deferred compensation plan for its employees. The plan, which is designed under the provisions of Internal Revenue Code Section 457, permits employees to make voluntary contributions from their salary which are excluded from federal taxable income until future years, the deferred compensation is not available to employees until termination, retirement, death or an unforeseeable emergency.

The contributions are invested with an outside trustee and are held for the exclusive benefit of participants or their beneficiaries and are therefore not included in the accompanying combined balance sheets of the Township. The Township contributed \$0 to the plan during the year ended December 31, 2022.

Component Unit - Towamencin Municipal Authority

The Authority has a deferred compensation plan for its employees. The plan, which is designed under the provisions of Section 457 of the Internal Revenue Code, permits employees to make voluntary contributions from their salaries which are excluded from federal taxable income. A maximum contribution of up to \$20,500 can be contributed and deferred under the plan. The contributions are invested with an outside trustee.

NOTES TO THE BASIC FINANCIAL STATEMENTS DECEMBER 31, 2022

NOTE O - POSTEMPLOYMENT BENEFITS OTHER THAN PENSIONS (OPEB)

Description of the Plan

Through police contract, the Township agrees that it will pay seventy five (75%) percent of the premium costs of the healthcare insurance coverage plans then being offered to the active full-time Police Officers (50% for officers hired on or after October 15, 2012 and before January 1, 2016), for each superannuated retired Officer, providing said retired Officer and spouse with continued hospitalization, major medical, surgical, drug and vision care as set forth in the healthcare plan then in effect for full-time Police Officers, subject to the certain conditions. Officers hired on or after January 1, 2016 shall have the option to remain on the Township provided health insurance plan with the officer responsible for 100% of the Township's premium cost.

Such coverage shall only be provided to those Officers who have retired after completing twenty five (25) years of continuous service and have achieved fifty (50) years of age. The Township shall pay for the continued coverage and bill the retiree or spouse for the applicable percent of the premium cost. If the retiree or spouse shall fail or neglect to reimburse the premium cost to the Township within thirty (30) days of submission, the Township shall be relieved of further obligation to pay insurance for any superannuated retiree or spouse. Any superannuated retired Officer who shall elect not to participate in this post-retirement medical insurance program or, who having once participated therein, shall elect to discontinue participation in the program, for any reason whatsoever, including non-payment as described above, shall not be permitted to resume participation in the program.

Officers retiring on or after January 1, 2012 shall be able to withdraw from their Township provided health insurance coverage during those periods where they are covered by other health insurance. Upon 30 day notice, or at the time upon a COBRA qualifying event, the employee, with eligible spouse and dependents, may enroll in the Township health insurance plans.

The Township's duty to continue to pay seventy five (75%) or fifty (50%) percent of the premium costs for a superannuated retiree and spouse shall terminate upon the retirees eligibility for Medicare and Medicaid, or death of retiree, except that the Township shall continue to pay seventy five (75%) or fifty (50%) percent of the premium costs for surviving spouse until eligible for Medicare or Medicaid.

In the event that a police officer retires upon disability, the retiree, spouse, and any non-spouse dependents may also continue to participate in the health care insurance coverage offered through the Township until the disabled officer reaches normal retirement age. The Township shall pay the same percentage of premium costs for the coverage as that of a working officer until the officer reaches normal retirement age. At that point, he or she will be eligible for the same health insurance benefits as retired officers.

The Township also agrees to provide each retiring Officer who shall serve full term to superannuation, without cost to the Officer, life insurance coverage in the sum of five thousand (\$5,000) dollars, for the remainder of his or her life.

NOTES TO THE BASIC FINANCIAL STATEMENTS DECEMBER 31, 2022

NOTE O - POSTEMPLOYMENT BENEFITS OTHER THAN PENSIONS (OPEB) (Continued)

In the event that an officer retires upon disability, the Township agrees to provide him or her \$50,000 of life insurance coverage until normal retirement age. The amount of life insurance is then reduced to \$5,000 for the remainder of his or her life.

Employees covered by benefit terms - At January 1, 2022, the date of the latest actuarial valuation, the following employees were covered by the benefit terms:

Inactive employees currently receiving benefit payments	15					
Inactive employees entitled to but not yet receiving benefit payments						
Active employees	23					
TOTAL MEMBERSHIP	38					

Total OPEB Liability

The Township's total OPEB liability of \$3,942,923 was measured as of December 31, 2022 and was determined by an actuarial valuation as of January 1, 2022.

Actuarial assumptions and other inputs - The total OPEB liability in the January 1, 2022 actuarial valuation was determined using the following actuarial assumptions and other inputs, applied to all periods included in the measurement, unless otherwise specified:

Inflation	3.0%
Salary increases	4.5% annual increase
Discount rate	2.25%
Healthcare cost trend rates	6.5% in 2022, 6.0% in 2023, and 5.5%
	in 2024 and 2025. Rates gradually
	decrease from 5.4% in 2026 to 3.9%
	in 2075 and later.

The discount rate was based on the S&P Municipal Bond 20-Year High Grade Rate Index at January 1, 2022.

Mortality rates were based on the PubS-2010, including rates for disabled retirees and contingent survivors. Incorporated into the table are rates projected generationally using Scale MP-2020 to reflect mortality improvement.

NOTES TO THE BASIC FINANCIAL STATEMENTS DECEMBER 31, 2022

NOTE O - POSTEMPLOYMENT BENEFITS OTHER THAN PENSIONS (OPEB) (Continued)

Changes in the Total OPEB Liability of the Township

onange in the retar of 22 2 about y of the retinent	_	Total OPEB Liability (a)
BALANCES AT DECEMBER 31, 2021	\$	4,469,564
Changes for the year		
Service cost		238,598
Interest		89,325
Changes of benefit terms		169,448
Differences between expected		
and actual experience		(683,596)
Changes of assumptions		(192,887)
Benefit payments		(147,529)
NET CHANGES	_	(526,641)
BALANCES AT DECEMBER 31, 2022	\$_	3,942,923

Changes of assumptions and other inputs reflect a change in the discount rate from 1.93% in 2021 to 2.25% in 2022.

Sensitivity of the Total OPEB Liability to Changes in the Discount Rate - The following represents the total OPEB liability of the Township, as well as what the Township's total OPEB liability would be if it were calculated using a discount rate that is 1-percentage point lower (1.25%) or 1-percentage point higher (3.25%) than the current discount rate:

	1% Decrease (1.25%)	Discount Rate (2.25%)	1% Increase (3.25%)
Total OPEB liability	\$ 4,305,367	\$ 3,942,923	\$ 3,617,423

Sensitivity of the Total OPEB Liability to Changes in the Healthcare Cost Trend Rates - The following represents the total OPEB liability of the Township, as well as what the Township's total OPEB liability would be if it were calculated using healthcare cost trend rates that are 1-percentage point lower or 1-percentage point higher than the current healthcare cost trend rates:

	Current								
	1% Decrease				1% Increase				
Total OPEB liability	\$_	3,527,741	\$_	3,942,923	\$	4,426,392			

NOTES TO THE BASIC FINANCIAL STATEMENTS DECEMBER 31, 2022

NOTE O - POSTEMPLOYMENT BENEFITS OTHER THAN PENSIONS (OPEB) (Continued)

OPEB Expense and Deferred Outflows of Resources and Deferred Inflows of Resources Related to OPEB - For the year ended December 31, 2022, the Township recognized OPEB expense of \$364,656. At December 31, 2022, the Township reported deferred outflows of resources and deferred inflows of resources related to OPEB from the following sources:

		Deferred Outflows of Resources	Deferred Inflows of Resources
Difference between expected and actual experience	\$	-	\$ 1,120,844
Change of assumptions		536,377	254,984
Benefit payments subsequent to the measurement date (1/1/2022)	_	102,028	
	\$	638,405	\$ 1,375,828

Amounts reported as deferred outflows of resources and deferred inflows of resources related to OPEB will be recognized in OPEB expense as follows:

Year Ending December 31,		
2023	\$	(132,715)
2024		(132,715)
2025		(132,717)
2026		(153,010)
2027		(131,463)
Thereafter	_	(156,831)
		_
	\$_	(839,451)

NOTE P - ESCROW CASH DEPOSITS AND INVESTMENTS

The Township acts in a custodial capacity with respect to monies deposited with it by developers and others. These monies are held by the Township and used to pay legal, engineering, and other fees incurred on behalf of a specific project. Any unused deposits are returned to the developer upon completion of the project, except for an administrative handling fee.

NOTES TO THE BASIC FINANCIAL STATEMENTS DECEMBER 31, 2022

NOTE Q - SERVICE AGREEMENT

Sanitary Sewer Lease

The Towamencin Municipal Authority (formerly Upper Gwynedd-Towamencin Municipal Authority) (the Authority) is a public corporation organized on June 12, 1964, under the enabling state legislation (Municipality Authorities Act of 1945).

On March 2, 2015, the Authority, Upper Gwynedd Township and Towamencin Township entered into an inter-municipal agreement. As part of this agreement, Upper Gwynedd withdrew from the Authority. The Authority paid Upper Gwynedd Township \$4 million and its capital account balance with the Authority less its share of various projects. Upon withdrawal, Upper Gwynedd Township became a customer of Towamencin Township. Upper Gwynedd Township will pay \$1,125,000 to Towamencin Township adjusted annually for new residential connections or changes to commercial flow, until its project to redirect its flow is complete. Upper Gwynedd Township paid \$94,500 for the year ended December 31, 2022.

Operating Service Charges

An operating service charge based on the Authority's operating budget is payable in quarterly installments. The charge is subject to adjustment after the close of each year when actual amounts are available.

The operating service charge adjustment for the year ended December 31, 2022, applying the accrual basis, is computed as follows:

·	Total
ALLOCATION CALCULATION	
Current year's operating service charge payments \$	3,052,295
Sludge removal reimbursements	641,984
Pump station reimbursement	137,701
Miscellaneous income	158,200
TOTAL OPERATING REVENUE	3,990,180
Current year's total operating costs	4,127,715
Less earnings on investments	2,075
NET OPERATING COSTS ALLOCATED	4,125,640
CURRENT OPERATING SERVICE	
CHARGE ADJUSTMENT, UNDER \$	(135,460)

NOTES TO THE BASIC FINANCIAL STATEMENTS DECEMBER 31, 2022

NOTE R - SUBSEQUENT EVENTS

Subsequent to year end, the voters of the Township elected to change its form of government from Township of the Second Class to a Home Rule Charter.

The Towamencin Township Board of Supervisors formally approved the Towamencin Township Infrastructure Authority's Termination Certificate with the passage of Resolution 23-14 on June 28, 2023.

Component Unit - Towamencin Municipal Authority

On May 25, 2022, the Towamencin Township Board of Supervisors adopted Ordinance 22-04 which authorized the township to enter into an asset purchase agreement ("APA") with NextEra Water Pennsylvania LLC ("NextEra") for the sale of the Towamencin Municipal Sewer System. As part of the agreement, NextEra made a \$100,000 advance payment to the Township. An additional payment of \$500,000 was made subsequent to year end. The amounts have been deferred in the financial statements.

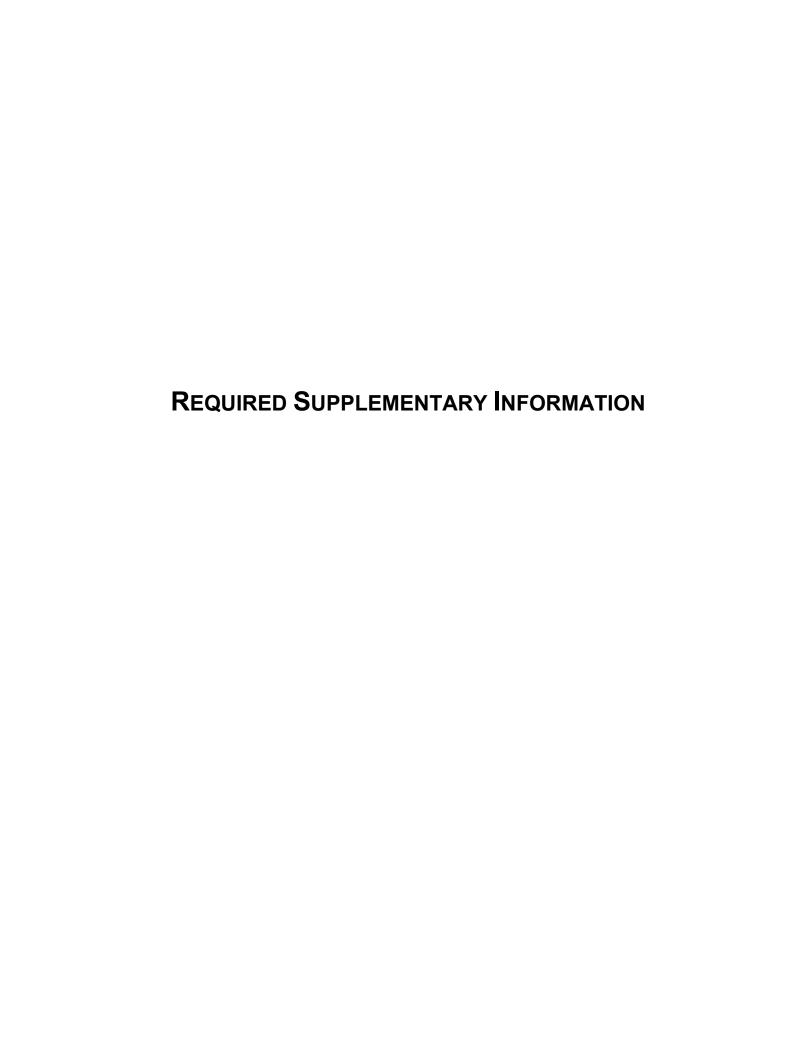
Subsequent to the execution of the APA, NextEra notified the Township of its intention to assign its contractual rights and obligations under the APA to Pennsylvania American Water ("PAWC"). The Board of Supervisors, by majority vote, approved the amendment and assignment of the APA to PAWC on March 22, 2023.

The transaction is subject to the issuance of a Final Order approval from the Pennsylvania Public Utility Commission (PaPUC) and is not anticipated to close until 2024.

In August 2023, a lawsuit was filed in the Montgomery County Court of Common Pleas seeking to halt the sale of the sewer system. The case is ongoing and the outcome is undeterminable at this time.

NOTE S - PRIOR PERIOD ADJUSTMENT

During the year, the Township became aware of adjustments needed to correct intergovernmental revenues in the General Capital Fund and the construction in progress balance on the Governmental Activities. As a result of the adjustment, the beginning fund balance of the General Capital Fund increased from \$755,847 to \$903,068 and the accounts receivable balance increased \$147,221. For the Governmental Activities, the beginning net position increased from \$32,907,592 to \$33,449,115, the construction in progress balance increased \$394,302, and the accounts receivable balance increased \$147,221.



BUDGETARY COMPARISON SCHEDULE GENERAL FUND YEAR ENDED DECEMBER 31, 2022

	_	Original Budget	_	Final Budget	_	Actual	F	ariance With Final Budget Favorable Unfavorable)
REVENUES								
Real estate taxes, net	\$	2,839,632	\$	2,839,632	\$	2,835,637	\$	(3,995)
Earned income taxes		4,050,000		4,050,000		4,140,098		90,098
Local services tax		380,000		380,000		398,918		18,918
Real estate transfer tax		625,000		625,000		674,960		49,960
Intergovernmental revenues		454,379		454,379		445,720		(8,659)
Licenses and permits		832,928		832,928		786,508		(46,420)
Fines and forfeits		44,400		44,400		46,986		2,586
Charges for services		44,600		44,600		85,993		41,393
Investment income and rents		36,900		36,900		41,970		5,070
Miscellaneous		20,050		20,050		57,354		37,304
TOTAL REVENUES		9,327,889	_	9,327,889	_	9,514,144		186,255
		_			_	_		
EXPENDITURES								
General government		2,004,178		2,004,178		2,038,443		(34,265)
Public safety		5,212,557		5,212,557		5,286,740		(74,183)
Parks and recreation		8,600		8,600		8,600		-
Highways	_	1,232,641	_	1,232,641	_	1,255,029		(22,388)
TOTAL EXPENDITURES	_	8,457,976	_	8,457,976	_	8,588,812	_	(130,836)
EXCESS OF REVENUES								
OVER EXPENDITURES		869,913		869,913		925,332		55,419
OVER EXI ENDITORES	_	003,313	-	003,313	-	323,332		55,415
OTHER FINANCING SOURCES (USES)								
Operating transfers out		(2,095,691)		(2,095,691)		(2,258,291)		(162,600)
Operating transfers in		1,162,514		1,162,514		1,162,514		-
TOTAL OTHER FINANCING	_	, - ,-	_	, - ,-	-	, - ,-	_	
SOURCES (USES)		(933,177)		(933,177)		(1,095,777)		(162,600)
					_			
NET CHANGE IN FUND BALANCE	\$_	(63,264)	\$_	(63,264)		(170,445)	\$_	(107,181)
FUND BALANCE AT BEGINNING OF YEAR					_	1,784,652		
FUND BALANCE AT END OF YEAR					\$_	1,614,207		

This Page Intentionally Left Blank

SCHEDULE OF CHANGES IN THE NET PENSION LIABILITY AND RELATED RATIOS POLICE PENSION PLAN LAST NINE FISCAL YEARS

	_	2022	2021	_	2020	_	2019
TOTAL PENSION LIABILITY							
Service cost Interest	\$	401,972 \$ 1,202,091	384,662 1,179,815	\$	377,087 1,097,230	\$	360,849 1,048,495
Differences between expected and actual		1,202,001	1,170,010		1,007,200		, ,
experience Changes for experience		-	- (68,441)		-		(424,558) -
Changes of assumptions		- (704 707)	-		(700, 400)		1,037,676
Benefit payments NET CHANGE IN TOTAL	_	(761,737)	(751,142)	-	(730,430)	_	(728,289)
PENSION LIABILITY		842,326	744,894		743,887		1,294,173
Total pension liability, beginning	_	17,151,627	16,406,733	-	15,662,846	-	14,368,673
TOTAL PENSION LIABILITY, ENDING (a)	\$	17,993,953 \$	17 151 627	\$	16,406,733	\$	15,662,846
, <i>,</i>	*=	Ψ	17,101,027	Ψ=	10,100,100	*=	10,002,010
PLAN FIDUCIARY NET POSITION Contributions							
Employer	\$	667,527 \$	743,498	\$	698,244	\$	701,195
Member Net investment income(loss)		141,095 (2,884,445)	130,126 2,874,552		129,710 1,742,820		118,845 2,569,059
Benefit payments, including refunds of member contributions		(764 727)	(754 440)		(720.420)		(700 000)
Administrative expense		(761,737) (4,500)	(751,142) (11,800)		(730,430) (3,500)	_	(728,289) (12,250)
NET CHANGE IN PLAN FIDUCIARY NET POSITION		(2,842,060)	2,985,234		1,836,844		2,648,560
Plan fiduciary net position, beginning	_	18,720,343	15,735,109	_	13,898,265	_	11,249,705
PLAN FIDUCIARY NET							
POSITION, ENDING (b)	\$_	15,878,283 \$	18,720,343	\$_	15,735,109	\$_	13,898,265
NET PENSION LIABILITY(ASSET),							
ENDING (a)-(b)	\$ _	2,115,670 \$	(1,568,716)	\$_	671,624	\$_	1,764,581
PLAN FIDUCIARY NET POSITION AS A							
PERCENTAGE OF THE TOTAL PENSION LIABILITY		88.24%	109.15%		95.91%		88.73%
	_			=		=	
COVERED PAYROLL	\$=	2,913,842 \$	2,604,044	\$_	2,611,400	\$=	2,288,083
NET PENSION LIABILITY (ASSET) AS A PERCENTAGE OF COVERED PAYROLL		72.61%	-60.24%		25.72%		77.12%
I ENGLISTAGE OF GOVERED PATROLL	=	12.01/0	-00.24 /0	=	ZJ.1 Z /0	=	11.12/0

_	2018		2017	_	2016	_	2015	_	2014
\$	309,765 1,027,087	\$	295,014 982,099	\$	299,507 916,059	\$	285,245 868,469	\$	271,550 851,785
	-		8,800 -		-		(337,966)		-
-	- (705,822)	-	1,051,196 (678,212)	-	(576,099)	-	- (570,117)	-	(610,897 <u>)</u>
=	631,030 13,737,643	-	1,658,897 12,078,746	-	639,467 11,439,279	-	245,631 11,193,648	-	512,438 10,681,210
\$_	14,368,673	\$	13,737,643	\$_	12,078,746	\$	11,439,279	\$_	11,193,648
\$	705,780 113,061 (1,010,016)	\$	781,800 113,068 1,631,241	\$	773,557 112,433 835,419	\$	814,586 109,860 (315,299)	\$	750,629 105,271 437,151
_	(705,822) (5,018)		(678,212) (11,065)	_	(576,099) (8,125)	_	(570,117) (40,618)	_	(610,897) (8,392)
-	(902,015) 12,151,720		1,836,832 10,314,888	-	1,137,185 9,177,703	-	(1,588) 9,179,291	-	673,762 8,505,529
\$_	11,249,705	\$	12,151,720	\$_	10,314,888	\$	9,177,703	\$_	9,179,291
\$_	3,118,968	\$	1,585,923	\$_	1,763,858	\$	2,261,576	\$_	2,014,357
=	78.29%	:	88.46%	=	85.40%	=	80.23%	=	82.00%
\$_	2,279,226	\$	2,160,268	\$_	2,129,513	\$	2,112,439	\$_	2,021,915
=	136.84%	:	73.41%	=	82.83%	=	107.06%	=	99.63%

SCHEDULE OF PENSION PLAN CONTRIBUTIONS POLICE PENSION PLAN LAST NINE FISCAL YEARS

	_	2022	_	2021	_	2020
ACTUARIALLY DETERMINED CONTRIBUTION	\$	667,527	\$	725,298	\$	698,244
CONTRIBUTIONS IN RELATION TO THE ACTUARIALLY DETERMINED		007.507		740,400		000.044
CONTRIBUTION		667,527	_	743,498		698,244
CONTRIBUTION (EXCESS) DEFICIENCY	\$ <u></u>	<u> </u>	\$_	(18,200)	\$ <u></u>	<u> </u>
COVERED PAYROLL	\$_	2,913,842	\$_	2,604,044	\$_	2,611,400
CONTRIBUTION AS A PERCENTAGE OF COVERED PAYROLL	=	22.91%	=	28.55%	=	26.74%

NOTES TO SCHEDULE

Valuation date: January 1, 2021 January 1, 2019

Actuarially determined contribution rates are calculated as of January 1, two to four years prior to the end of the fiscal year in which the contributions are reported.

Methods and assumptions used to determine contribution rates:

Actuarial cost method	Entry age normal	Entry age normal
Amortization method	Level dollar, closed	Level dollar, closed
Remaining amortization period	8 years	10 years
Asset valuation method	Smoothed value with a corridor of	Smoothed value with a corridor of
	80% to 120% of market value	80% to 120% of market value
Inflation	3.0%	3.0%
Salary increases	4.5% annual increase	4.5% annual increase
Investment rate of return	7.0%	7.0%
Retirement age	Latest of age 53, age at the completion of 25 years of service	Latest of age 53, age at the completion of 25 years of service
Mortality	PubS-2010 mortality table	PubS-2010 mortality table

Assumption Changes: For the January 1, 2019 valuation, the salary increases decreased from 5.0% to 4.5%, the investment rate of return decreased from 7.5% to 7.0%, and the mortality tables were updated to the PubS-2010.

_	2019	_	2018		2017	_	2016	_	2015	_	2014
\$	701,195	\$	705,780	\$	781,800	\$	773,557	\$	814,586	\$	750,629
_	701,195	-	705,780	_	781,800	_	773,557	-	814,586	_	750,629
\$_	-	\$_		\$_		\$_		\$_		\$_	<u>-</u>
\$_	2,288,083	\$	2,279,226	\$_	2,160,268	\$_	2,129,513	\$_	2,112,439	\$_	2,021,915
=	30.65%	=	30.97%	_	36.19%	=	36.33%	_	38.56%	=	37.12%
		Ja	nuary 1, 2017			Jar	nuary 1, 2015			Jar	nuary 1, 2013
		Ent	ry age normal			Entr	y age normal			Entr	y age normal
	Le		dollar, closed 8 years		L		dollar, closed 5 years		L		dollar, closed 8 years
		Sn	noothed value			Sm	oothed value			Sm	oothed value
			h a corridor of 0% to 120% of				n a corridor of % to 110% of				n a corridor of % to 110% of
			market value 3.0%				market value 3.0%				market value 3.0%
	5%	₀ an	nual increase		3.0% 5% annual increase				5%	∕₀ anı	nual increase
	Latest of a	ane	7.5% 53, age at the		Latest of	ane F	8.0% 53, age at the		Latest of	ane F	8.0% 53, age at the
			of 25 years of				of 25 years of				of 25 years of
	IRS 20	017	service Static Tables			RI	service P-2000 Table			RI	service P-2000 Table
		-				. •.	 				

SCHEDULE OF PENSION PLAN INVESTMENT RETURNS POLICE PENSION PLAN LAST NINE FISCAL YEARS

	2022	2021	2020	2019
ANNUAL MONEY-WEIGHTED RATE OF RETURN, NET OF				
INVESTMENT EXPENSE	-15.44%	18.36%	12.34%	23.04%

SCHEDULE OF CHANGES IN THE NET PENSION LIABILITY AND RELATED RATIOS NON-UNIFORMED EMPLOYEES' PENSION PLAN LAST NINE FISCAL YEARS

	_	2022	2021	_	2020	_	2019
TOTAL PENSION LIABILITY							
Service cost	\$	89,008 \$	85,175	\$	115,311	\$	110,345
Interest	*	325,428	313,128	*	310,558	Ψ.	294,693
Differences between expected and actual		,	,		,		, , , , , ,
experience .		-	-		-		(272,952)
Changes for experience		-	(150,009)		-		-
Changes of assumptions		-	-		-		424,078
Benefit payments	_	(231,186)	(221,652)	_	(196,362)	_	(170,356)
NET CHANGE IN TOTAL							
PENSION LIABILITY		183,250	26,642		229,507		385,808
Total pension liability, beginning	_	4,675,558	4,648,916	_	4,419,409	_	4,033,601
TOTAL PENSION LIABILITY,	•	4.050.000 #	4 075 550	•	1 0 10 0 10	•	4 440 400
ENDING (a)	\$_	4,858,808 \$	4,675,558	\$ =	4,648,916	\$ =	4,419,409
DI ANI FIDUOLA DVINET DOCUTION							
PLAN FIDUCIARY NET POSITION							
Contributions	Φ	199,008 \$	044.506	Φ	054.404	ф	222 606
Employer Net investment income(loss)	\$	199,006 \$ (774,727)	244,526 787,798	\$	254,184 480,182	\$	233,686 684,029
Benefit payments, including refunds of		(114,121)	101,190		400,102		004,029
member contributions		(221 196)	(221 652)		(106 362)		(170,356)
Administrative expense		(231,186)	(221,652)		(196,362)		, ,
NET CHANGE IN PLAN	_	(4,600)	(6,400)	_	(3,750)	_	(6,200)
FIDUCIARY NET POSITION		(811,505)	804,272		534,254		741,159
Plan fiduciary net position, beginning		5,032,222	4,227,950		3,693,696		2,952,537
r lair liddelary flet position, beginning	-	3,032,222	4,227,900	_	3,093,090	_	2,902,001
PLAN FIDUCIARY NET							
POSITION, ENDING (b)	\$	4,220,717 \$	5,032,222	\$	4,227,950	\$	3,693,696
	· =	[*] =		· =	, , , ,	· =	.,,.
NET PENSION LIABILITY(ASSET),							
ENDING (a)-(b)	\$	638,091 \$	(356,664)	\$	420,966	\$	725,713
, , , ,	=			=		=	
PLAN FIDUCIARY NET POSITION AS A							
PERCENTAGE OF THE TOTAL							
PENSION LIABILITY		86.87%	107.63%		90.94%		83.58%
	_			_		_	
COVERED PAYROLL	\$_	768,915 \$	818,036	\$_	1,014,995	\$_	995,832
NET PENSION LIABILITY (ASSET) AS A		00.000/	46 222		44.4-0:		70.000
PERCENTAGE OF COVERED PAYROLL	=	82.99%	-43.60%	=	41.47%	=	72.88%

_	2018	_	2017	_	2016	_	2015	_	2014
\$	114,464	\$	109,013	\$	96,050	\$	91,476	\$	104,908
•	286,122	*	267,777	*	238,558	Ψ	223,653	•	216,200
	-		17,720		-		(92,581)		-
_	(134,954)	_	363,679 (140,333)	_	(140,848)	_	(125,919)	_	(117,948)
=	265,632 3,767,969	=	617,856 3,150,113	=	193,760 2,956,353	=	96,629 2,859,724	-	203,160 2,656,564
\$ <u>_</u>	4,033,601	\$ <u>-</u>	3,767,969	\$ <u>_</u>	3,150,113	\$ <u></u>	2,956,353	\$ <u>_</u>	2,859,724
\$	162,506	\$	158,310	\$	162,360	\$	182,117	\$	151,635
	(248,450)		443,777		242,877		(86,197)		111,632
_	(134,954) (4,110)	-	(140,333) (9,667)	_	(140,848) (7,077)	_	(125,919) (9,759)	_	(117,948) (4,017)
	(225,008) 3,177,545		452,087 2,725,458		257,312 2,468,146		(39,758) 2,507,904		141,302 2,366,602
-		_		_		_			
\$_	2,952,537	\$_	3,177,545	\$_	2,725,458	\$_	2,468,146	\$ =	2,507,904
\$_	1,081,064	\$_	590,424	\$_	424,655	\$_	488,207	\$_	351,820
=	73.20%	=	84.33%	=	86.52%	=	83.49%	=	87.70%
\$	1,081,870	\$	1,169,955	\$_	1,127,124	\$_	1,109,322	\$_	1,104,987
=	99.93%	=	50.47%	=	37.68%	=	44.01%	=	31.84%

SCHEDULE OF PENSION PLAN CONTRIBUTIONS NON-UNIFORMED EMPLOYEES' PENSION PLAN LAST NINE FISCAL YEARS

	_	2022	_	2021	_	2020
ACTUARIALLY DETERMINED CONTRIBUTION	\$	199,008	\$	244,526	\$	254,182
CONTRIBUTIONS IN RELATION TO THE ACTUARIALLY DETERMINED CONTRIBUTION	_	199,008	_	244,526	_	254,182
CONTRIBUTION (EXCESS) DEFICIENCY	\$_		\$_		\$_	
COVERED PAYROLL	\$_	768,915	\$_	818,036	\$_	1,014,955
CONTRIBUTION AS A PERCENTAGE OF COVERED PAYROLL	=	25.88%	=	29.89%	=	25.04%

NOTES TO SCHEDULE

Valuation date: January 1, 2021 January 1, 2019

Actuarially determined contribution rates are calculated as of January 1, two to four years prior to the end of the fiscal year in which the contributions are reported.

Methods and assumptions used to determine contribution rates:

Actuarial cost method	Entry age normal	Entry age normal
Amortization method	Level dollar closed	Level dollar closed
Remaining amortization period	9 years	12 years
Asset valuation method	Smoothed value	Smoothed value
	with a corridor of	with a corridor of
	80% to 120% of	80% to 120% of
	market value	market value
Inflation	3.0%	3.0%
Salary increases	4.5% annual increase	4.5% annual increase
Investment rate of return	7.0%	7.0%
Retirement age	Normal retirement age	Normal retirement age
Mortality	PubG-2010 mortality table	PubG-2010 mortality table
Change in benefit terms	None	None

Assumption Changes: For the January 1, 2019 valuation, the salary increases decreased from 5.0% to 4.5%, the investment rate of return decreased from 7.5% to 7.0% and the mortality tables were updated to the PubG-2010.

	2019	_	2018		2017	_	2016	_	2015	_	2014
\$	233,686	\$	162,506	\$	158,310	\$	162,360	\$	181,117	\$	151,635
_	233,686	_	162,506	_	158,310	-	162,360	_	182,117	_	151,635
\$_		\$_		\$_		\$_		\$_	(1,000)	\$_	
\$_	995,832	\$_	1,081,870	\$_	1,169,955	\$_	1,127,124	\$_	1,109,322	\$_	1,104,987
_	23.47%	=	15.02%	=	13.53%	=	14.40%	=	16.42%	=	13.72%
		Jan	uary 1, 2017			Ja	nuary 1, 2015			Jar	nuary 1, 2013
	59 Norn	Level dollar closed 13 years Smoothed value with a corridor of 80% to 120% of market value 3.0% 5% annual increase 7.5% Normal retirement age IRS 2017 Static Tables None New hires not				Sn with 80 6 an nal re ot el	ry age normal I dollar closed 14 years noothed value h a corridor of 1% to 120% of market value 3.0% nual increase 8.0% etirement age P-2000 Table igible for Plan ugust 1, 2014		59	Sm with 80° % ani	y age normal dollar closed 17 years noothed value a a corridor of % to 120% of market value 3.0% nual increase 8.0% etirement age P-2000 Table None

SCHEDULE OF PENSION PLAN INVESTMENT RETURNS NON-UNIFORMED EMPLOYEES' PENSION PLAN LAST NINE FISCAL YEARS

	2022	2021	2020	2019
ANNUAL MONEY-WEIGHTED RATE OF RETURN, NET OF				
INVESTMENT EXPENSE	-15.40%	18.82%	12.67%	23.43%

2018	2017	2016	2015	2014
-7.88%	16.38%	9.89%	-3.41%	8.00%

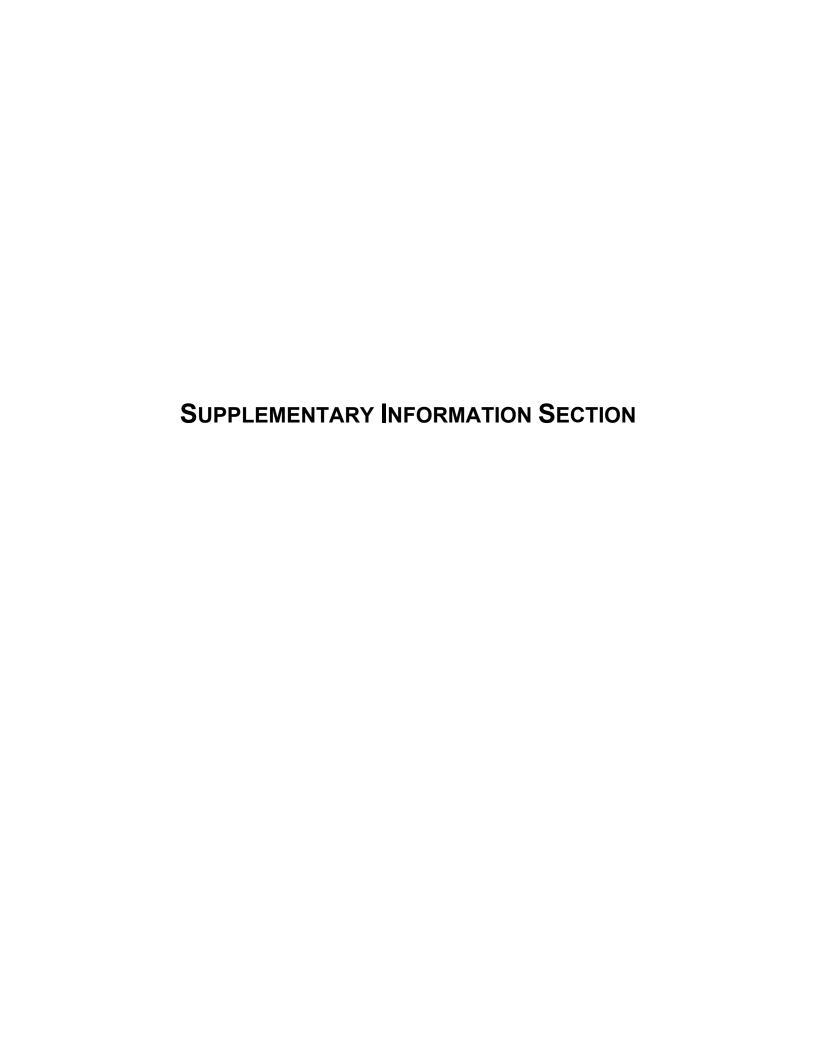
SCHEDULE OF CHANGES IN THE TOTAL OPEB LIABILITY AND RELATED RATIOS OTHER POSTEMPLOYMENT BENEFIT PLAN LAST FIVE FISCAL YEARS

	_	2022	_	2021
TOTAL OPEB LIABILITY				
Service cost	\$	238,598	\$	180,371
Interest		89,325		127,323
Changes of benefit terms		169,448		-
Differences between expected and actual experience		(683,596)		-
Changes of assumptions		(192,887)		498,288
Benefit payments		(147,529)	_	(134,552)
NET CHANGE IN TOTAL OPEB LIABILITY		(526,641)		671,430
TOTAL OPEB LIABILITY, BEGINNING	_	4,469,564	-	3,798,134
TOTAL OPEB LIABILITY, ENDING (a)	\$_	3,942,923	\$_	4,469,564
COVERED PAYROLL	\$_	2,565,306	\$	2,288,084
NET OPEB LIABILITY AS A PERCENTAGE OF COVERED PAYROLL	_	153.70%	=	195.34%

NOTES TO SCHEDULE

Changes in assumptions: In 2022 the discount rate was changed from 1.93% to 2.25%. In 2021 the discount rate was changed from 3.26% to 1.93%. In 2020 the discount rate was changed from 3.64% to 3.26%. In 2019 the discount rate was changed from 3.16% to 3.64%.

_	2020	_	2019		2018
\$	188,689 160,091 - (836,318) 162,828	\$	199,933 140,201 - - (172,420)	\$	174,766 152,947 - - 162,390
_	(188,906) (513,616)	_	(202,396)		(199,555) 290,548
_	4,311,750		4,346,432	,	4,055,884
\$_	3,798,134	\$_	4,311,750	\$	4,346,432
\$_	2,288,084	\$_	2,069,869	\$	2,069,869
_	166.00%	_	208.31%		209.99%



COMBINING BALANCE SHEET NONMAJOR GOVERNMENTAL FUNDS DECEMBER 31, 2022

	Special Revenue Funds	_	Capital Project Funds		Total Nonmajor Governmental Funds
ASSETS					
Cash and cash equivalents Accounts receivable Taxes receivable, net	\$ 762,828 1,049 3,429	\$ 	151,335 - -	\$	914,163 1,049 3,429
TOTAL ASSETS	\$ 767,306	\$_	151,335	\$	918,641
LIABILITIES, DEFERRED INFLOWS OF RESOURCES AND FUND BALANCES					
LIABILITIES					
Accounts payable and accrued expenses	\$ 150,078	\$		\$	150,078
DEFERRED INFLOWS OF RESOURCES Unavailable revenue - property taxes	 2,596	_	<u> </u>		2,596
FUND BALANCES					
Restricted	E0E 207				E9E 207
Highway and street projects Street lights	585,397 3,737		-		585,397 3,737
Parks and recreation	5,850		-		5,850
Committed	•				,
Public art	-		148,060		148,060
Assigned Capital projects	6,463		3,275		9,738
Community pool	13,185		-		13,185
TÓTAL FUND BALANCES	614,632	_	151,335	•	765,967
TOTAL LIABILITIES, DEFERRED INFLOWS OF RESOURCES AND FUND BALANCES	\$ 767,306	\$	151,335	\$	918,641

COMBINING SCHEDULE OF REVENUES, EXPENDITURES AND CHANGES IN FUND BALANCES NONMAJOR GOVERNMENTAL FUNDS YEAR ENDED DECEMBER 31, 2022

	-	Special Revenue Funds	Capital Project Funds			Total Nonmajor Governmental Funds
REVENUES						
Real estate taxes, net						
Current year	\$	433,271	\$	-	\$	433,271
Prior years and liened taxes		1,231		-		1,231
Intergovernmental revenues Investment income and rents		652,175 12,518		240		652,175 12,758
TOTAL REVENUES	-	1,099,195	-	240		1,099,435
TOTAL NEVEROLES	-	1,000,100	-	240	•	1,000,400
EXPENDITURES						
General government		5,267		-		5,267
Public safety		424,306		-		424,306
Parks and recreation	_	1,024,712	_	-		1,024,712
TOTAL EXPENDITURES	-	1,454,285	-	-		1,454,285
EXCESS(DEFICIENCY) OF REVENUES OVER EXPENDITURES		(355,000)		240		(354.850)
EXPENDITORES	-	(355,090)	-	240		(354,850)
OTHER FINANCING SOURCES (USES)						
Operating transfers out		(437,500)		-		(437,500)
Operating transfers in	_	735,528	_			735,528
TOTAL OTHER FINANCING	_			_		
SOURCES (USES)	-	298,028	_		·	298,028
NET CHANGE IN FUND BALANCES		(57,062)		240		(56,822)
		,				,
FUND BALANCES AT BEGINNING OF YEAR	<u>-</u>	671,694	_	151,095		822,789
FUND BALANCES AT END OF YEAR	\$	614,632	\$	151,335	\$	765,967

This Page Intentionally Left Blank

COMBINING BALANCE SHEET NONMAJOR SPECIAL REVENUE FUNDS DECEMBER 31, 2022

		Street Lighting Fund	-	Fire Protection Fund	-	Parks and Recreation Fund
ASSETS Cash and cash equivalents Accounts receivable Taxes receivable, net	\$_	3,737 - -	\$	32,983 1,049 522	\$	11,622 - 2,907
TOTAL ASSETS	\$_	3,737	\$	34,554	\$_	14,529
LIABILITIES, DEFERRED INFLOWS OF RESOURCES AND FUND BALANCES						
LIABILITIES Accounts payable and accrued expenses	\$_		\$ __	27,752	\$_	6,422
DEFERRED INFLOWS OF RESOURCES Unavailable revenue - property taxes	_		-	339	_	2,257
FUND BALANCES Restricted Highway and street projects Street lights Parks and recreation Assigned Capital projects Community pool	_	3,737 - - -	_	- - - 6,463 -	_	- - 5,850 - -
TOTAL FUND BALANCES	_	3,737	_	6,463	_	5,850
TOTAL LIABILITIES, DEFERRED INFLOWS OF RESOURCES AND FUND BALANCES	\$_	3,737	\$_	34,554	\$ <u>.</u>	14,529

	Pool Fund	_	Highway Aid	_	Total Nonmajor Special Revenue Funds
\$	14,205	\$	700,281	\$	762,828
Ψ,		_	-	Ψ _	1,049 3,429
\$	14,205	\$ <u>_</u>	700,281	\$_	767,306
\$	1,020	\$_	114,884	\$_	150,078
	<u>-</u> _	_		_	2,596
			585,397		585,397
	-		-		3,737
	-		-		5,850
	- 13,185	_	<u>-</u>	_	6,463 13,185
,	13,185	_	585,397	_	614,632
\$	14,205	\$ <u>_</u>	700,281	\$_	767,306

COMBINING SCHEDULE OF REVENUES, EXPENDITURES AND CHANGES IN FUND BALANCES NONMAJOR SPECIAL REVENUE FUNDS YEAR ENDED DECEMBER 31, 2022

REVENUES	_	Street Lighting Fund	-	Fire Protection Fund	-	Parks and Recreation Fund
Real estate taxes, net Current year Prior years and liened taxes Intergovernmental revenues Investment income and rents TOTAL REVENUES	\$ 	770 - - - - 770	\$	66,900 176 139,363 - 206,439	\$	365,601 1,055 18,000 7 384,663
EXPENDITURES General government Public safety Parks and recreation TOTAL EXPENDITURES	<u>-</u>	- - - -	-	424,306 - 424,306	-	5,267 - 348,489 353,756
EXCESS (DEFICIENCY) OF REVENUES OVER EXPENDITURES	_	770_	-	(217,867)	-	30,907
OTHER FINANCING SOURCES (USES) Operating transfers out Operating transfers in TOTAL OTHER FINANCING SOURCES (USES)	<u>-</u>	- - -	-	210,000 210,000		(437,500) 316,455 (121,045)
NET CHANGE IN FUND BALANCES		770		(7,867)		(90,138)
FUND BALANCES AT BEGINNING OF YEAR	_	2,967	-	14,330	-	95,988
FUND BALANCES AT END OF YEAR	\$_	3,737	\$	6,463	\$	5,850

	Pool Fund	_	Highway Aid	-	Total Nonmajor Special Revenue Funds
\$	- - - - -	\$	- 494,812 12,511 507,323	\$	433,271 1,231 652,175 12,518 1,099,195
	100,287 100,287	-	575,936 575,936	-	5,267 424,306 1,024,712 1,454,285
•	(100,287)	_	(68,613)	-	(355,090)
	- 120,000	_	89,073	-	(437,500) 735,528
	120,000	_	89,073	-	298,028
	19,713		20,460		(57,062)
•	(6,528)	_	564,937	-	671,694
\$	13,185	\$_	585,397	\$	614,632

BALANCE SHEET NONMAJOR CAPITAL PROJECT FUNDS DECEMBER 31, 2022

	_	Capital Public Art	 TT Authority	_	Total Capital Project Funds
ASSETS					
Cash and cash equivalents	\$_	148,060	\$ 3,275	\$_	151,335
TOTAL ASSETS	\$ <u></u>	148,060	\$ 3,275	\$_	151,335
FUND BALANCE					
Committed Public art	\$	148,060	\$ -	\$	148,060
Assigned			3,275		3,275
Capital projects	_	-	 3,273		3,273
TOTAL FUND BALANCES	\$	148,060	\$ 3,275	\$	151,335

SCHEDULE OF REVENUES, EXPENDITURES AND CHANGES IN FUND BALANCE NONMAJOR CAPITAL PROJECT FUNDS YEAR ENDED DECEMBER 31, 2022

	Capital Public Art	Public TT			
REVENUES Investment income and rents	\$191_	\$49_	\$240_		
NET CHANGE IN FUND BALANCE	191	49	240		
FUND BALANCES AT BEGINNING OF YEAR	147,869_	3,226	151,095		
FUND BALANCES AT END OF YEAR	\$ 148,060	\$ 3,275	\$ 151,335		

COMBINING STATEMENT OF FIDUCIARY NET POSITION FIDUCIARY FUNDS DECEMBER 31, 2022

	<u> </u>	Police Non-Uniformed Pension Fund Pension Fund				Total Fiduciary Funds
ASSETS						
Cash and cash equivalents Investments	\$	498,278	\$	264,379	\$	762,657
Government securities		999,130		267,885		1,267,015
Corporate bonds		529,940		139,616		669,556
Equity mutual funds		1,436,137		384,147		1,820,284
Common stocks		12,350,994		3,295,414		15,646,408
Prepaid expenses	_	63,804		19,039	_	82,843
TOTAL ASSETS	\$ <u></u>	15,878,283	\$_	4,370,480	\$_	20,248,763
NET POSITION						
Restricted for pensions	\$_	15,878,283	\$_	4,370,480	\$_	20,248,763

COMBINING STATEMENT OF CHANGES IN FIDUCIARY NET POSITION FIDUCIARY FUNDS
YEAR ENDED DECEMBER 31, 2022

	<u>_l</u>	Police Pension Fund		on-Uniformed Pension Fund	_	Total Fiduciary Funds
ADDITIONS						
Contributions	\$	808,615	\$	224,708	\$	1,033,323
Investment loss		(2,887,055)		(799,771)		(3,686,826)
Payment from other government	_	5,100		-		5,100
TOTAL ADDITIONS		(2,073,340)		(575,063)		(2,648,403)
DEDUCTIONS Benefit payments to						
retired plan participants		762,078		232,130		994,208
Administrative		6,642		6,318		12,960
TOTAL DEDUCTIONS		768,720		238,448		1,007,168
CHANGE IN NET POSITION	_	(2,842,060)		(813,511)		(3,655,571)
NET POSITION AT BEGINNING OF YEAR	_	18,720,343	_	5,183,991	_	23,904,334
NET POSITION AT END OF YEAR	\$_	15,878,283	\$_	4,370,480	\$_	20,248,763





Independent Auditors' Report on Internal Control Over Financial Reporting and on Compliance and Other Matters Based on an Audit of Financial Statements Performed in Accordance With Government Auditing Standards

To the Board of Supervisors Towamencin Township Lansdale, Pennsylvania

We have audited, in accordance with auditing standards generally accepted in the United States of America and the standards applicable to financial audits contained in *Government Auditing Standards* issued by the Comptroller General of the United States, the financial statements of the governmental activities, the business-type activities, aggregate discretely presented component unit, each major fund and the aggregate remaining fund information of Towamencin Township for the year ended December 31, 2022, and the related notes to the financial statements, which collectively comprise Towamencin Township's basic financial statements, and have issued our report thereon dated September 8, 2023. The financial statement of the Towamencin Township Authority, Towamencin Township Infrastructure Authority and the Towamencin Municipal Authority were not audited in accordance with *Government Auditing Standards*.

Report on Internal Control Over Financial Reporting

In planning and performing our audit of the financial statements, we considered Towamencin Township's internal control over financial reporting (internal control) to determine the audit procedures that are appropriate in the circumstances for the purpose of expressing our opinions on the financial statements, but not for the purpose of expressing an opinion on the effectiveness of Towamencin Township's internal control. Accordingly, we do not express an opinion on the effectiveness of Towamencin Township's internal control.

A deficiency in internal control exists when the design or operation of a control does not allow management or employees, in the normal course of performing their assigned functions, to prevent, or detect and correct misstatements on a timely basis. A material weakness is a deficiency, or a combination of deficiencies, in internal control, such that there is a reasonable possibility that a material misstatement of the entity's financial statements will not be prevented, or detected and corrected on a timely basis. A significant deficiency is a deficiency, or a combination of deficiencies, in internal control that is less severe than a material weakness, yet important enough to merit attention by those charged with governance.

Our consideration of internal control over financial reporting was for the limited purpose described in the first paragraph of this section and was not designed to identify all deficiencies in internal control over financial reporting that might be material weaknesses or significant deficiencies. Given these limitations, during our audit we did not identify any deficiencies in internal control over financial reporting that we consider to be material weaknesses. However, material weaknesses may exist that have not been identified.

To the Board of Supervisors Towamencin Township Lansdale, Pennsylvania

Report on Compliance and Other Matters

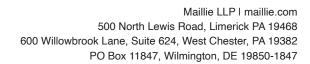
As part of obtaining reasonable assurance about whether Towamencin Township's financial statements are free from material misstatement, we performed tests of its compliance with certain provisions of laws, regulations, contracts and grant agreements, noncompliance with which could have a direct and material effect on the determination of financial statement amounts. However, providing an opinion on compliance with those provisions was not an objective of our audit, and, accordingly, we do not express such an opinion. The results of our tests disclosed no instances of noncompliance or other matters that are required to be reported under *Government Auditing Standards*.

Purpose of this Report

The purpose of this report is solely to describe the scope of our testing of internal control and compliance and the results of that testing, and not to provide an opinion on the effectiveness of the entity's internal control or on compliance. This report is an integral part of an audit performed in accordance with *Government Auditing Standards* in considering the entity's internal control and compliance. Accordingly, this communication is not suitable for any other purpose.

Limerick, Pennsylvania September 8, 2023

Maillie LLP





Independent Auditors' Report on Compliance for Each Major Federal Program and Report on Internal Control Over Compliance in Accordance With the Uniform Guidance

To the Board of Supervisors Towamencin Township Lansdale, Pennsylvania

Report on Compliance for Each Major Federal Program

Opinion on Each Major Federal Program

We have audited Towamencin Township's compliance with the types of compliance requirements identified as subject to audit in the OMB *Compliance Supplement* that could have a direct and material effect on each of Towamencin Township's major federal programs for the year ended December 31, 2022. Towamencin Township's major federal programs are identified in the summary of auditors' results section of the accompanying schedule of findings and questioned costs.

In our opinion, Towamencin Township complied, in all material respects, with the compliance requirements referred to above that could have a direct and material effect on each of its major federal programs for the year ended December 31, 2022.

Basis for Opinion on Each Major Federal Program

We conducted our audit of compliance in accordance with auditing standards generally accepted in the United States of America (GAAS); the standards applicable to financial audits contained in *Government Auditing Standards* issued by the Comptroller General of the United States (*Government Auditing Standards*); and the audit requirements of Title 2 U.S. *Code of Federal Regulations* Part 200, *Uniform Administrative Requirements, Cost Principles, and Audit Requirements for Federal Awards* (Uniform Guidance). Our responsibilities under those standards and the Uniform Guidance are further described in the Auditors' Responsibilities for the Audit of Compliance section of our report.

We are required to be independent of Towamencin Township and to meet our other ethical responsibilities, in accordance with relevant ethical requirements relating to our audit. We believe that the audit evidence we have obtained is sufficient and appropriate to provide a basis for our opinion on compliance for each major federal program. Our audit does not provide a legal determination of Towamencin Township's compliance with the compliance requirements referred to above.

To the Board of Supervisors Towamencin Township Lansdale, Pennsylvania

Responsibilities of Management for Compliance

Management is responsible for compliance with the requirements referred to above and for the design, implementation, and maintenance of effective internal control over compliance with the requirements of laws, statutes, regulations, rules and provisions of contracts or grant agreements applicable to Towamencin Township's federal programs.

Auditors' Responsibilities for the Audit of Compliance

Our objectives are to obtain reasonable assurance about whether material noncompliance with the compliance requirements referred to above occurred, whether due to fraud or error, and express an opinion on Towamencin Township's compliance based on our audit. Reasonable assurance is a high level of assurance but is not absolute assurance and therefore is not a guarantee that an audit conducted in accordance with GAAS, *Government Auditing Standards*, and the Uniform Guidance will always detect material noncompliance when it exists. The risk of not detecting material noncompliance resulting from fraud is higher than for that resulting from error, as fraud may involve collusion, forgery, intentional omissions, misrepresentations, or the override of internal control. Noncompliance with the compliance requirements referred to above is considered material, if there is a substantial likelihood that, individually or in the aggregate, it would influence the judgment made by a reasonable user of the report on compliance about Towamencin Township's compliance with the requirements of each major federal program as a whole.

In performing an audit in accordance with GAAS, *Government Auditing Standards*, and the Uniform Guidance, we:

- Exercise professional judgment and maintain professional skepticism throughout the audit.
- Identify and assess the risks of material noncompliance, whether due to fraud or error, and design and perform audit procedures responsive to those risks. Such procedures include examining, on a test basis, evidence regarding Towamencin Township's compliance with the compliance requirements referred to above and performing such other procedures as we considered necessary in the circumstances.
- Obtain an understanding of Towamencin Township's internal control over compliance relevant to the audit in order to design audit procedures that are appropriate in the circumstances and to test and report on internal control over compliance in accordance with the Uniform Guidance, but not for the purpose of expressing an opinion on the effectiveness of Towamencin Township's internal control over compliance. Accordingly, no such opinion is expressed.

We are required to communicate with those charged with governance regarding, among other matters, the planned scope and timing of the audit and any significant deficiencies and material weaknesses in internal control over compliance that we identified during the audit.

To the Board of Supervisors Towamencin Township Lansdale, Pennsylvania

Report on Internal Control Over Compliance

A deficiency in internal control over compliance exists when the design or operation of a control over compliance does not allow management or employees, in the normal course of performing their assigned functions, to prevent, or detect and correct, noncompliance with a type of compliance requirement of a federal program on a timely basis. A material weakness in internal control over compliance is a deficiency, or a combination of deficiencies, in internal control over compliance, such that there is a reasonable possibility that material noncompliance with a type of compliance requirement of a federal program will not be prevented, or detected and corrected, on a timely basis. A significant deficiency in internal control over compliance is a deficiency, or a combination of deficiencies, in internal control over compliance with a type of compliance requirement of a federal program that is less severe than a material weakness in internal control over compliance, yet important enough to merit attention by those charged with governance.

Our consideration of internal control over compliance was for the limited purpose described in the Auditors' Responsibilities for the Audit of Compliance section above and was not designed to identify all deficiencies in internal control over compliance that might be material weaknesses or significant deficiencies in internal control over compliance. Given these limitations, during our audit we did not identify any deficiencies in internal control over compliance that we consider to be material weaknesses, as defined above. However, material weaknesses or significant deficiencies in internal control over compliance may exist that were not identified.

Our audit was not designed for the purpose of expressing an opinion on the effectiveness of internal control over compliance. Accordingly, no such opinion is expressed.

The purpose of this report on internal control over compliance is solely to describe the scope of our testing of internal control over compliance and the results of that testing based on the requirements of the Uniform Guidance. Accordingly, this report is not suitable for any other purpose.

Limerick, Pennsylvania September 8, 2023

Maillie LLP

SUPPLEMENTARY INFORMATION - MAJOR FEDERAL AWARD PROGRAMS AUDIT

SCHEDULE OF EXPENDITURES OF FEDERAL AWARDS YEAR ENDED DECEMBER 31, 2022

Federal Grantor/Project Title	Federal ALN	Pass-Through Entity Identifying Number	E	Federal Expenditures	-	Amounts Passed Through to Subrecipients
U.S. DEPARTMENT OF TRANSPORTATION Passed through PA Department of Transportation Highway Planning and Construction Cluster TOTAL U.S. DEPARTMENT OF TRANSPORTATION	20.205	R20060006	\$	694,430 694,430	\$	<u>-</u>
U.S. DEPARTMENT OF TREASURY Coronavirus State and Local Fiscal Recovery Funds TOTAL U.S. DEPARTMENT OF TREASURY	21.027	N/A	_	71,026 71,026	-	<u>-</u>
TOTAL EXPENDITURES OF FEDERAL AWARDS			\$	765,456	\$	

NOTES TO THE SCHEDULE OF EXPENDITURES OF FEDERAL AWARDS DECEMBER 31, 2022

NOTE A - REPORTING ENTITY

Towamencin Township is the reporting entity for financial reporting purposes as defined in Note A of Towamencin Township's financial statements.

NOTE B - BASIS OF PRESENTATION

The accompanying schedule of expenditures of federal awards ("Schedule") includes the federal award activity of Towamencin Township under programs of the federal government for the year ended December 31, 2022. The information in this Schedule is presented in accordance with the requirements of Title 2 U.S. Code of Federal Regulations Part 200, Uniform Administrative Requirements, Cost Principles, and Audit Requirements for Federal Awards (Uniform Guidance). Because the Schedule presents only a selected portion of the operation of Towamencin Township, it is not intended to and does not present the financial position, change in net position, or cash flows of Towamencin Township.

NOTE C - BASIS OF ACCOUNTING

The accompanying schedule of expenditures of federal awards is a summary of the activity of the Township's federal award program presented using the modified accrual basis of accounting as described in the financial statements.

The Township has not elected to use the 10% de minimis indirect cost rate as discussed in 2 CFR 200.414(f).

SCHEDULE OF FINDINGS AND QUESTIONED COSTS DECEMBER 31, 2022

A. SUMMARY OF AUDITORS' RESULTS

- 1. The auditors' report expresses an unmodified opinion on the financial statements of Township.
- 2. No significant deficiencies or material weaknesses relating to the audit of the financial statements are reported in the Independent Auditors' Report on Internal Control Over Financial Reporting and on Compliance and Other Matters Based on an Audit of Financial Statements Performed in Accordance With Government Auditing Standards.
- 3. No instances of noncompliance material to the financial statements of Towamencin Township were disclosed during the audit.
- 4. No significant deficiencies or material weaknesses relating to the audit of the major federal award programs are reported in the Independent Auditors' Report on Compliance for Each Major Federal Program; and Report on Internal Control Over Compliance in Accordance with the Uniform Guidance.
- 5. The auditors' report on compliance for the major award programs for Towamencin Township expresses an unmodified opinion.
- 6. There were no audit findings that are required to be reported in accordance with the Uniform Grant Guidance.

_	_ :					
/	The programs	tootod o	2 maiar a	raarama	ID ALLIA	<u> </u>
/	THE DIODIAMS	TESTED A	S IIIAIOI O	locialis.	11 16 311 16 1	-

Program	ALN
Highway Planning and Construction Cluster	20.205

- 8. The threshold used for distinguishing Types A and B programs was \$750,000.
- 9. Towamencin Township was determined not to be a low-risk auditee.

B. FINDINGS - FINANCIAL STATEMENT AUDIT

None

C. FINDINGS AND QUESTIONED COSTS - MAJOR FEDERAL AWARD PROGRAMS AUDIT

None